

EXACT8, 10XM8, 4POLE, MOULDED CABLE

10.0m PUR 20x0,34+2x0,75

10-way, 4-pole for NPN signals 24 V DC Further cable lengths on request.


Plastic housings with good resistance against chemicals and oils.

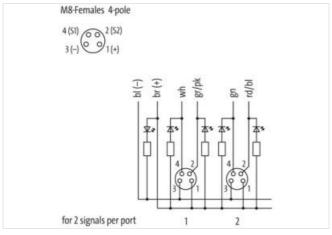
The resistance to aggressive media should be individually tested for your application. Further details on request.

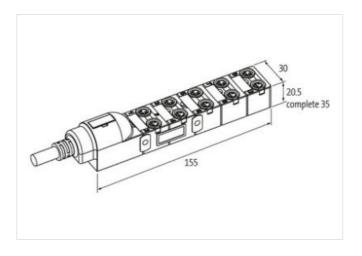
Link to Product

Illustration









Product may differ from Image









Commercial data		
ECLASS-6.0	27279219	
ECLASS-6.1	27279219	
ECLASS-7.0	27279219	
ECLASS-8.0	27279219	



stay connected

ECLASS-9.0	27440108
ECLASS-10.1	27440108
ECLASS-11.1	27440108
ECLASS-12.0	27440108
ETIM-5.0	EC002585
customs tariff number	85444290
GTIN	4048879056632
Packaging unit	1
Electrical data Supply	
Operating voltage DC	24 V
Current operating per contact max.	2 A
Total current max.	8 A
Industrial communication	
Number of signals per port	2
Installation Connection	
Mounting set	M8 x 1
Device protection Electrical	
Degree of protection (EN IEC 60529)	IP65, IP67
Device protection Media	
Flame resistance	flame retardant
Mechanical data Material data	
Material housing	Plastic
Mechanical data Mounting data	
Mounting method	Schraubgewinde
Environmental characteristics Climatic	
Operating temperature min.	-20 °C
Operating temperature max.	80 °C
Additional condition temperature range	depending on cable quality
Installation Cable	
Cable identification	411
Jacket Color	gray
Type of Certificate	cURus
Amount stranding	1
Stranding	8 wires around Core filler twisted
Amount stranging (type 2)	1
Amount stranding (type 2) Stranding (type 2)	
Stranding (type 2)	1 14 wires around Stranding combination twisted Fleece
	14 wires around Stranding combination twisted
Stranding (type 2) Banding	14 wires around Stranding combination twisted Fleece
Stranding (type 2) Banding Filler	14 wires around Stranding combination twisted Fleece yes violet, brown-pink, brown-gray, brown-blue, white-pink, black, blue-white, gray-white, (brown, blue, brown-
Stranding (type 2) Banding Filler wire arrangement	14 wires around Stranding combination twisted Fleece yes violet, brown-pink, brown-gray, brown-blue, white-pink, black, blue-white, gray-white, (brown, blue, brown-yellow, green, red-blue, gray, brown-green, red, yellow-white, yellow, green-white, white, gray-pink, pink)
Stranding (type 2) Banding Filler wire arrangement Cable weigth	14 wires around Stranding combination twisted Fleece yes violet, brown-pink, brown-gray, brown-blue, white-pink, black, blue-white, gray-white, (brown, blue, brown-yellow, green, red-blue, gray, brown-green, red, yellow-white, yellow, green-white, white, gray-pink, pink) 171,6 g/m
Stranding (type 2) Banding Filler wire arrangement Cable weigth Material jacket	14 wires around Stranding combination twisted Fleece yes violet, brown-pink, brown-gray, brown-blue, white-pink, black, blue-white, gray-white, (brown, blue, brown-yellow, green, red-blue, gray, brown-green, red, yellow-white, yellow, green-white, white, gray-pink, pink) 171,6 g/m PUR
Stranding (type 2) Banding Filler wire arrangement Cable weigth Material jacket Shore hardness jacket	14 wires around Stranding combination twisted Fleece yes violet, brown-pink, brown-gray, brown-blue, white-pink, black, blue-white, gray-white, (brown, blue, brown-yellow, green, red-blue, gray, brown-green, red, yellow-white, yellow, green-white, white, gray-pink, pink) 171,6 g/m PUR 89 ± 5 Shore A
Stranding (type 2) Banding Filler wire arrangement Cable weigth Material jacket Shore hardness jacket Freedom from ingredients (jacket)	Fleece yes violet, brown-pink, brown-gray, brown-blue, white-pink, black, blue-white, gray-white, (brown, blue, brown-yellow, green, red-blue, gray, brown-green, red, yellow-white, yellow, green-white, white, gray-pink, pink) 171,6 g/m PUR 89 ± 5 Shore A lead-free, cadmium-free, CFC-free, halogen-free, silicone-free, LABS-free
Stranding (type 2) Banding Filler wire arrangement Cable weigth Material jacket Shore hardness jacket Freedom from ingredients (jacket) Outer-diameter (jacket)	14 wires around Stranding combination twisted Fleece yes violet, brown-pink, brown-gray, brown-blue, white-pink, black, blue-white, gray-white, (brown, blue, brown-yellow, green, red-blue, gray, brown-green, red, yellow-white, yellow, green-white, white, gray-pink, pink) 171,6 g/m PUR 89 ± 5 Shore A lead-free, cadmium-free, CFC-free, halogen-free, silicone-free, LABS-free 11,3 mm
Stranding (type 2) Banding Filler wire arrangement Cable weigth Material jacket Shore hardness jacket Freedom from ingredients (jacket) Outer-diameter (jacket) Tolerance outer diameter (sheath)	14 wires around Stranding combination twisted Fleece yes violet, brown-pink, brown-gray, brown-blue, white-pink, black, blue-white, gray-white, (brown, blue, brown-yellow, green, red-blue, gray, brown-green, red, yellow-white, yellow, green-white, white, gray-pink, pink) 171,6 g/m PUR 89 ± 5 Shore A lead-free, cadmium-free, CFC-free, halogen-free, silicone-free, LABS-free 11,3 mm ± 5 %
Stranding (type 2) Banding Filler wire arrangement Cable weigth Material jacket Shore hardness jacket Freedom from ingredients (jacket) Outer-diameter (jacket) Tolerance outer diameter (sheath) Material wire insulation	14 wires around Stranding combination twisted Fleece yes violet, brown-pink, brown-gray, brown-blue, white-pink, black, blue-white, gray-white, (brown, blue, brown-yellow, green, red-blue, gray, brown-green, red, yellow-white, yellow, green-white, white, gray-pink, pink) 171,6 g/m PUR 89 ± 5 Shore A lead-free, cadmium-free, CFC-free, halogen-free, silicone-free, LABS-free 11,3 mm ± 5 % TPE-E
Stranding (type 2) Banding Filler wire arrangement Cable weigth Material jacket Shore hardness jacket Freedom from ingredients (jacket) Outer-diameter (jacket) Tolerance outer diameter (sheath) Material wire insulation Amount wires	Fleece yes violet, brown-pink, brown-gray, brown-blue, white-pink, black, blue-white, gray-white, (brown, blue, brown-yellow, green, red-blue, gray, brown-green, red, yellow-white, yellow, green-white, white, gray-pink, pink) 171,6 g/m PUR 89 ± 5 Shore A lead-free, cadmium-free, CFC-free, halogen-free, silicone-free, LABS-free 11,3 mm ± 5 % TPE-E



stay connected

Ingredient freeness wire insulation	lead-free, cadmium-free, CFC-free, halogen-free
Traversing distance (C-track)	5 m @ 25 °C horizontal
Amount strands (wire)	19
Diameter of single wires	0,15 mm
Conductor crosssection (wire)	0,34 mm ²
Material conductor wire	Stranded copper wire, bare
Conductor type (wire)	Strand class 5
Material wire insulation (Data)	TPE-E
Outer diameter wire insulation (Data)	1.8 mm
Tolerance outer diameter wire insulation (data)	•
Shore hardness wire insulation (Data)	±5 % 55 ± 5 Shore D
Ingredient freeness wire insulation (Data)	lead-free, cadmium-free, CFC-free, halogen-free
Amount wires (Data)	2
Amount strands wire (Data)	24
Diameter of single wires (Data)	0,2 mm
Conductor crosssection wire (Data)	0,75 mm ²
Material conductor wire (Data)	Stranded copper wire, bare
Wire conductor type (Data)	Strand class 5
Max. rated voltage (conductor - conductor)	300 V
Max. rated voltage (conductor - ground)	300 V
Current load capacity (standard)	to DIN VDE 0298-4
Current load capacity min. wire	4 A
Current load capacity min. Wire (Data)	12 A
Electrical resistance line constant wire	57 Ω/km @ 20 °C
Electrical resistance coating wire (Data)	26 Ω/km @ 20 °C
AC withstand voltage (wire - wire)	2 kV @ 60 s
Power frequency withstand voltage (wire - jacket)	2 kV @ 60 s
Min. operating temperature (static)	-40 °C
Max. operating temperature (fixed)	80 °C
Operating temperature min. (dynamic)	-5 °C
Operating temperature max. (dynamic)	80 °C
Flame resistance	IEC 60332-2-2 UL 1581 § 1100 FT2 UL 1581 § 1090
chemical resistance	Good, application-related testing
Gasoline resistance	Good, application-related testing
Oil resistance	DIN EN 60811-404 Good, application-related testing
Oil resistance Bending radius (installation)	DIN EN 60811-404 Good, application-related testing x Outer diameter
Bending radius (installation)	x Outer diameter
Bending radius (installation) Bending radius (fixed)	x Outer diameter 7,5 x Outer diameter
Bending radius (installation) Bending radius (fixed) Bending radius (dynamic)	x Outer diameter 7,5 x Outer diameter 10 x Outer diameter
Bending radius (installation) Bending radius (fixed) Bending radius (dynamic) Travel speed (C-track)	x Outer diameter 7,5 x Outer diameter 10 x Outer diameter
Bending radius (installation) Bending radius (fixed) Bending radius (dynamic) Travel speed (C-track) Connection type 2	x Outer diameter 7,5 x Outer diameter 10 x Outer diameter 5 Mio. @ 25 °C
Bending radius (installation) Bending radius (fixed) Bending radius (dynamic) Travel speed (C-track) Connection type 2 Family construction form	x Outer diameter 7,5 x Outer diameter 10 x Outer diameter 5 Mio. @ 25 °C free cable end
Bending radius (installation) Bending radius (fixed) Bending radius (dynamic) Travel speed (C-track) Connection type 2 Family construction form No. of poles	x Outer diameter 7,5 x Outer diameter 10 x Outer diameter 5 Mio. @ 25 °C free cable end 20
Bending radius (installation) Bending radius (fixed) Bending radius (dynamic) Travel speed (C-track) Connection type 2 Family construction form No. of poles Family construction form Gender	x Outer diameter 7,5 x Outer diameter 10 x Outer diameter 5 Mio. @ 25 °C free cable end 20 M8
Bending radius (installation) Bending radius (fixed) Bending radius (dynamic) Travel speed (C-track) Connection type 2 Family construction form No. of poles Family construction form	x Outer diameter 7,5 x Outer diameter 10 x Outer diameter 5 Mio. @ 25 °C free cable end 20 M8 female
Bending radius (installation) Bending radius (fixed) Bending radius (dynamic) Travel speed (C-track) Connection type 2 Family construction form No. of poles Family construction form Gender Color contact carrier Coding	x Outer diameter 7,5 x Outer diameter 10 x Outer diameter 5 Mio. @ 25 °C free cable end 20 M8 female black
Bending radius (installation) Bending radius (fixed) Bending radius (dynamic) Travel speed (C-track) Connection type 2 Family construction form No. of poles Family construction form Gender Color contact carrier Coding No. of poles	x Outer diameter 7,5 x Outer diameter 10 x Outer diameter 5 Mio. @ 25 °C free cable end 20 M8 female black A
Bending radius (installation) Bending radius (fixed) Bending radius (dynamic) Travel speed (C-track) Connection type 2 Family construction form No. of poles Family construction form Gender Color contact carrier Coding No. of poles PIN 1	x Outer diameter 7,5 x Outer diameter 10 x Outer diameter 5 Mio. @ 25 °C free cable end 20 M8 female black A 4
Bending radius (installation) Bending radius (fixed) Bending radius (dynamic) Travel speed (C-track) Connection type 2 Family construction form No. of poles Family construction form Gender Color contact carrier Coding No. of poles PIN 1 PIN 2	x Outer diameter 7,5 x Outer diameter 10 x Outer diameter 5 Mio. @ 25 °C free cable end 20 M8 female black A
Bending radius (installation) Bending radius (fixed) Bending radius (dynamic) Travel speed (C-track) Connection type 2 Family construction form No. of poles Family construction form Gender Color contact carrier Coding No. of poles PIN 1	x Outer diameter 7,5 x Outer diameter 10 x Outer diameter 5 Mio. @ 25 °C free cable end 20 M8 female black A 4 + S 2