

M12 male 0° / M12 female 0° AIDA

PUR 4x0.34 bk UL/CSA+robot+drag chain 10m

Customized printing and packaging Male straight – female straight M12 – M12, 4-pole with cable sleeves Zinc die casting, save-cover coated

Plastic housings with good resistance against chemicals and oils.

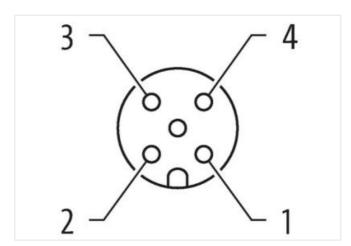
The resistance to aggressive media should be individually tested for your application. Further details on request.

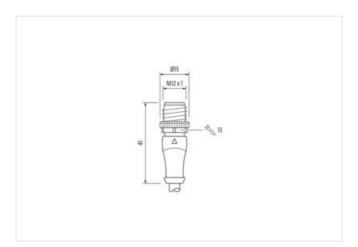
Further cable lengths on request.

Link to Product

Illustration



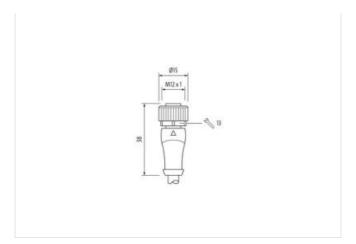


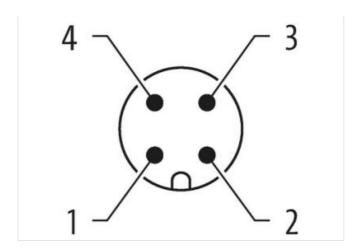






stay connected





Product may differ from Image











Cable length	10 m
Side 1	
Mounting method	inserted, screwed
Coating contact	gold plated
Family construction form	M12
Material contact	Copper alloy
No. of poles	4
Side 2	
Mounting method	inserted, screwed
Coating contact	gold plated
Family construction form	M12
Material contact	Copper alloy
No. of poles	4
Commercial data	
ECLASS-6.0	27279218
ECLASS-7.0	27279218
ECLASS-8.0	27279218
ECLASS-9.0	27060311
ECLASS-10.1	27060311
ECLASS-11.1	27060311
ECLASS-12.0	27060311
ETIM-5.0	EC001855
customs tariff number	85444290
GTIN	4048879835497
Packaging unit	10
Electrical data Supply	
Operating voltage AC max.	250 V
Operating voltage DC max.	250 V
Device protection Electrical	
Pollution Degree	3
Rated surge voltage	2,5 kV
Material group (IEC 60664-1)	I



stay connected

Operating temperature min.	-25 °C
Operating temperature max.	85 °C
Additional condition temperature range	depending on cable quality
, ,	depending on cable quality
Important installation notes	
lote on strain relief	Protect the connectors by suitable measures from mechanical loads, e.g. by the usage of cable ties.
lote on bending radius	Attention: Observe the permissible bending radii when laying cables, as the IP protection class can be endangered by excessive bending forces.
Installation Cable	
Cable identification	654
Cable Type	5
lacket Color	black
Type of Certificate	cURus
Amount stranding	1
Stranding	4 wires twisted
vire arrangement	brown, black, blue, white
Cable weigth	36,3 g/m
Material jacket	PUR
Shore hardness jacket	58 ± 3 Shore D
Freedom from ingredients (jacket)	lead-free, cadmium-free, CFC-free, halogen-free, silicone-free
Outer-diameter (jacket)	4,7 mm
Tolerance outer diameter (sheath)	± 5 %
Material wire insulation	PP
amount wires	4
Outer diameter insulation	1,25 mm
Outer diameter tolerance core insulation	± 5 %
Shore hardness wire insulation	74 ± 3 Shore D
ngredient freeness wire insulation	lead-free, cadmium-free, CFC-free, halogen-free, silicone-free
amount strands (wire)	42
Diameter of single wires	0,1 mm
Conductor crosssection (wire)	0.34 mm ²
Material conductor wire	·
	Stranded copper wire, bare
Conductor type (wire) Traversing distance (C-track)	strand class 6
	5 m @ 25 °C horizontal
Nominal voltage AC max.	300 V
Current load capacity (standard)	to DIN VDE 0298-4
Current load capacity min. wire	4,8 A
Electrical resistance line constant wire	60 Ω/km @ 20 °C 2.5 kV @ 60 s
AC withstand voltage (wire - wire)	2,3 KV @ 00 S
Power frequency withstand voltage (wire - acket)	2,5 kV @ 60 s
Min. operating temperature (static)	-40 °C
Max. operating temperature (fixed)	80 °C / 90 °C @ 10000 h Operation
Operating temperature min. (dynamic)	-25 °C
perating temperature max. (dynamic)	80 °C / 90 °C @ 10000 h Operation
IV resistance	DIN EN ISO 4892-2 A
lame resistance	UL 1581 § 1100 FT2 IEC 60332-2-2 UL 1581 § 1090
hemical resistance	Good, application-related testing
Gasoline resistance	Good, application-related testing
Dil resistance	Good, application-related testing DIN EN 60811-404
Bending radius (fixed)	5 x Outer diameter
Bending radius (dynamic)	10 x Outer diameter
ravel speed (C-track)	10 Mio. @ 25 °C
raver speed (G-track)	10 11101 @ 20 0

Product-PDF for Article 7357-40021-6541000



Torsion stress ± 360 °/m

Torsion speed 35 cycles/min