

## M8 male 0° / M12 female 0° A-cod. LED

PUR 3x0.25 gy UL/CSA 0.6m

## ⚠ NOTICE ⚠ PRODUCT IS DISCONTINUED. PLEASE HAVE A LOOK AT THE ALTERNATIVE PRODUCTS.

Male straight – female straight M8 – M12, 3-pole 2× LED (PNP), (NPN) on request

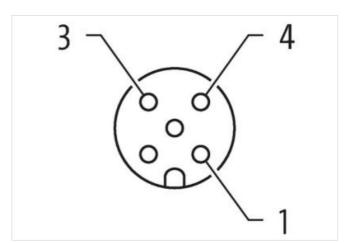
Further cable lengths on request. Plastic housings with good resistance against chemicals and oils.

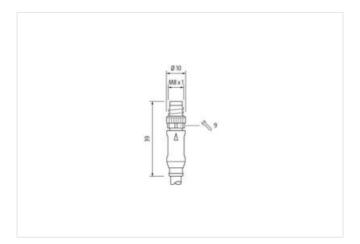
The resistance to aggressive media should be individually tested for your application. Further details on request.

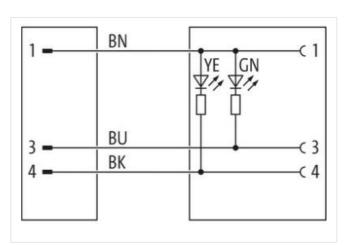
## **Link to Product**

## Illustration



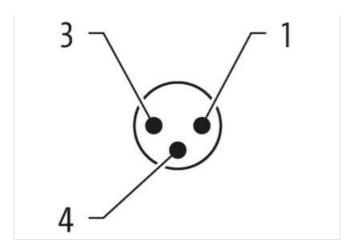


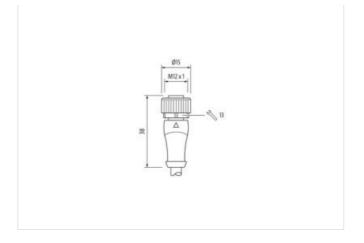






stay connected





Product may differ from Image











Cable length	0,6 m
Side 1	
Tightening torque	0,4 Nm
Family construction form	M8
Thread	M8 x 1
suitable for corrugated tube (internal Ø)	6,5 mm
No. of poles	3
Width across flats	SW9
Side 2	
Tightening torque	0,6 Nm
Family construction form	M12
Thread	M12 x 1
suitable for corrugated tube (internal $\emptyset$ )	10 mm
No. of poles	3
Width across flats	SW13
Commercial data	
ECLASS-6.0	27279218
ECLASS-6.1	27279218
ECLASS-7.0	27279218
ECLASS-8.0	27279218
ECLASS-9.0	27060311
ECLASS-10.1	27060311
ECLASS-11.1	27060311
ECLASS-12.0	27060311
ETIM-5.0	EC001855
customs tariff number	85444290
GTIN	4048879123754
Packaging unit	1
Electrical data   Supply	
Operating voltage DC	24 V
Operating voltage DC min.	18 V
Operating voltage DC max.	30 V

The information in this Product-PDF has been compiled with the utmost care. Liability for the correctness completeness and topicality of the information is restricted to gross negligence. Version: 2024-04-24



stay connected

Operating voltage DC max. (UL-listed)	30 V
Current operating per contact max.	4 A
Diagnostics	
Status indication LED	green, yellow
Device protection   Electrical	g.com, your
•	
Degree of protection (EN IEC 60529)	IP65, IP67, IP68, IP66K
Additional condition protection degree	inserted, screwed
Pollution Degree	3
Rated surge voltage	0,8 kV
Material group (IEC 60664-1)	I
Mechanical data   Material data	
Coating locking nut	nickel plated
Locking screw coating	nickel plated
Material housing	PUR
Locking nut material	Zinc die-casting
Locking material screw	Brass
Mechanical data   Mounting data	
Mounting method	inserted, screwed, Shaking protection
Environmental characteristics   Climatic	
Operating temperature min.	-25 °C
Operating temperature max.	85 °C
Additional condition temperature range	depending on cable quality
Conformity	
Product standard	DIN EN 61076-2-101 (M12), DIN EN 61076-2-114 (M8)
Installation   Cable	
motunation   Gubio	
Cable identification	220
Cable Identification	220
Cable Type	2
Cable Type Jacket Color	2 gray
Cable Type Jacket Color Type of Certificate	2 gray cURus
Cable Type Jacket Color Type of Certificate Amount stranding	gray cURus 1
Cable Type Jacket Color Type of Certificate Amount stranding Stranding	gray cURus 1 3 wires twisted
Cable Type Jacket Color Type of Certificate Amount stranding Stranding wire arrangement	gray cURus 1 3 wires twisted brown, black, blue
Cable Type Jacket Color Type of Certificate Amount stranding Stranding wire arrangement No. of bending cycles (C-track)	gray cURus  1 3 wires twisted brown, black, blue 2 Mio. @ 25 °C
Cable Type Jacket Color Type of Certificate Amount stranding Stranding wire arrangement No. of bending cycles (C-track) Cable weigth	gray cURus  1 3 wires twisted brown, black, blue 2 Mio. @ 25 °C 26,62 g/m
Cable Type Jacket Color Type of Certificate Amount stranding Stranding wire arrangement No. of bending cycles (C-track) Cable weigth Material jacket	gray cURus  1 3 wires twisted brown, black, blue 2 Mio. @ 25 °C 26,62 g/m PUR
Cable Type Jacket Color Type of Certificate Amount stranding Stranding wire arrangement No. of bending cycles (C-track) Cable weigth Material jacket Shore hardness jacket	2 gray cURus  1 3 wires twisted brown, black, blue 2 Mio. @ 25 °C 26,62 g/m PUR 85 ± 5 Shore A
Cable Type Jacket Color Type of Certificate Amount stranding Stranding wire arrangement No. of bending cycles (C-track) Cable weigth Material jacket Shore hardness jacket Freedom from ingredients (jacket)	gray cURus  1 3 wires twisted brown, black, blue 2 Mio. @ 25 °C 26,62 g/m PUR 85 ± 5 Shore A lead-free, cadmium-free, CFC-free, silicone-free
Cable Type Jacket Color Type of Certificate Amount stranding Stranding wire arrangement No. of bending cycles (C-track) Cable weigth Material jacket Shore hardness jacket Freedom from ingredients (jacket) Outer-diameter (jacket)	gray cURus  1 3 wires twisted brown, black, blue 2 Mio. @ 25 °C 26,62 g/m PUR 85 ± 5 Shore A lead-free, cadmium-free, CFC-free, silicone-free 4,3 mm
Cable Type Jacket Color Type of Certificate Amount stranding Stranding wire arrangement No. of bending cycles (C-track) Cable weigth Material jacket Shore hardness jacket Freedom from ingredients (jacket) Outer-diameter (jacket) Tolerance outer diameter (sheath)	gray cURus  1 3 wires twisted brown, black, blue 2 Mio. @ 25 °C 26,62 g/m PUR 85 ± 5 Shore A lead-free, cadmium-free, CFC-free, silicone-free 4,3 mm ± 5 %
Cable Type Jacket Color Type of Certificate Amount stranding Stranding wire arrangement No. of bending cycles (C-track) Cable weigth Material jacket Shore hardness jacket Freedom from ingredients (jacket) Outer-diameter (jacket) Tolerance outer diameter (sheath) Material wire insulation	gray cURus  1 3 wires twisted brown, black, blue 2 Mio. @ 25 °C  26,62 g/m PUR  85 ± 5 Shore A lead-free, cadmium-free, CFC-free, silicone-free 4,3 mm ± 5 % PVC
Cable Type Jacket Color Type of Certificate Amount stranding Stranding wire arrangement No. of bending cycles (C-track) Cable weigth Material jacket Shore hardness jacket Freedom from ingredients (jacket) Outer-diameter (jacket) Tolerance outer diameter (sheath) Material wire insulation Amount wires	gray cURus  1 3 wires twisted brown, black, blue 2 Mio. @ 25 °C 26,62 g/m PUR 85 ± 5 Shore A lead-free, cadmium-free, CFC-free, silicone-free 4,3 mm ± 5 % PVC 3
Cable Type Jacket Color Type of Certificate Amount stranding Stranding wire arrangement No. of bending cycles (C-track) Cable weigth Material jacket Shore hardness jacket Freedom from ingredients (jacket) Outer-diameter (jacket) Tolerance outer diameter (sheath) Material wire insulation Amount wires Outer diameter insulation	gray cURus  1 3 wires twisted brown, black, blue 2 Mio. @ 25 °C 26,62 g/m PUR 85 ± 5 Shore A lead-free, cadmium-free, CFC-free, silicone-free 4,3 mm ± 5 % PVC 3 1,25 mm
Cable Type Jacket Color Type of Certificate Amount stranding Stranding wire arrangement No. of bending cycles (C-track) Cable weigth Material jacket Shore hardness jacket Freedom from ingredients (jacket) Outer-diameter (jacket) Tolerance outer diameter (sheath) Material wire insulation Amount wires Outer diameter insulation Outer diameter tolerance core insulation	2 gray cURus  1 3 wires twisted brown, black, blue 2 Mio. @ 25 °C 26,62 g/m PUR 85 ± 5 Shore A lead-free, cadmium-free, CFC-free, silicone-free 4,3 mm ± 5 % PVC 3 1,25 mm ± 5 %
Cable Type Jacket Color Type of Certificate Amount stranding Stranding wire arrangement No. of bending cycles (C-track) Cable weigth Material jacket Shore hardness jacket Freedom from ingredients (jacket) Outer-diameter (jacket) Tolerance outer diameter (sheath) Material wire insulation Amount wires Outer diameter tolerance core insulation Shore hardness wire insulation	2 gray cURus 1 3 wires twisted brown, black, blue 2 Mio. @ 25 °C 26,62 g/m PUR 85 ± 5 Shore A lead-free, cadmium-free, CFC-free, silicone-free 4,3 mm ± 5 % PVC 3 1,25 mm ± 5 % 43 ± 5 Shore D
Cable Type Jacket Color Type of Certificate Amount stranding Stranding wire arrangement No. of bending cycles (C-track) Cable weigth Material jacket Shore hardness jacket Freedom from ingredients (jacket) Outer-diameter (jacket) Tolerance outer diameter (sheath) Material wire insulation Amount wires Outer diameter insulation Outer diameter tolerance core insulation Shore hardness wire insulation Material properties wire insulation	gray cURus  1 3 wires twisted brown, black, blue 2 Mio. @ 25 °C 26,62 g/m PUR 85 ± 5 Shore A lead-free, cadmium-free, CFC-free, silicone-free 4,3 mm ± 5 % PVC 3 1,25 mm ± 5 % 43 ± 5 Shore D good machinability
Cable Type Jacket Color Type of Certificate Amount stranding Stranding wire arrangement No. of bending cycles (C-track) Cable weigth Material jacket Shore hardness jacket Freedom from ingredients (jacket) Outer-diameter (jacket) Tolerance outer diameter (sheath) Material wire insulation Amount wires Outer diameter insulation Outer diameter tolerance core insulation Shore hardness wire insulation Material properties wire insulation Ingredient freeness wire insulation	gray cURus  1 3 wires twisted brown, black, blue 2 Mio. @ 25 °C 26,62 g/m PUR 85 ± 5 Shore A lead-free, cadmium-free, CFC-free, silicone-free 4,3 mm ± 5 % PVC 3 1,25 mm ± 5 % 43 ± 5 Shore D good machinability lead-free, cadmium-free, CFC-free, silicone-free
Cable Type Jacket Color Type of Certificate Amount stranding Stranding wire arrangement No. of bending cycles (C-track) Cable weigth Material jacket Shore hardness jacket Freedom from ingredients (jacket) Outer-diameter (jacket) Tolerance outer diameter (sheath) Material wire insulation Amount wires Outer diameter insulation Outer diameter tolerance core insulation Shore hardness wire insulation Material properties wire insulation Ingredient freeness wire insulation Amount strands (wire)	gray cURus  1 3 wires twisted brown, black, blue 2 Mio. @ 25 °C 26,62 g/m PUR 85 ± 5 Shore A lead-free, cadmium-free, CFC-free, silicone-free 4,3 mm ± 5 % PVC 3 1,25 mm ± 5 % 43 ± 5 Shore D good machinability lead-free, cadmium-free, CFC-free, silicone-free 32
Cable Type Jacket Color Type of Certificate Amount stranding Stranding wire arrangement No. of bending cycles (C-track) Cable weigth Material jacket Shore hardness jacket Freedom from ingredients (jacket) Outer-diameter (jacket) Tolerance outer diameter (sheath) Material wire insulation Amount wires Outer diameter tolerance core insulation Shore hardness wire insulation Material properties wire insulation Ingredient freeness wire insulation Amount strands (wire) Diameter of single wires	gray cURus  1 3 wires twisted brown, black, blue 2 Mio. @ 25 °C 26,62 g/m PUR 85 ± 5 Shore A lead-free, cadmium-free, CFC-free, silicone-free 4,3 mm ± 5 % PVC 3 1,25 mm ± 5 % 43 ± 5 Shore D good machinability lead-free, cadmium-free, CFC-free, silicone-free 32 0,1 mm
Cable Type Jacket Color Type of Certificate Amount stranding Stranding wire arrangement No. of bending cycles (C-track) Cable weigth Material jacket Shore hardness jacket Freedom from ingredients (jacket) Outer-diameter (jacket) Tolerance outer diameter (sheath) Material wire insulation Amount wires Outer diameter tolerance core insulation Shore hardness wire insulation Material properties wire insulation Ingredient freeness wire insulation Amount strands (wire) Diameter of single wires Conductor crosssection (wire)	gray cURus  1 3 wires twisted brown, black, blue 2 Mio. @ 25 °C 26,62 g/m PUR 85 ± 5 Shore A lead-free, cadmium-free, CFC-free, silicone-free 4,3 mm ± 5 % PVC 3 1,25 mm ± 5 % 43 ± 5 Shore D good machinability lead-free, cadmium-free, CFC-free, silicone-free 32 0,1 mm 0,25 mm²
Cable Type Jacket Color Type of Certificate Amount stranding Stranding wire arrangement No. of bending cycles (C-track) Cable weigth Material jacket Shore hardness jacket Freedom from ingredients (jacket) Outer-diameter (jacket) Tolerance outer diameter (sheath) Material wire insulation Amount wires Outer diameter tolerance core insulation Shore hardness wire insulation Material properties wire insulation Ingredient freeness wire insulation Amount strands (wire) Diameter of single wires	gray cURus  1 3 wires twisted brown, black, blue 2 Mio. @ 25 °C 26,62 g/m PUR 85 ± 5 Shore A lead-free, cadmium-free, CFC-free, silicone-free 4,3 mm ± 5 % PVC 3 1,25 mm ± 5 % 43 ± 5 Shore D good machinability lead-free, cadmium-free, CFC-free, silicone-free 32 0,1 mm



Traversing distance (C-track)	5 m @ 25 °C   horizontal
Current load capacity (standard)	to DIN VDE 0298-4
Current load capacity min. wire	4,5 A
Electrical resistance line constant wire	79 Ω/km @ 20 °C
Nominal voltage power AC max.	300 V
Power frequency withstand voltage power (wire - jacket)	2 kV @ 60 s
AC withstand voltage power (wire - wire)	2 kV @ 60 s
Min. operating temperature (static)	-30 °C
Max. operating temperature (fixed)	80 °C
Operating temperature min. (dynamic)	-5 °C
Operating temperature max. (dynamic)	80 °C
Flame resistance	UL 1581 § 1090   IEC 60332-2-2   UL 1581 § 1100 FT2
chemical resistance	Good, application-related testing
Gasoline resistance	Good, application-related testing
Oil resistance	DIN EN 60811-404   Good, application-related testing
Bending radius (fixed)	10 x Outer diameter
Bending radius (dynamic)	15 x Outer diameter