

## M8 male 0° / M8 female 0° A-cod. snap-in

PUR 3x0.25 gy UL/CSA 2m

## ⚠ NOTICE ⚠ PRODUCT IS DISCONTINUED. PLEASE HAVE A LOOK AT THE ALTERNATIVE PRODUCTS.

Male straight – female straight

M8 (Snap In) – M8 (Snap In), 3-pole

Further cable lengths on request.

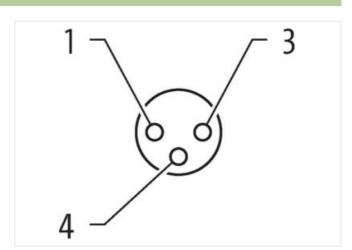
Plastic housings with good resistance against chemicals and oils.

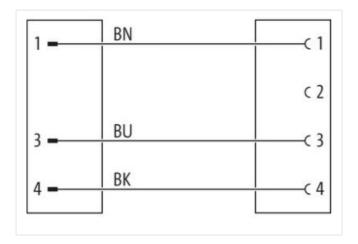
The resistance to aggressive media should be individually tested for your application. Further details on request.

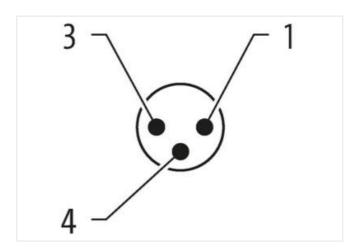
## **Link to Product**

## Illustration



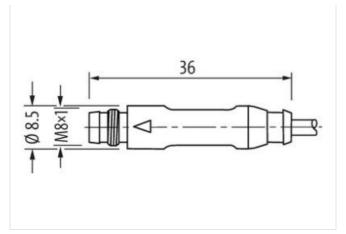


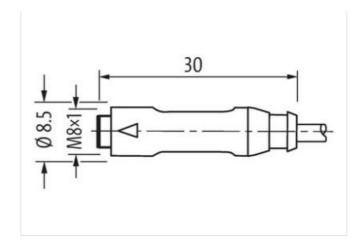






stay connected





Product may differ from Image











Cable length	2 m
Side 1	
Thread	M8
suitable for corrugated tube (internal Ø)	6,5 mm
Commercial data	
ECLASS-6.0	27279218
ECLASS-6.1	27279218
ECLASS-7.0	27279218
ECLASS-8.0	27279218
ECLASS-9.0	27060311
ECLASS-10.1	27060311
ECLASS-11.1	27060311
ECLASS-12.0	27060311
ETIM-5.0	EC001855
customs tariff number	85444290
GTIN	4048879124980
Packaging unit	1
Electrical data   Supply	
Operating voltage AC max.	50 V
Operating voltage DC max.	60 V
Operating voltage AC (UL-listed)	30 V
Operating voltage DC (UL-listed)	30 V
Current operating per contact max.	4 A
Device protection   Electrical	
Degree of protection (EN IEC 60529)	IP65
Additional condition protection degree	inserted, locked
Pollution Degree	3
Rated surge voltage	1,5 kV
Material group (IEC 60664-1)	I
Mechanical data   Material data	
Material housing	PUR



stay connected

ooking techniques	Snap In
Environmental characteristics   Climatic	
perating temperature min.	-25 °C
perating temperature max.	85 °C
dditional condition temperature range	depending on cable quality
	depending on cable quality
Conformity	
roduct standard	DIN EN 61076-2-114 (M8)
nstallation   Cable	
able identification	220
able Type	2
acket Color	gray
ype of Certificate	cURus
mount stranding	1
tranding	3 wires twisted
rire arrangement	brown, black, blue
able weigth	26,62 g/m
laterial jacket	PUR
hore hardness jacket	85 ± 5 Shore A
reedom from ingredients (jacket)	lead-free, cadmium-free, CFC-free, silicone-free
outer-diameter (jacket)	4,3 mm
olerance outer diameter (sheath)	±5%
laterial wire insulation	PVC
mount wires	3
outer diameter insulation	1,25 mm
outer diameter tolerance core insulation	±5%
hore hardness wire insulation	43 ± 5 Shore D
laterial properties wire insulation	good machinability
ngredient freeness wire insulation	lead-free, cadmium-free, CFC-free, silicone-free
mount strands (wire)	32
iameter of single wires	0,1 mm
conductor crosssection (wire)	0,25 mm <sup>2</sup>
laterial conductor wire	Stranded copper wire, bare
conductor type (wire)	strand class 6
raversing distance (C-track)	5 m @ 25 °C   horizontal
ravel speed (C-track)	2 Mio. @ 25 °C
ominal voltage AC max.	300 V
urrent load capacity (standard)	to DIN VDE 0298-4
current load capacity min. wire	4,5 A
lectrical resistance line constant wire	79 Ω/km @ 20 °C
C withstand voltage (wire - wire)	2 kV @ 60 s
ower frequency withstand voltage (wire -	2 kV @ 60 s
lin. operating temperature (static)	-30 °C
lax. operating temperature (fixed)	80 °C
perating temperature min. (dynamic)	-5 °C
perating temperature max. (dynamic)	°C 08
lame resistance	UL 1581 § 1090   IEC 60332-2-2   UL 1581 § 1100 FT2
hemical resistance	Good, application-related testing
	Good, application-related testing
asoline resistance	
iasoline resistance bil resistance	DIN EN 60811-404   Good, application-related testing

Product-PDF for Article 7000-88121-2200200

