

## M8 male 0° / M8 female 0° A-cod.

PUR 3x0.25 gy UL/CSA 4.5m

## ⚠ NOTICE ⚠ PRODUCT IS DISCONTINUED. PLEASE HAVE A LOOK AT THE ALTERNATIVE PRODUCTS.

Male straight - female straight

M8 - M8, 3-pole

Art-No. 7005 - M12 Lite - (plastic hexagonal screw) on request


Further cable lengths on request.

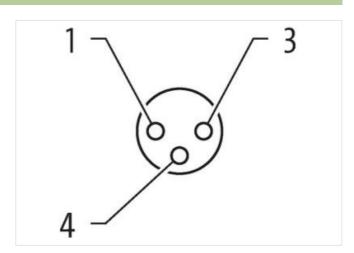
Plastic housings with good resistance against chemicals and oils.

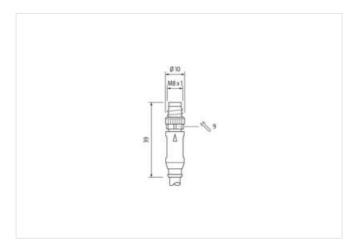
The resistance to aggressive media should be individually tested for your application. Further details on request.

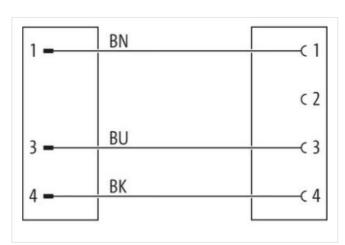
## **Link to Product**

## Illustration



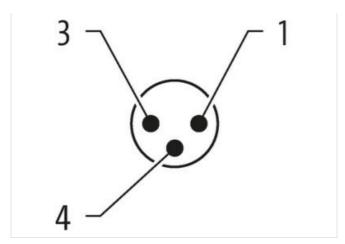


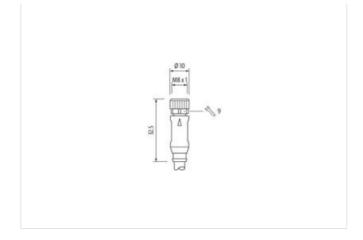






stay connected





Product may differ from Image



Cable length





4,5 m





Side 1	
Tightening torque	0,4 Nm
Mounting method	inserted, screwed
Coating contact	gold plated
Family construction form	M8
Thread	M8 x 1
suitable for corrugated tube (internal Ø)	6,5 mm
Material contact	Copper alloy
No. of poles	3
Width across flats	SW9
Side 2	
Tightening torque	0,4 Nm
Mounting method	inserted, screwed
Coating contact	gold plated
Family construction form	M8
Thread	M8 x 1
Material contact	Copper alloy
No. of poles	3
Commercial data	
ECLASS-6.0	27061801
ECLASS-6.1	27279218
ECLASS-7.0	27279218
ECLASS-8.0	27279218
ECLASS-9.0	27060311
ECLASS-10.1	27060311
ECLASS-11.1	27060311
ECLASS-12.0	27060311
ETIM-5.0	EC001855
customs tariff number	85444290
GTIN	4048879817707
Packaging unit	1
Flectrical data   Supply	



stay connected

Operating voltage AC max.	50 V
Operating voltage DC max.	60 V
Operating voltage AC (UL-listed)	30 V
Operating voltage DC (UL-listed)	30 V
Current operating per contact max.	4 A
Diagnostics	
Status indication LED	no
Device protection   Electrical	
Degree of protection (EN IEC 60529)	IP65, IP67, IP68, IP66K
Additional condition protection degree	inserted, screwed
Pollution Degree	3
Rated surge voltage	1,5 kV
Material group (IEC 60664-1)	1,5 Å
Mechanical data   Material data	
Coating locking	Nickeled
Material gasket	FKM
Material housing	PUR
Locking material	Zinc die-casting
Mechanical data   Mounting data	
Mounting method	inserted, screwed, Shaking protection
Environmental characteristics   Climatic	
Operating temperature min.	-25 °C
Operating temperature max.	85 °C
Additional condition temperature range	depending on cable quality
Conformity	
Product standard	DIN EN 61076-2-114 (M8)
Installation   Cable	
Cable identification	220
Cable Type	2
Jacket Color	gray
Type of Certificate	cURus
Amount stranding	1
Stranding	3 wires twisted
wire arrangement	
wire arrangement  Cable weigth	brown, black, blue
Cable weigth	brown, black, blue 26,62 g/m
Cable weigth Material jacket	brown, black, blue 26,62 g/m PUR
Cable weigth  Material jacket  Shore hardness jacket	brown, black, blue 26,62 g/m PUR 85 ± 5 Shore A
Cable weigth  Material jacket  Shore hardness jacket  Freedom from ingredients (jacket)	brown, black, blue  26,62 g/m  PUR  85 ± 5 Shore A  lead-free, cadmium-free, CFC-free, silicone-free
Cable weigth  Material jacket  Shore hardness jacket  Freedom from ingredients (jacket)  Outer-diameter (jacket)	brown, black, blue 26,62 g/m PUR 85 ± 5 Shore A
Cable weigth  Material jacket  Shore hardness jacket  Freedom from ingredients (jacket)	brown, black, blue  26,62 g/m  PUR  85 ± 5 Shore A  lead-free, cadmium-free, CFC-free, silicone-free  4,3 mm
Cable weigth  Material jacket Shore hardness jacket Freedom from ingredients (jacket) Outer-diameter (jacket) Tolerance outer diameter (sheath)	brown, black, blue  26,62 g/m  PUR  85 ± 5 Shore A  lead-free, cadmium-free, CFC-free, silicone-free  4,3 mm  ± 5 %
Cable weigth  Material jacket Shore hardness jacket Freedom from ingredients (jacket) Outer-diameter (jacket) Tolerance outer diameter (sheath) Material wire insulation	brown, black, blue  26,62 g/m  PUR  85 ± 5 Shore A  lead-free, cadmium-free, CFC-free, silicone-free  4,3 mm  ± 5 %  PVC
Cable weigth  Material jacket  Shore hardness jacket  Freedom from ingredients (jacket)  Outer-diameter (jacket)  Tolerance outer diameter (sheath)  Material wire insulation  Amount wires	brown, black, blue  26,62 g/m  PUR  85 ± 5 Shore A  lead-free, cadmium-free, CFC-free, silicone-free  4,3 mm  ± 5 %  PVC  3
Cable weigth  Material jacket  Shore hardness jacket  Freedom from ingredients (jacket)  Outer-diameter (jacket)  Tolerance outer diameter (sheath)  Material wire insulation  Amount wires  Outer diameter insulation	brown, black, blue  26,62 g/m  PUR  85 ± 5 Shore A  lead-free, cadmium-free, CFC-free, silicone-free  4,3 mm  ± 5 %  PVC  3  1,25 mm
Cable weigth  Material jacket  Shore hardness jacket  Freedom from ingredients (jacket)  Outer-diameter (jacket)  Tolerance outer diameter (sheath)  Material wire insulation  Amount wires  Outer diameter insulation  Outer diameter tolerance core insulation  Shore hardness wire insulation	brown, black, blue  26,62 g/m  PUR  85 ± 5 Shore A  lead-free, cadmium-free, CFC-free, silicone-free  4,3 mm  ± 5 %  PVC  3  1,25 mm  ± 5 %  43 ± 5 Shore D
Cable weigth  Material jacket  Shore hardness jacket  Freedom from ingredients (jacket)  Outer-diameter (jacket)  Tolerance outer diameter (sheath)  Material wire insulation  Amount wires  Outer diameter insulation  Outer diameter tolerance core insulation  Shore hardness wire insulation  Material properties wire insulation	brown, black, blue  26,62 g/m  PUR  85 ± 5 Shore A  lead-free, cadmium-free, CFC-free, silicone-free  4,3 mm  ± 5 %  PVC  3  1,25 mm  ± 5 %  43 ± 5 Shore D  good machinability
Cable weigth  Material jacket Shore hardness jacket Freedom from ingredients (jacket) Outer-diameter (jacket) Tolerance outer diameter (sheath) Material wire insulation Amount wires Outer diameter insulation Outer diameter tolerance core insulation	brown, black, blue  26,62 g/m  PUR  85 ± 5 Shore A  lead-free, cadmium-free, CFC-free, silicone-free  4,3 mm  ± 5 %  PVC  3  1,25 mm  ± 5 %  43 ± 5 Shore D
Cable weigth  Material jacket  Shore hardness jacket  Freedom from ingredients (jacket)  Outer-diameter (jacket)  Tolerance outer diameter (sheath)  Material wire insulation  Amount wires  Outer diameter insulation  Outer diameter tolerance core insulation  Shore hardness wire insulation  Material properties wire insulation  Ingredient freeness wire insulation  Amount strands (wire)	brown, black, blue  26,62 g/m  PUR  85 ± 5 Shore A  lead-free, cadmium-free, CFC-free, silicone-free  4,3 mm  ± 5 %  PVC  3  1,25 mm  ± 5 %  43 ± 5 Shore D  good machinability  lead-free, cadmium-free, CFC-free, silicone-free
Cable weigth  Material jacket Shore hardness jacket Freedom from ingredients (jacket) Outer-diameter (jacket) Tolerance outer diameter (sheath) Material wire insulation Amount wires Outer diameter insulation Outer diameter tolerance core insulation Shore hardness wire insulation Material properties wire insulation Ingredient freeness wire insulation	brown, black, blue  26,62 g/m  PUR  85 ± 5 Shore A  lead-free, cadmium-free, CFC-free, silicone-free  4,3 mm  ± 5 %  PVC  3  1,25 mm  ± 5 %  43 ± 5 Shore D  good machinability  lead-free, cadmium-free, CFC-free, silicone-free  32



Conductor type (wire)	strand class 6
Traversing distance (C-track)	5 m @ 25 °C   horizontal
Travel speed (C-track)	2 Mio. @ 25 °C
Nominal voltage AC max.	300 V
Current load capacity (standard)	to DIN VDE 0298-4
Current load capacity min. wire	4,5 A
Electrical resistance line constant wire	79 Ω/km @ 20 °C
AC withstand voltage (wire - wire)	2 kV @ 60 s
Power frequency withstand voltage (wire - jacket)	2 kV @ 60 s
Min. operating temperature (static)	-30 °C
Max. operating temperature (fixed)	80 °C
Operating temperature min. (dynamic)	-5 ℃
Operating temperature max. (dynamic)	80 °C
Flame resistance	UL 1581 § 1090   IEC 60332-2-2   UL 1581 § 1100 FT2
chemical resistance	Good, application-related testing
Gasoline resistance	Good, application-related testing
Oil resistance	DIN EN 60811-404   Good, application-related testing
Bending radius (fixed)	10 x Outer diameter
Bending radius (dynamic)	15 x Outer diameter