

Y-Distributor M8 male / M8 female 0° A-cod.

PUR 3x0.25 bk UL/CSA+drag ch. 2m

Y-connector M8 – M8, 4/3-pole Male straight – females straight

Art-No. 7005 - M8 Lite - (plastic hexagonal screw) on request

Plastic housings with good resistance against chemicals and oils.

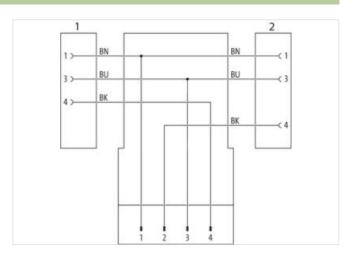
The resistance to aggressive media should be individually tested for your application. Further details on request.

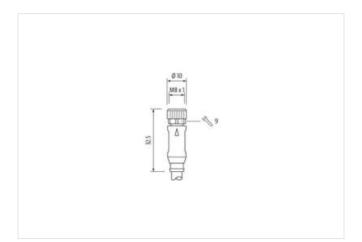
Further cable lengths on request.

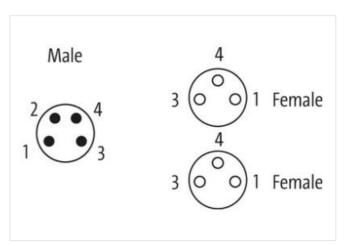
Link to Product

Illustration



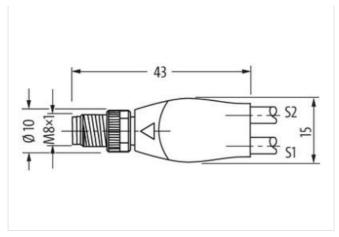








stay connected



Product may differ from Image



Cable length	2 m
Side 1	
Tightening torque	0,4 Nm
Mounting method	inserted, screwed
Coating contact	gold plated
Family construction form	M8
Thread	M8 x 1
suitable for corrugated tube (internal Ø)	6,5 mm
Material contact	Copper alloy
Width across flats	SW9
Side 2	
Tightening torque	0,4 Nm
Mounting method	inserted, screwed
Coating contact	gold plated
Thread	M8 x 1
Side 3	
Mounting method	inserted, screwed
Commercial data	
ECLASS-6.0	27279218
ECLASS-6.1	27279218
ECLASS-7.0	27279218
ECLASS-8.0	27279218
ECLASS-9.0	27060313
ECLASS-10.1	27060313
ECLASS-11.1	27060313
ECLASS-12.0	27060313
ETIM-5.0	EC001855
customs tariff number	85444290
GTIN	4048879627962
Packaging unit	1
Electrical data Supply	



stay connected

Operating voltage AC max.	50 V
Operating voltage DC max.	60 V
Operating voltage AC (UL-listed)	30 V
Operating voltage DC (UL-listed)	30 V
Current operating per contact max.	4 A
Device protection Electrical	
	IDEC IDEC IDEC
Degree of protection (EN IEC 60529) Additional condition protection degree	IP65, IP67, IP68, IP66K inserted, screwed
Pollution Degree	3
Rated surge voltage	1,5 kV
Material group (IEC 60664-1)	١,٥κ٧
	1
Mechanical data Material data	
Coating locking nut	nickel plated
Locking screw coating	nickel plated
Material gasket	FKM
Material housing	PUR
Locking nut material	Zinc die-casting
Locking material screw	Brass
Mechanical data Mounting data	
Mounting method	inserted, screwed, Shaking protection
Environmental characteristics Climatic	
Operating temperature min.	-25 °C
Operating temperature max.	85 °C
Additional condition temperature range	depending on cable quality
Important installation notes	
Note on strain relief	Protect the connectors by suitable measures from mechanical loads, e.g. by the usage of cable ties.
Note on bending radius	Attention: Observe the permissible bending radii when laying cables, as the IP protection class can be endangered by excessive bending forces.
Conformity	
Conformity Product standard	DIN EN 61076-2-114 (M8)
Product standard	DIN EN 61076-2-114 (M8)
Product standard Installation Cable	
Product standard Installation Cable Cable identification	630
Product standard Installation Cable Cable identification Cable Type	630
Product standard Installation Cable Cable identification Cable Type Jacket Color	630 3 black
Product standard Installation Cable Cable identification Cable Type Jacket Color Type of Certificate	630 3 black cURus
Product standard Installation Cable Cable identification Cable Type Jacket Color Type of Certificate Amount stranding	630 3 black cURus
Product standard Installation Cable Cable identification Cable Type Jacket Color Type of Certificate Amount stranding Stranding	630 3 black cURus 1 3 wires twisted
Product standard Installation Cable Cable identification Cable Type Jacket Color Type of Certificate Amount stranding Stranding wire arrangement	630 3 black cURus 1 3 wires twisted brown, black, blue
Product standard Installation Cable Cable identification Cable Type Jacket Color Type of Certificate Amount stranding Stranding wire arrangement Traversing distance (C-track)	630 3 black cURus 1 3 wires twisted brown, black, blue 10 m @ 25 °C horizontal
Product standard Installation Cable Cable identification Cable Type Jacket Color Type of Certificate Amount stranding Stranding wire arrangement Traversing distance (C-track) Cable weigth	630 3 black cURus 1 3 wires twisted brown, black, blue
Product standard Installation Cable Cable identification Cable Type Jacket Color Type of Certificate Amount stranding Stranding wire arrangement Traversing distance (C-track) Cable weigth Material jacket	630 3 black cURus 1 3 wires twisted brown, black, blue 10 m @ 25 °C horizontal 26,4 g/m
Product standard Installation Cable Cable identification Cable Type Jacket Color Type of Certificate Amount stranding Stranding wire arrangement Traversing distance (C-track) Cable weigth Material jacket Shore hardness jacket	630 3 black cURus 1 3 wires twisted brown, black, blue 10 m @ 25 °C horizontal 26,4 g/m PUR 90 ± 5 Shore A
Product standard Installation Cable Cable identification Cable Type Jacket Color Type of Certificate Amount stranding Stranding wire arrangement Traversing distance (C-track) Cable weigth Material jacket Shore hardness jacket Freedom from ingredients (jacket)	630 3 black cURus 1 3 wires twisted brown, black, blue 10 m @ 25 °C horizontal 26,4 g/m PUR
Product standard Installation Cable Cable identification Cable Type Jacket Color Type of Certificate Amount stranding Stranding wire arrangement Traversing distance (C-track) Cable weigth Material jacket Shore hardness jacket Freedom from ingredients (jacket) Outer-diameter (jacket)	630 3 black cURus 1 3 wires twisted brown, black, blue 10 m @ 25 °C horizontal 26,4 g/m PUR 90 ± 5 Shore A lead-free, cadmium-free, CFC-free, halogen-free, silicone-free
Product standard Installation Cable Cable identification Cable Type Jacket Color Type of Certificate Amount stranding Stranding wire arrangement Traversing distance (C-track) Cable weigth Material jacket Shore hardness jacket Freedom from ingredients (jacket)	630 3 black cURus 1 3 wires twisted brown, black, blue 10 m @ 25 °C horizontal 26,4 g/m PUR 90 ± 5 Shore A lead-free, cadmium-free, CFC-free, halogen-free 4,1 mm
Product standard Installation Cable Cable identification Cable Type Jacket Color Type of Certificate Amount stranding Stranding wire arrangement Traversing distance (C-track) Cable weigth Material jacket Shore hardness jacket Freedom from ingredients (jacket) Outer-diameter (jacket) Tolerance outer diameter (sheath)	630 3 black cURus 1 3 wires twisted brown, black, blue 10 m @ 25 °C horizontal 26,4 g/m PUR 90 ± 5 Shore A lead-free, cadmium-free, CFC-free, halogen-free 4,1 mm ± 5 %
Product standard Installation Cable Cable identification Cable Type Jacket Color Type of Certificate Amount stranding Stranding wire arrangement Traversing distance (C-track) Cable weigth Material jacket Shore hardness jacket Freedom from ingredients (jacket) Outer-diameter (jacket) Tolerance outer diameter (sheath) Material wire insulation	630 3 black cURus 1 3 wires twisted brown, black, blue 10 m @ 25 °C horizontal 26,4 g/m PUR 90 ± 5 Shore A lead-free, cadmium-free, CFC-free, halogen-free 4,1 mm ± 5 % PP
Product standard Installation Cable Cable identification Cable Type Jacket Color Type of Certificate Amount stranding Stranding wire arrangement Traversing distance (C-track) Cable weigth Material jacket Shore hardness jacket Freedom from ingredients (jacket) Outer-diameter (jacket) Tolerance outer diameter (sheath) Material wire insulation Amount wires	630 3 black cURus 1 3 wires twisted brown, black, blue 10 m @ 25 °C horizontal 26,4 g/m PUR 90 ± 5 Shore A lead-free, cadmium-free, CFC-free, halogen-free, silicone-free 4,1 mm ± 5 % PP 3
Product standard Installation Cable Cable identification Cable Type Jacket Color Type of Certificate Amount stranding Stranding wire arrangement Traversing distance (C-track) Cable weigth Material jacket Shore hardness jacket Freedom from ingredients (jacket) Outer-diameter (jacket) Tolerance outer diameter (sheath) Material wire insulation Amount wires Outer diameter insulation	630 3 black cURus 1 3 wires twisted brown, black, blue 10 m @ 25 °C horizontal 26,4 g/m PUR 90 ± 5 Shore A lead-free, cadmium-free, CFC-free, halogen-free, silicone-free 4,1 mm ± 5 % PP 3 1,25 mm
Product standard Installation Cable Cable identification Cable Type Jacket Color Type of Certificate Amount stranding Stranding wire arrangement Traversing distance (C-track) Cable weigth Material jacket Shore hardness jacket Freedom from ingredients (jacket) Outer-diameter (jacket) Tolerance outer diameter (sheath) Material wire insulation Amount wires Outer diameter insulation Outer diameter tolerance core insulation	630 3 black cURus 1 3 wires twisted brown, black, blue 10 m @ 25 °C horizontal 26,4 g/m PUR 90 ± 5 Shore A lead-free, cadmium-free, CFC-free, halogen-free, silicone-free 4,1 mm ± 5 % PP 3 1,25 mm ± 5 %
Product standard Installation Cable Cable identification Cable Type Jacket Color Type of Certificate Amount stranding Stranding wire arrangement Traversing distance (C-track) Cable weigth Material jacket Shore hardness jacket Freedom from ingredients (jacket) Outer-diameter (jacket) Tolerance outer diameter (sheath) Material wire insulation Amount wires Outer diameter insulation Outer diameter tolerance core insulation Shore hardness wire insulation	630 3 black cURus 1 3 wires twisted brown, black, blue 10 m @ 25 °C horizontal 26,4 g/m PUR 90 ± 5 Shore A lead-free, cadmium-free, CFC-free, halogen-free 4,1 mm ± 5 % PP 3 1,25 mm ± 5 % 70 ± 5 Shore D



Diameter of single wires	0,1 mm
Conductor crosssection (wire)	0,25 mm ²
Material conductor wire	Stranded copper wire, bare
Conductor type (wire)	strand class 6
Nominal voltage AC max.	300 V
Current load capacity (standard)	to DIN VDE 0298-4
Current load capacity min. wire	4,5 A
Electrical resistance line constant wire	79 Ω/km @ 20 °C
AC withstand voltage (wire - wire)	2,5 kV @ 60 s
Power frequency withstand voltage (wire - jacket)	2,5 kV @ 60 s
Min. operating temperature (static)	-40 °C
Max. operating temperature (fixed)	80 °C / 90 °C @ 10000 h Operation
Operating temperature min. (dynamic)	-25 °C
Operating temperature max. (dynamic)	80 °C / 90 °C @ 10000 h Operation
UV resistance	DIN EN ISO 4892-2 A
Flame resistance	UL 1581 § 1090 UL 1581 § 1100 FT2 IEC 60332-2-2
chemical resistance	Good, application-related testing
Gasoline resistance	Good, application-related testing
Oil resistance	Good, application-related testing DIN EN 60811-404
Bending radius (fixed)	5 x Outer diameter
Bending radius (dynamic)	10 x Outer diameter
Travel speed (C-track)	10 Mio. @ 25 °C
No. of torsion cycles	2 Mio.
Torsion stress	± 180 °/m
Torsion speed	35 cycles/min