

Y-Distributor M12 male / M12 female 0° A-cod.

PVC 3x0.34 ye UL/CSA 0.6m

Y-connector M12 – M12, 4-pole Male straight – females straight bridged

Art-No. 7005 - M12 Lite - (plastic hexagonal screw) on request


Plastic housings with good resistance against chemicals and oils.

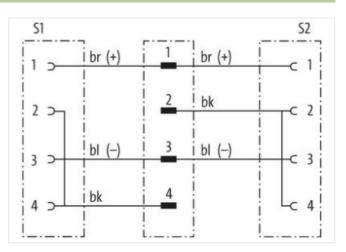
The resistance to aggressive media should be individually tested for your application. Further details on request.

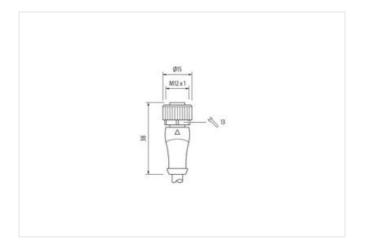
Further cable lengths on request.

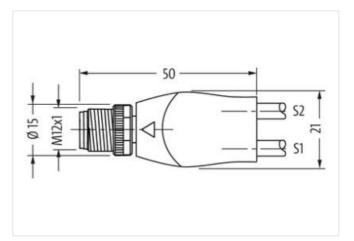
Link to Product

Illustration

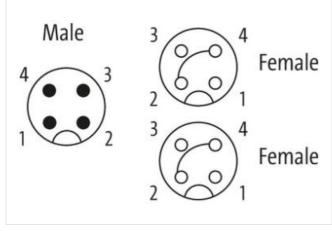












Product may differ from Image





Tightering torque	Cable length	0,6 m
Mounting method Inserted, screwed	Side 1	
Family construction form M12 Thread M12 x 1 suitable for corrugated tube (internal Ø) 10 mm Coding A Material PUR Width across flats SW13 Degree of protection (EN IEC 60529) IP65, IP66K, IP67 Side 2 Tightening torque 0,8 Nm Mounting method inserted, screwed Family construction form M12 Thread M12 x 1 Coding A Material PUR Width across flats SW13 Degree of protection (EN IEC 60529) IP65, IP66K, IP67 Side 3 Family construction form M12 Thread M12 x 1 Coding A Material PUR Width across flats SW13 Degree of protection (EN IEC 60529) IP65, IP66K, IP67 Side 3 Family construction form M12 Coding A Commercial data ECLASS-6.0 27279218 ECLASS-7.0 27279218 ECLASS-8.0 27279218 ECLASS-9.0 27060313 ECLASS-10.1 27060313 ECLASS-11.1 27060313 ECLASS-12.0 27060313	Tightening torque	0,6 Nm
Thread M12 x 1 suitable for corrugated tube (internal Ø) 10 mm Coding A Material PUR Width across flats SW13 Degree of protection (EN IEC 60529) IP65, IP66K, IP67 Side 2 Tightening torque 0,6 Nm Mounting method inserted, screwed Family construction form M12 Thread M12 x 1 Coding A Material PUR Width across flats SW13 Degree of protection (EN IEC 60529) IP65, IP66K, IP67 Side 3 Family construction form M12 Thread M12 x 1 Coding A Material PUR Width across flats SW13 Degree of protection (EN IEC 60529) IP65, IP66K, IP67 Side 3 Family construction form M12 Coding A Commercial data ECLASS-6.0 27279218 ECLASS-7.0 27279218 ECLASS-8.0 27279218 ECLASS-9.0 27060313 ECLASS-11.1 27060313 ECLASS-12.0 27060313	Mounting method	inserted, screwed
suitable for corrugated tube (internal O) 10 mm Coding A Material PUR Width across flats SW13 Degree of protection (EN IEC 60529) IP65, IP66K, IP67 Side 2 Tightening torque 0,6 Nm Mounting method inserted, screwed Family construction form M12 Thread M12 x 1 Coding A Material PUR Width across flats SW13 Degree of protection (EN IEC 60529) IP65, IP66K, IP67 Side 3 Family construction form A Coding A Coding A Commercial data ECLASS-6.0 27279218 ECLASS-7.0 27279218 ECLASS-9.0 27060311 ECLASS-10.1 27060313 ECLASS-11.1 27060313 ECLASS-12.0 27060313	Family construction form	M12
Coding A Material PUR Width across flats SW13 Degree of protection (EN IEC 60529) IP65, IP66K, IP67 Side 2 Tightening torque Mounting method inserted, screwed Family construction form M12 Thread M12 x 1 Coding A Material PUR Width across flats SW13 Degree of protection (EN IEC 60529) IP65, IP66K, IP67 Side 3 Family construction form M12 Coding A Coding A Coding A ECLASS-6.0 27279218 ECLASS-7.0 27279218 ECLASS-8.0 27279218 ECLASS-9.0 27060311 ECLASS-10.1 27060313 ECLASS-12.0 27060313 ECLASS-12.0 27060313	Thread	M12 x 1
Material PUR Width across flats SW13 Degree of protection (EN IEC 60529) IP65, IP66K, IP67 Side 2 Tightening torque 0.6 Nm Mounting method inserted, screwed Family construction form M12 Thread M12 x 1 Coding A Material PUR Width across flats SW13 Degree of protection (EN IEC 60529) IP65, IP66K, IP67 Side 3 Family construction form M12 Coding A Coding A Coding A Commercial data ECLASS-6.0 27279218 ECLASS-7.0 27279218 ECLASS-8.0 27279218 ECLASS-9.0 27060311 ECLASS-10.1 27060313 ECLASS-11.1 27060313 ECLASS-12.0 27060313	suitable for corrugated tube (internal Ø)	10 mm
Wridth across flats SW13 Degree of protection (EN IEC 60529) IP65, IP66K, IP67 Side 2 Tightening torque 0,6 Nm Mounting method inserted, screwed Family construction form M12 Thread M12 x 1 Coding A Material PUR Width across flats SW13 Degree of protection (EN IEC 60529) IP65, IP66K, IP67 Side 3 Family construction form M12 Coding A Coding A Coding ECLASS-6.0 27279218 ECLASS-7.0 27279218 ECLASS-9.0 27060311 ECLASS-10.1 27060313 ECLASS-11.1 27060313 ECLASS-12.0 27060313	Coding	A
Degree of protection (EN IEC 60529) IP65, IP66K, IP67	Material	PUR
Side 2 Tightening torque 0,6 Nm Mounting method inserted, screwed Family construction form M12 Thread M12 x 1 Coding A Material PUR Width across flats SW13 Degree of protection (EN IEC 60529) IP65, IP66K, IP67 Side 3 Family construction form Family construction form M12 Coding A Commercial data ECLASS-6.0 ECLASS-7.0 27279218 ECLASS-8.0 27279218 ECLASS-9.0 27060311 ECLASS-11.1 27060313 ECLASS-11.1 27060313 ECLASS-12.0 27060313		
Tightening torque 0,6 Nm Mounting method inserted, screwed Family construction form M12 Thread M12 x 1 Coding A Material PUR Width across flats SW13 Degree of protection (EN IEC 60529) IP65, IP66K, IP67 Side 3 Family construction form M12 Coding A Commercial data ECLASS-6.0 27279218 ECLASS-7.0 27279218 ECLASS-9.0 27060313 ECLASS-11.1 27060313 ECLASS-12.0 27060313 ECLASS-12.0 27060313	Degree of protection (EN IEC 60529)	IP65, IP66K, IP67
Mounting method inserted, screwed Family construction form M12 Thread M12 x 1 Coding A Material PUR Width across flats SW13 Degree of protection (EN IEC 60529) IP65, IP66K, IP67 Side 3 Family construction form M12 Coding A Commercial data ECLASS-6.0 ECLASS-7.0 27279218 ECLASS-8.0 27279218 ECLASS-9.0 27060311 ECLASS-10.1 27060313 ECLASS-11.1 27060313 ECLASS-12.0 27060313	Side 2	
Family construction form M12 Thread M12 x 1 Coding A Material PUR Width across flats SW13 Degree of protection (EN IEC 60529) IP65, IP66K, IP67 Side 3 Family construction form M12 Coding A Commercial data ECLASS-6.0 27279218 ECLASS-7.0 27279218 ECLASS-8.0 27279218 ECLASS-9.0 27060311 ECLASS-10.1 27060313 ECLASS-11.1 27060313 ECLASS-12.0 27060313	Tightening torque	0,6 Nm
Thread M12 x 1 Coding A Material PUR Width across flats SW13 Degree of protection (EN IEC 60529) IP65, IP66K, IP67 Side 3 Family construction form M12 Coding A Commercial data ECLASS-6.0 27279218 ECLASS-7.0 27279218 ECLASS-8.0 27279218 ECLASS-9.0 27060311 ECLASS-10.1 27060313 ECLASS-11.1 27060313 ECLASS-12.0 27060313 ECLASS-12.0 27060313	Mounting method	inserted, screwed
Coding A Material PUR Width across flats SW13 Degree of protection (EN IEC 60529) IP65, IP66K, IP67 Side 3 Family construction form M12 Coding A Commercial data ECLASS-6.0 27279218 ECLASS-7.0 27279218 ECLASS-8.0 27279218 ECLASS-9.0 27060311 ECLASS-10.1 27060313 ECLASS-11.1 27060313 ECLASS-12.0 27060313	Family construction form	M12
Material PUR Width across flats SW13 Degree of protection (EN IEC 60529) IP65, IP66K, IP67 Side 3 Family construction form M12 Coding A Commercial data ECLASS-6.0 27279218 ECLASS-7.0 27279218 ECLASS-8.0 27279218 ECLASS-9.0 27060311 ECLASS-10.1 27060313 ECLASS-11.1 27060313 ECLASS-12.0 27060313	Thread	M12 x 1
Width across flats SW13 Degree of protection (EN IEC 60529) IP65, IP66K, IP67 Side 3 Family construction form M12 Coding A Commercial data ECLASS-6.0 27279218 ECLASS-7.0 27279218 ECLASS-8.0 27279218 ECLASS-9.0 27060311 ECLASS-10.1 27060313 ECLASS-11.1 27060313 ECLASS-12.0 27060313	Coding	A
Degree of protection (EN IEC 60529) IP65, IP66K, IP67 Side 3 Family construction form M12 Coding A Commercial data ECLASS-6.0 27279218 ECLASS-7.0 27279218 ECLASS-8.0 27279218 ECLASS-9.0 27060311 ECLASS-10.1 27060313 ECLASS-11.1 27060313 ECLASS-12.0 27060313		PUR
Side 3 Family construction form M12 Coding A Commercial data ECLASS-6.0 27279218 ECLASS-7.0 27279218 ECLASS-8.0 27279218 ECLASS-9.0 27060311 ECLASS-10.1 27060313 ECLASS-11.1 27060313 ECLASS-12.0 27060313		SW13
Family construction form M12 Coding A Commercial data ECLASS-6.0 27279218 ECLASS-7.0 27279218 ECLASS-8.0 27279218 ECLASS-9.0 27060311 ECLASS-10.1 27060313 ECLASS-11.1 27060313 ECLASS-12.0 27060313	Degree of protection (EN IEC 60529)	IP65, IP66K, IP67
Coding A Commercial data ECLASS-6.0 27279218 ECLASS-7.0 27279218 ECLASS-8.0 27279218 ECLASS-8.0 27279218 ECLASS-9.0 27060311 ECLASS-10.1 27060313 ECLASS-11.1 27060313 ECLASS-12.0 27060313 ECLASS-12.0 27060313	Side 3	
Commercial data ECLASS-6.0 27279218 ECLASS-7.0 27279218 ECLASS-8.0 27279218 ECLASS-9.0 27060311 ECLASS-10.1 27060313 ECLASS-11.1 27060313 ECLASS-12.0 27060313	Family construction form	M12
ECLASS-6.0 27279218 ECLASS-7.0 27279218 ECLASS-8.0 27279218 ECLASS-9.0 27060311 ECLASS-10.1 27060313 ECLASS-11.1 27060313 ECLASS-12.0 27060313	Coding	A
ECLASS-7.0 27279218 ECLASS-8.0 27279218 ECLASS-9.0 27060311 ECLASS-10.1 27060313 ECLASS-11.1 27060313 ECLASS-12.0 27060313	Commercial data	
ECLASS-8.0 27279218 ECLASS-9.0 27060311 ECLASS-10.1 27060313 ECLASS-11.1 27060313 ECLASS-12.0 27060313	ECLASS-6.0	27279218
ECLASS-9.0 27060311 ECLASS-10.1 27060313 ECLASS-11.1 27060313 ECLASS-12.0 27060313	ECLASS-7.0	27279218
ECLASS-10.1 27060313 ECLASS-11.1 27060313 ECLASS-12.0 27060313	ECLASS-8.0	27279218
ECLASS-11.1 27060313 ECLASS-12.0 27060313	ECLASS-9.0	27060311
ECLASS-12.0 27060313	ECLASS-10.1	27060313
	ECLASS-11.1	27060313
ETIM-5.0 EC001855	ECLASS-12.0	27060313
	ETIM-5.0	EC001855

The information in this Product-PDF has been compiled with the utmost care. Liability for the correctness completeness and topicality of the information is restricted to gross negligence. Version: 2024-04-26



customs tariff number 85444290 4048879157308 **GTIN** Packaging unit Electrical data | Supply Operating voltage AC max. 250 V Operating voltage DC max. 250 V Operating voltage AC (UL-listed) 30 V Operating voltage DC (UL-listed) 30 V Current operating per contact max. 4 A Installation | Connection M12 x 1 Mounting set Device protection | Electrical Additional condition protection degree inserted, screwed Pollution Degree 3 Rated surge voltage 2,5 kV Material group (IEC 60664-1) Mechanical data | Material data Coating locking Nickeled Coating of fitting nickel plated Material gasket FKM Locking material Zinc die-casting Material screw connection Zinc die-casting Mechanical data | Mounting data Mounting method inserted, screwed, Shaking protection Environmental characteristics | Climatic Operating temperature min. -25 °C 85 °C Operating temperature max. Additional condition temperature range depending on cable quality Conformity Product standard DIN EN 61076-2-101 (M12) Installation | Cable Cable identification 013 Cable Type Jacket Color yellow cURus Type of Certificate Amount stranding Stranding 3 wires twisted wire arrangement brown, black, blue Cable weigth 34,1 g/m Material jacket PVC Shore hardness jacket 85 ± 5 Shore A Freedom from ingredients (jacket) lead-free, cadmium-free, CFC-free, silicone-free 4,6 mm Outer-diameter (jacket) Tolerance outer diameter (sheath) ±5%

Material wire insulation

Outer diameter insulation

Shore hardness wire insulation

Material properties wire insulation

Ingredient freeness wire insulation

Outer diameter tolerance core insulation

Amount wires

PVC

1,25 mm

45 ± 5 Shore D

good machinability

lead-free, cadmium-free, CFC-free, silicone-free

±5%

3



Amount strands (wire)	19
Diameter of single wires	0,15 mm
Conductor crosssection (wire)	0,34 mm ²
Material conductor wire	Stranded copper wire, bare
Conductor type (wire)	Strand class 5
Current load capacity (standard)	to DIN VDE 0298-4
Current load capacity min. wire	6 A
Electrical resistance line constant wire	57 Ω/km @ 20 °C
Nominal voltage power AC max.	300 V
Power frequency withstand voltage power (wire - jacket)	2 kV @ 60 s
AC withstand voltage power (wire - wire)	2 kV @ 60 s
Min. operating temperature (static)	-30 °C
Max. operating temperature (fixed)	80 °C
Operating temperature min. (dynamic)	-5 °C
Operating temperature max. (dynamic)	80 °C
Flame resistance	UL 1581 § 1090 IEC 60332-2-2 UL 1581 § 1100 FT2
chemical resistance	Good, application-related testing
Gasoline resistance	Good, application-related testing
Oil resistance	Good, application-related testing DIN EN 60811-404
Bending radius (fixed)	5 x Outer diameter
Bending radius (dynamic)	10 x Outer diameter