

M12 male 0° / M12 female 90° A-cod. LED

PVC 4x0.34 bk UL/CSA 6m

Male straight – female 90° M12 – M12, 4-pole 3× LED (PNP), (NPN) on request

Art-No. 7005 - M12 Lite - (plastic hexagonal screw) on request

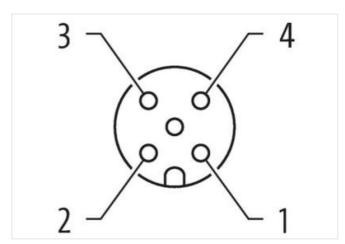
Plastic housings with good resistance against chemicals and oils.

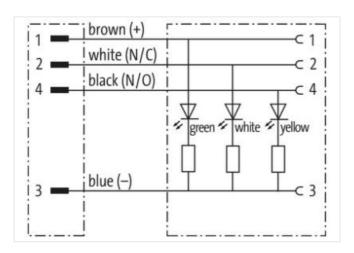
The resistance to aggressive media should be individually tested for your application. Further details on request. Further cable lengths on request.

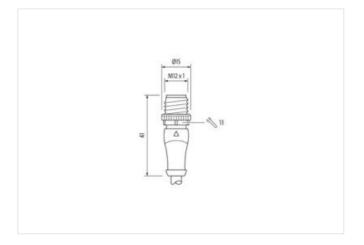
Link to Product

Illustration



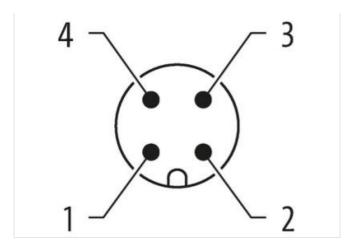


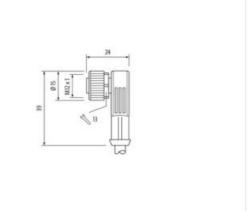






stay connected





Product may differ from Image











Cable length	6 m
Side 1	
Tightening torque	0,6 Nm
Mounting method	inserted, screwed
Family construction form	M12
Thread	M12 x 1
suitable for corrugated tube (internal Ø)	10 mm
Material	PUR
Width across flats	SW13
Degree of protection (EN IEC 60529)	IP65, IP66K, IP67
Side 2	
Tightening torque	0,6 Nm
Mounting method	inserted, screwed
Family construction form	M12
Thread	M12 x 1
suitable for corrugated tube (internal Ø)	10 mm
Material	PUR
Width across flats	SW13
Degree of protection (EN IEC 60529)	IP65, IP66K, IP67
Commercial data	
ECLASS-6.0	27279218
ECLASS-7.0	27279218
ECLASS-8.0	27279218
ECLASS-9.0	27060311
ECLASS-10.1	27060311
ECLASS-11.1	27060311
ECLASS-12.0	27060311
ETIM-5.0	EC001855
customs tariff number	85444290
GTIN	4048879449601
Packaging unit	1
Electrical data Supply	



stay connected

Operating voltage DC	24 V
Operating voltage DC min.	18 V
Operating voltage DC max.	30 V
Operating voltage DC max. (UL-listed)	30 V
Current operating per contact max.	4 A
Diagnostics	
Status indication LED	green, white, yellow
Installation Connection	
Mounting set	M12 x 1
Device protection Electrical	
Additional condition protection degree	inserted, screwed
Pollution Degree	3
Rated surge voltage	0,8 kV
Material group (IEC 60664-1)	
Mechanical data Material data	
Coating locking	Nickeled
Coating of fitting	nickel plated
Locking material	Zinc die-casting
Material screw connection	Zinc die-casting
Mechanical data Mounting data	
Mounting method	inserted, screwed, Shaking protection
Environmental characteristics Climatic	
Operating temperature min.	-25 °C
Operating temperature max.	85 °C
Additional condition temperature range	depending on cable quality
Conformity	
Product standard	DIN EN 61076-2-101 (M12)
•	DIN EN 61076-2-101 (M12)
Product standard Installation Cable	
Product standard Installation Cable Cable identification	614
Product standard Installation Cable Cable identification Cable Type	614
Product standard Installation Cable Cable identification Cable Type Jacket Color	614 1 black
Product standard Installation Cable Cable identification Cable Type	614
Product standard Installation Cable Cable identification Cable Type Jacket Color Type of Certificate	614 1 black cURus
Product standard Installation Cable Cable identification Cable Type Jacket Color Type of Certificate Amount stranding	614 1 black cURus 1
Product standard Installation Cable Cable identification Cable Type Jacket Color Type of Certificate Amount stranding Stranding	614 1 black cURus 1 4 wires twisted
Product standard Installation Cable Cable identification Cable Type Jacket Color Type of Certificate Amount stranding Stranding wire arrangement	614 1 black cURus 1 4 wires twisted brown, black, blue, white
Product standard Installation Cable Cable identification Cable Type Jacket Color Type of Certificate Amount stranding Stranding wire arrangement Cable weigth	614 1 black cURus 1 4 wires twisted brown, black, blue, white 40,7 g/m
Product standard Installation Cable Cable identification Cable Type Jacket Color Type of Certificate Amount stranding Stranding wire arrangement Cable weigth Material jacket	614 1 black cURus 1 4 wires twisted brown, black, blue, white 40,7 g/m PVC
Product standard Installation Cable Cable identification Cable Type Jacket Color Type of Certificate Amount stranding Stranding wire arrangement Cable weigth Material jacket Shore hardness jacket	614 1 black cURus 1 4 wires twisted brown, black, blue, white 40,7 g/m PVC 85 ± 5 Shore A
Product standard Installation Cable Cable identification Cable Type Jacket Color Type of Certificate Amount stranding Stranding wire arrangement Cable weigth Material jacket Shore hardness jacket Freedom from ingredients (jacket)	614 1 black cURus 1 4 wires twisted brown, black, blue, white 40,7 g/m PVC 85 ± 5 Shore A lead-free, cadmium-free, CFC-free, silicone-free
Product standard Installation Cable Cable identification Cable Type Jacket Color Type of Certificate Amount stranding Stranding wire arrangement Cable weigth Material jacket Shore hardness jacket Freedom from ingredients (jacket) Outer-diameter (jacket)	614 1 black cURus 1 4 wires twisted brown, black, blue, white 40,7 g/m PVC 85 ± 5 Shore A lead-free, cadmium-free, CFC-free, silicone-free 5 mm
Product standard Installation Cable Cable identification Cable Type Jacket Color Type of Certificate Amount stranding Stranding wire arrangement Cable weigth Material jacket Shore hardness jacket Freedom from ingredients (jacket) Outer-diameter (jacket) Tolerance outer diameter (sheath)	614 1 black cURus 1 4 wires twisted brown, black, blue, white 40,7 g/m PVC 85 ± 5 Shore A lead-free, cadmium-free, CFC-free, silicone-free 5 mm ± 5 %
Product standard Installation Cable Cable identification Cable Type Jacket Color Type of Certificate Amount stranding Stranding wire arrangement Cable weigth Material jacket Shore hardness jacket Freedom from ingredients (jacket) Outer-diameter (jacket) Tolerance outer diameter (sheath) Material wire insulation	614 1 black cURus 1 4 wires twisted brown, black, blue, white 40,7 g/m PVC 85 ± 5 Shore A lead-free, cadmium-free, CFC-free, silicone-free 5 mm ± 5 % PVC
Product standard Installation Cable Cable identification Cable Type Jacket Color Type of Certificate Amount stranding Stranding wire arrangement Cable weigth Material jacket Shore hardness jacket Freedom from ingredients (jacket) Outer-diameter (jacket) Tolerance outer diameter (sheath) Material wire insulation Amount wires	614 1 black cURus 1 4 wires twisted brown, black, blue, white 40,7 g/m PVC 85 ± 5 Shore A lead-free, cadmium-free, CFC-free, silicone-free 5 mm ± 5 % PVC
Product standard Installation Cable Cable identification Cable Type Jacket Color Type of Certificate Amount stranding Stranding wire arrangement Cable weigth Material jacket Shore hardness jacket Freedom from ingredients (jacket) Outer-diameter (jacket) Tolerance outer diameter (sheath) Material wire insulation Amount wires Outer diameter insulation	614 1 black cURus 1 4 wires twisted brown, black, blue, white 40,7 g/m PVC 85 ± 5 Shore A lead-free, cadmium-free, CFC-free, silicone-free 5 mm ± 5 % PVC 4 1,25 mm
Product standard Installation Cable Cable identification Cable Type Jacket Color Type of Certificate Amount stranding Stranding wire arrangement Cable weigth Material jacket Shore hardness jacket Freedom from ingredients (jacket) Outer-diameter (jacket) Tolerance outer diameter (sheath) Material wire insulation Amount wires Outer diameter insulation Outer diameter tolerance core insulation	614 1 black cURus 1 4 wires twisted brown, black, blue, white 40,7 g/m PVC 85 ± 5 Shore A lead-free, cadmium-free, CFC-free, silicone-free 5 mm ± 5 % PVC 4 1,25 mm ± 5 %
Product standard Installation Cable Cable identification Cable Type Jacket Color Type of Certificate Amount stranding Stranding wire arrangement Cable weigth Material jacket Shore hardness jacket Freedom from ingredients (jacket) Outer-diameter (jacket) Tolerance outer diameter (sheath) Material wire insulation Amount wires Outer diameter insulation Outer diameter tolerance core insulation Shore hardness wire insulation	614 1 black cURus 1 4 wires twisted brown, black, blue, white 40,7 g/m PVC 85 ± 5 Shore A lead-free, cadmium-free, CFC-free, silicone-free 5 mm ± 5 % PVC 4 1,25 mm ± 5 % 45 ± 5 Shore D
Installation Cable Cable identification Cable Type Jacket Color Type of Certificate Amount stranding Stranding wire arrangement Cable weigth Material jacket Shore hardness jacket Freedom from ingredients (jacket) Outer-diameter (jacket) Tolerance outer diameter (sheath) Material wire insulation Amount wires Outer diameter tolerance core insulation Shore hardness wire insulation Material properties wire insulation Ingredient freeness wire insulation Amount strands (wire)	614 1 black cURus 1 4 wires twisted brown, black, blue, white 40,7 g/m PVC 85 ± 5 Shore A lead-free, cadmium-free, CFC-free, silicone-free 5 mm ± 5 % PVC 4 1,25 mm ± 5 % 45 ± 5 Shore D good machinability lead-free, cadmium-free, CFC-free, silicone-free 19
Installation Cable Cable identification Cable Type Jacket Color Type of Certificate Amount stranding Stranding wire arrangement Cable weigth Material jacket Shore hardness jacket Freedom from ingredients (jacket) Outer-diameter (jacket) Tolerance outer diameter (sheath) Material wire insulation Amount wires Outer diameter insulation Outer diameter tolerance core insulation Shore hardness wire insulation Material properties wire insulation Ingredient freeness wire insulation	614 1 black cURus 1 4 wires twisted brown, black, blue, white 40,7 g/m PVC 85 ± 5 Shore A lead-free, cadmium-free, CFC-free, silicone-free 5 mm ± 5 % PVC 4 1,25 mm ± 5 % 45 ± 5 Shore D good machinability lead-free, cadmium-free, CFC-free, silicone-free



Conductor crosssection (wire)	0,34 mm²
Material conductor wire	Stranded copper wire, bare
Conductor type (wire)	Strand class 5
Current load capacity (standard)	to DIN VDE 0298-4
Current load capacity min. wire	4,8 A
Electrical resistance line constant wire	57 Ω/km @ 20 °C
Nominal voltage power AC max.	300 V
Power frequency withstand voltage power (wire - jacket)	2 kV @ 60 s
AC withstand voltage power (wire - wire)	2 kV @ 60 s
Min. operating temperature (static)	-30 °C
Max. operating temperature (fixed)	80 °C
Operating temperature min. (dynamic)	-5 °C
Operating temperature max. (dynamic)	80 °C
UV resistance	DIN EN ISO 4892-2 A
Flame resistance	IEC 60332-2-2 UL 1581 § 1090 UL 1581 § 1100 FT2
chemical resistance	Good, application-related testing
Gasoline resistance	Good, application-related testing
Oil resistance	DIN EN 60811-404 Good, application-related testing
Bending radius (fixed)	5 x Outer diameter
Bending radius (dynamic)	10 x Outer diameter