

## M12 male 0° / M12 female 90° A-cod. LED

PUR 3x0.34 gy UL/CSA+drag ch. 8m

Male straight – female 90° M12 – M12, 3-pole 2× LED (PNP), (NPN) on request

Art-No. 7005 - M12 Lite - (plastic hexagonal screw) on request

Plastic housings with good resistance against chemicals and oils.

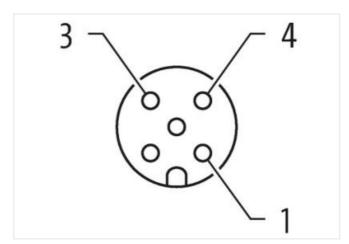
The resistance to aggressive media should be individually tested for your application. Further details on request.

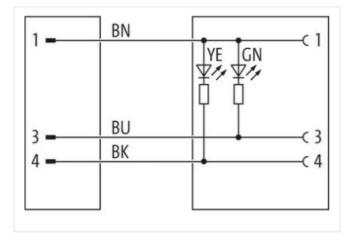
Further cable lengths on request.

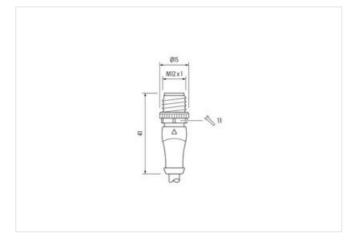
## **Link to Product**

## Illustration





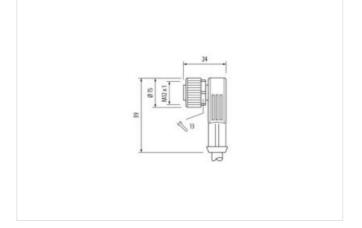






stay connected





Product may differ from Image











Tightening torque 0,6 Nm  Mounting method inserted, screwed  Family construction form M12  Thread M12 x 1  suitable for corrugated tube (internal Ø) 10 mm  Material PUR  Width across flats SW13  Degree of protection (EN IEC 60529) IP65, IP66K, IP67  Side 2  Tightening torque 0,6 Nm  Mounting method inserted, screwed  Family construction form M12  Thread M12 x 1  suitable for corrugated tube (internal Ø) 10 mm  Material PUR  Width across flats SW13	
Mounting method       inserted, screwed         Family construction form       M12         Thread       M12 x 1         suitable for corrugated tube (internal Ø)       10 mm         Material       PUR         Width across flats       SW13         Degree of protection (EN IEC 60529)       IP65, IP66K, IP67         Side 2       Tightening torque         Mounting method       inserted, screwed         Family construction form       M12         Thread       M12 x 1         suitable for corrugated tube (internal Ø)       10 mm         Material       PUR	
Family construction form M12  Thread M12 x 1  suitable for corrugated tube (internal Ø) 10 mm  Material PUR  Width across flats SW13  Degree of protection (EN IEC 60529) IP65, IP66K, IP67  Side 2  Tightening torque 0,6 Nm  Mounting method inserted, screwed  Family construction form M12  Thread M12 x 1  suitable for corrugated tube (internal Ø) 10 mm  Material PUR	
Thread M12 x 1  suitable for corrugated tube (internal Ø) 10 mm  Material PUR  Width across flats SW13  Degree of protection (EN IEC 60529) IP65, IP66K, IP67  Side 2  Tightening torque 0,6 Nm  Mounting method inserted, screwed  Family construction form M12  Thread M12 x 1  suitable for corrugated tube (internal Ø) 10 mm  Material PUR	
suitable for corrugated tube (internal Ø) 10 mm  Material PUR  Width across flats SW13  Degree of protection (EN IEC 60529) IP65, IP66K, IP67  Side 2  Tightening torque 0,6 Nm  Mounting method inserted, screwed  Family construction form M12  Thread M12 x 1  suitable for corrugated tube (internal Ø) 10 mm  Material PUR	
Material PUR  Width across flats SW13  Degree of protection (EN IEC 60529) IP65, IP66K, IP67  Side 2  Tightening torque 0,6 Nm  Mounting method inserted, screwed  Family construction form M12  Thread M12 x 1  suitable for corrugated tube (internal Ø) 10 mm  Material PUR	
Width across flats  SW13  Degree of protection (EN IEC 60529)  Flost, IP66K, IP67  Side 2  Tightening torque  0,6 Nm  Mounting method  inserted, screwed  Family construction form  M12  Thread  M12 x 1  suitable for corrugated tube (internal Ø)  Material  PUR	
Degree of protection (EN IEC 60529)  IP65, IP66K, IP67  Side 2  Tightening torque  0,6 Nm  Mounting method  inserted, screwed  Family construction form  M12  Thread  M12 x 1  suitable for corrugated tube (internal Ø)  Material  PUR	
Side 2       Tightening torque     0,6 Nm       Mounting method     inserted, screwed       Family construction form     M12       Thread     M12 x 1       suitable for corrugated tube (internal Ø)     10 mm       Material     PUR	
Tightening torque 0,6 Nm  Mounting method inserted, screwed  Family construction form M12  Thread M12 x 1  suitable for corrugated tube (internal Ø) 10 mm  Material PUR	
Mounting method inserted, screwed  Family construction form M12  Thread M12 x 1  suitable for corrugated tube (internal Ø) 10 mm  Material PUR	
Family construction form M12  Thread M12 x 1  suitable for corrugated tube (internal Ø) 10 mm  Material PUR	
Thread M12 x 1 suitable for corrugated tube (internal Ø) 10 mm  Material PUR	
suitable for corrugated tube (internal Ø) 10 mm  Material PUR	
Material PUR	
Width across flats SW13	
Commercial data	
ECLASS-6.0 27279218	
ECLASS-7.0 27279218	
ECLASS-8.0 27279218	
ECLASS-9.0 27060311	
ECLASS-10.1 27060311	
ECLASS-11.1 27060311	
ECLASS-12.0 27060311	
ETIM-5.0 EC001855	
customs tariff number 85444290	
GTIN 4048879171069	
Packaging unit 1	
Electrical data   Supply	
Operating voltage DC 24 V	



stay connected

Operating voltage DC min.	18 V
Operating voltage DC max.	30 V
Operating voltage DC max. (UL-listed)	30 V
Current operating per contact max.	4 A
Diagnostics	
Status indication LED	green valleur
	green, yellow
Installation   Connection	
Mounting set	M12 x 1
Device protection   Electrical	
Additional condition protection degree	inserted, screwed
Pollution Degree	3
Rated surge voltage	0,8 kV
Material group (IEC 60664-1)	I
Mechanical data   Material data	
Coating locking	Nickeled
Coating of fitting	nickel plated
Locking material	Zinc die-casting
Material screw connection	Zinc die-casting
Mechanical data   Mounting data	
Mounting method	inserted, screwed, Shaking protection
Environmental characteristics   Climatic	
Operating temperature min.	-25 °C
Operating temperature max.	85 °C
Additional condition temperature range	depending on cable quality
Conformity	
Product standard	DIN EN 61076-2-101 (M12)
Installation   Cable	DIVERSION E 101 (WILE)
	200
Cable identification  Cable Type	3
Jacket Color	
Type of Certificate	gray
Amount stranding	1
Stranding	3 wires twisted
wire arrangement	brown, black, blue
No. of bending cycles (C-track)	10 Mio. @ 25 °C
Cable weigth	29,7 g/m
Material jacket	PUR
Shore hardness jacket	90 ± 5 Shore A
Freedom from ingredients (jacket)	lead-free, cadmium-free, CFC-free, halogen-free, silicone-free
Outer-diameter (jacket)	4,1 mm
Tolerance outer diameter (sheath)	±5%
Material wire insulation	PP
Amount wires	3
Outer diameter insulation	1,25 mm
Outer diameter tolerance core insulation	±5%
Shore hardness wire insulation	70 ± 5 Shore D
Ingredient freeness wire insulation	lead-free, cadmium-free, CFC-free, halogen-free, silicone-free
Amount strands (wire)	42
Diameter of single wires	0,1 mm
Conductor crosssection (wire)	0,34 mm²
Material conductor wire	Stranded copper wire, bare



stay connected

Conductor type (wire)	strand class 6
Traversing distance (C-track)	10 m @ 25 °C   horizontal
Current load capacity (standard)	to DIN VDE 0298-4
Current load capacity min. wire	6 A
Electrical resistance line constant wire	57 Ω/km @ 20 °C
Nominal voltage power AC max.	300 V
Power frequency withstand voltage power (wire - jacket)	2,5 kV @ 60 s
AC withstand voltage power (wire - wire)	2,5 kV @ 60 s
Min. operating temperature (static)	-40 °C
Max. operating temperature (fixed)	80 °C / 90 °C @ 10000 h Operation
Operating temperature min. (dynamic)	-25 °C
Operating temperature max. (dynamic)	80 °C / 90 °C @ 10000 h Operation
Flame resistance	UL 1581 § 1090   IEC 60332-2-2   UL 1581 § 1100 FT2
chemical resistance	Good, application-related testing
Gasoline resistance	Good, application-related testing
Oil resistance	Good, application-related testing   DIN EN 60811-404
Bending radius (fixed)	5 x Outer diameter
Bending radius (dynamic)	10 x Outer diameter
No. of torsion cycles	2 Mio.
Torsion speed	35 cycles/min
Torsion stress	± 180 °/m