

M12 male 0° / M12 female 90° A-cod. LED

PUR 3x0.34 gy UL/CSA 0.2m

⚠ NOTICE ⚠ PRODUCT IS DISCONTINUED. PLEASE HAVE A LOOK AT THE ALTERNATIVE PRODUCTS.

Male straight - female 90°

M12 - M12, 3-pole

2× LED (PNP), (NPN) on request

Art-No. 7005 - M12 Lite - (plastic hexagonal screw) on request

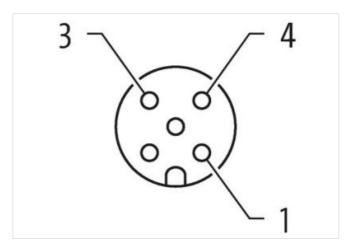
Plastic housings with good resistance against chemicals and oils.

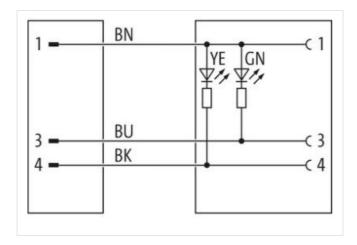
The resistance to aggressive media should be individually tested for your application. Further details on request. Further cable lengths on request.

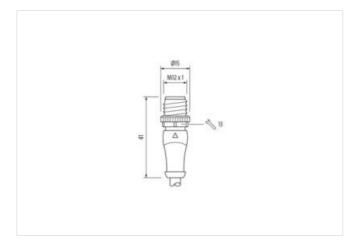
Link to Product

Illustration





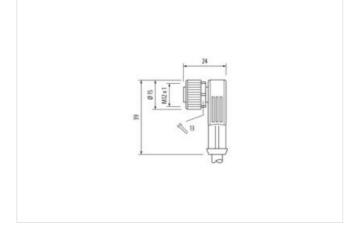






stay connected





Product may differ from Image



Cable length





0,2 m





ŭ	
Side 1	
Tightening torque	0,6 Nm
Mounting method	inserted, screwed
Family construction form	M12
Thread	M12 x 1
suitable for corrugated tube (internal Ø)	10 mm
Material	PUR
Width across flats	SW13
Degree of protection (EN IEC 60529)	IP65, IP66K, IP67
Side 2	
Tightening torque	0,6 Nm
Mounting method	inserted, screwed
Family construction form	M12
Thread	M12 x 1
suitable for corrugated tube (internal Ø)	10 mm
Material	PUR
Width across flats	SW13
Commercial data	
ECLASS-6.0	27279218
ECLASS-6.1	27279218
ECLASS-7.0	27279218
ECLASS-8.0	27279218
ECLASS-9.0	27060311
ECLASS-10.1	27060311
ECLASS-11.1	27060311
ECLASS-12.0	27060311
ETIM-5.0	EC001855
customs tariff number	85444290
GTIN	4048879555814
Packaging unit	1
Electrical data Supply	



stay connected

Operating voltage DC	24 V
Operating voltage DC min.	18 V
Operating voltage DC max.	30 V
Operating voltage DC max. (UL-listed)	30 V
Current operating per contact max.	4 A
Diagnostics	
Status indication LED	green, yellow
Installation Connection	
Mounting set	M12 x 1
Device protection Electrical	
Additional condition protection degree	inserted, screwed
Pollution Degree	3
Rated surge voltage	0,8 kV
Material group (IEC 60664-1)	l l
Mechanical data Material data	
·	Niekalad
Coating locking	Nickeled
Coating of fitting Locking material	nickel plated Zinc die-casting
Material screw connection	Zinc die-casting Zinc die-casting
	zinc die-casting
Mechanical data Mounting data	
Mounting method	inserted, screwed, Shaking protection
Environmental characteristics Climatic	
Operating temperature min.	-25 °C
Operating temperature max.	85 °C
Additional condition temperature range	depending on cable quality
Conformity	
Product standard	DIN EN 61076-2-101 (M12)
Cable	
Cable identification	
	223
Cable Type	223 2 (PUR/PVC)
Cable Type Approval (cable)	
	2 (PUR/PVC)
Approval (cable)	2 (PUR/PVC) UL (AWM-Style 20549/1731), CSA; CE conform
Approval (cable) Cable weight [g/m]	2 (PUR/PVC) UL (AWM-Style 20549/1731), CSA; CE conform 35,97 g
Approval (cable) Cable weight [g/m] Material wire	2 (PUR/PVC) UL (AWM-Style 20549/1731), CSA; CE conform 35,97 g Cu wire, bare
Approval (cable) Cable weight [g/m] Material wire Resistor (core)	2 (PUR/PVC) UL (AWM-Style 20549/1731), CSA; CE conform 35,97 g Cu wire, bare max. 57 Ω/km (20 °C)
Approval (cable) Cable weight [g/m] Material wire Resistor (core) Single wire Ø (core) Construction (core) Diameter (core)	2 (PUR/PVC) UL (AWM-Style 20549/1731), CSA; CE conform 35,97 g Cu wire, bare max. 57 Ω/km (20 °C) 0.1 mm
Approval (cable) Cable weight [g/m] Material wire Resistor (core) Single wire Ø (core) Construction (core)	2 (PUR/PVC) UL (AWM-Style 20549/1731), CSA; CE conform 35,97 g Cu wire, bare max. 57 Ω/km (20 °C) 0.1 mm 42× 0.1 mm (multi-strand wire class 6)
Approval (cable) Cable weight [g/m] Material wire Resistor (core) Single wire Ø (core) Construction (core) Diameter (core) AWG Material wire isolation	2 (PUR/PVC) UL (AWM-Style 20549/1731), CSA; CE conform 35,97 g Cu wire, bare max. 57 Ω/km (20 °C) 0.1 mm 42× 0.1 mm (multi-strand wire class 6) 3× 0.34 mm² similar to AWG 22 PVC
Approval (cable) Cable weight [g/m] Material wire Resistor (core) Single wire Ø (core) Construction (core) Diameter (core) AWG Material wire isolation Material property wire insulation	2 (PUR/PVC) UL (AWM-Style 20549/1731), CSA; CE conform 35,97 g Cu wire, bare max. 57 Ω/km (20 °C) 0.1 mm 42× 0.1 mm (multi-strand wire class 6) 3× 0.34 mm² similar to AWG 22
Approval (cable) Cable weight [g/m] Material wire Resistor (core) Single wire Ø (core) Construction (core) Diameter (core) AWG Material wire isolation	2 (PUR/PVC) UL (AWM-Style 20549/1731), CSA; CE conform 35,97 g Cu wire, bare max. 57 Ω/km (20 °C) 0.1 mm 42× 0.1 mm (multi-strand wire class 6) 3× 0.34 mm² similar to AWG 22 PVC
Approval (cable) Cable weight [g/m] Material wire Resistor (core) Single wire Ø (core) Construction (core) Diameter (core) AWG Material wire isolation Material property wire insulation	2 (PUR/PVC) UL (AWM-Style 20549/1731), CSA; CE conform 35,97 g Cu wire, bare max. 57 Ω/km (20 °C) 0.1 mm 42× 0.1 mm (multi-strand wire class 6) 3× 0.34 mm² similar to AWG 22 PVC CFC-, cadmium-, silicone- and lead-free
Approval (cable) Cable weight [g/m] Material wire Resistor (core) Single wire Ø (core) Construction (core) Diameter (core) AWG Material wire isolation Material property wire insulation Shore hardness wire isolation Wire-Ø incl. isolation Color/numbering of wires	2 (PUR/PVC) UL (AWM-Style 20549/1731), CSA; CE conform 35,97 g Cu wire, bare max. 57 Ω/km (20 °C) 0.1 mm 42× 0.1 mm (multi-strand wire class 6) 3× 0.34 mm² similar to AWG 22 PVC CFC-, cadmium-, silicone- and lead-free 43 ±5 D
Approval (cable) Cable weight [g/m] Material wire Resistor (core) Single wire Ø (core) Construction (core) Diameter (core) AWG Material wire isolation Material property wire insulation Shore hardness wire isolation Wire-Ø incl. isolation Color/numbering of wires Stranding combination	2 (PUR/PVC) UL (AWM-Style 20549/1731), CSA; CE conform 35,97 g Cu wire, bare max. 57 Ω/km (20 °C) 0.1 mm 42× 0.1 mm (multi-strand wire class 6) 3× 0.34 mm² similar to AWG 22 PVC CFC-, cadmium-, silicone- and lead-free 43 ±5 D 1.25 mm ±5%
Approval (cable) Cable weight [g/m] Material wire Resistor (core) Single wire Ø (core) Construction (core) Diameter (core) AWG Material wire isolation Material property wire insulation Shore hardness wire isolation Wire-Ø incl. isolation Color/numbering of wires Stranding combination Shield	2 (PUR/PVC) UL (AWM-Style 20549/1731), CSA; CE conform 35,97 g Cu wire, bare max. 57 Ω/km (20 °C) 0.1 mm 42× 0.1 mm (multi-strand wire class 6) 3× 0.34 mm² similar to AWG 22 PVC CFC-, cadmium-, silicone- and lead-free 43 ±5 D 1.25 mm ±5% br, bk, bl 3 wires twisted no
Approval (cable) Cable weight [g/m] Material wire Resistor (core) Single wire Ø (core) Construction (core) Diameter (core) AWG Material wire isolation Material property wire insulation Shore hardness wire isolation Wire-Ø incl. isolation Color/numbering of wires Stranding combination	2 (PUR/PVC) UL (AWM-Style 20549/1731), CSA; CE conform 35,97 g Cu wire, bare max. 57 Ω/km (20 °C) 0.1 mm 42× 0.1 mm (multi-strand wire class 6) 3× 0.34 mm² similar to AWG 22 PVC CFC-, cadmium-, silicone- and lead-free 43 ±5 D 1.25 mm ±5% br, bk, bl 3 wires twisted no PUR/PVC
Approval (cable) Cable weight [g/m] Material wire Resistor (core) Single wire Ø (core) Construction (core) Diameter (core) AWG Material wire isolation Material property wire insulation Shore hardness wire isolation Wire-Ø incl. isolation Color/numbering of wires Stranding combination Shield Material property (jacket)	2 (PUR/PVC) UL (AWM-Style 20549/1731), CSA; CE conform 35,97 g Cu wire, bare max. 57 Ω/km (20 °C) 0.1 mm 42× 0.1 mm (multi-strand wire class 6) 3× 0.34 mm² similar to AWG 22 PVC CFC-, cadmium-, silicone- and lead-free 43 ±5 D 1.25 mm ±5% br, bk, bl 3 wires twisted no PUR/PVC CFC-, halogen-, cadmium-, silicone- and lead-free, matt, low-adhesion, machine easy to process, abrasion-resistant, hydrolysis and microbial resistant
Approval (cable) Cable weight [g/m] Material wire Resistor (core) Single wire Ø (core) Construction (core) Diameter (core) AWG Material wire isolation Material property wire insulation Shore hardness wire isolation Wire-Ø incl. isolation Color/numbering of wires Stranding combination Shield Material property (jacket) Material property (jacket)	2 (PUR/PVC) UL (AWM-Style 20549/1731), CSA; CE conform 35,97 g Cu wire, bare max. 57 Ω/km (20 °C) 0.1 mm 42× 0.1 mm (multi-strand wire class 6) 3× 0.34 mm² similar to AWG 22 PVC CFC-, cadmium-, silicone- and lead-free 43 ±5 D 1.25 mm ±5% br, bk, bl 3 wires twisted no PUR/PVC CFC-, halogen-, cadmium-, silicone- and lead-free, matt, low-adhesion, machine easy to process, abrasion-resistant, hydrolysis and microbial resistant 80 ±5 A (PVC-under jacket); 85 ±5 A (PUR-jacket)
Approval (cable) Cable weight [g/m] Material wire Resistor (core) Single wire Ø (core) Construction (core) Diameter (core) AWG Material wire isolation Material property wire insulation Shore hardness wire isolation Wire-Ø incl. isolation Color/numbering of wires Stranding combination Shield Material property (jacket)	2 (PUR/PVC) UL (AWM-Style 20549/1731), CSA; CE conform 35,97 g Cu wire, bare max. 57 Ω/km (20 °C) 0.1 mm 42× 0.1 mm (multi-strand wire class 6) 3× 0.34 mm² similar to AWG 22 PVC CFC-, cadmium-, silicone- and lead-free 43 ±5 D 1.25 mm ±5% br, bk, bl 3 wires twisted no PUR/PVC CFC-, halogen-, cadmium-, silicone- and lead-free, matt, low-adhesion, machine easy to process, abrasion-resistant, hydrolysis and microbial resistant



chemical resistance	good resistance to oil, gasoline and chemicals
Nominal voltage	UL 300 V AC
Test voltage	2000 V AC
Current load capacity	to DIN VDE 0298-4
Temperature range (fixed)	-30+80 °C
Temperature range (mobile)	-5+80 °C
Bending radius (fixed)	10× outer Ø
Bending radius (dynamic)	15× outer Ø
No. of bending cycles (C-track)	max. 2 Mio. (25 °C)
Travel speed (C-track)	max. 3.3 m/s
Acceleration (C-track)	max. 5 m/s²