

### M12 male 0° / M12 female 90° A-cod. LED

PUR 3x0.34 ye UL/CSA 7m

## **⚠ NOTICE ⚠** PRODUCT IS DISCONTINUED. PLEASE HAVE A LOOK AT THE ALTERNATIVE PRODUCTS.

Male straight - female 90°

M12 - M12, 3-pole

2× LED (PNP), (NPN) on request

Art-No. 7005 - M12 Lite - (plastic hexagonal screw) on request

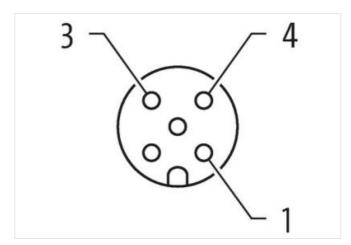
Plastic housings with good resistance against chemicals and oils.

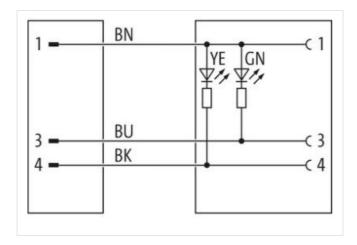
The resistance to aggressive media should be individually tested for your application. Further details on request. Further cable lengths on request.

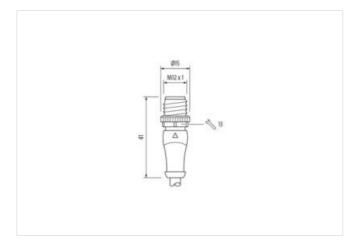
### **Link to Product**

#### Illustration





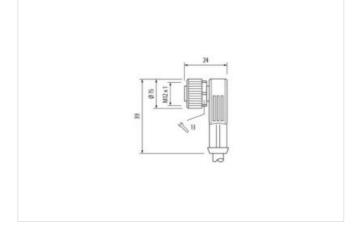






# stay connected





Product may differ from Image











Cable length	7 m
Side 1	
Tightening torque	0,6 Nm
Mounting method	inserted, screwed
Family construction form	M12
Thread	M12 x 1
suitable for corrugated tube (internal Ø)	10 mm
Material	PUR
Width across flats	SW13
Degree of protection (EN IEC 60529)	IP65, IP66K, IP67
Side 2	
Tightening torque	0,6 Nm
Mounting method	inserted, screwed
Family construction form	M12
Thread	M12 x 1
suitable for corrugated tube (internal Ø)	10 mm
Material	PUR
Width across flats	SW13
Commercial data	
ECLASS-6.0	27279218
ECLASS-6.1	27279218
ECLASS-7.0	27279218
ECLASS-8.0	27279218
ECLASS-9.0	27060311
ECLASS-10.1	27060311
ECLASS-11.1	27060311
ECLASS-12.0	27060311
ETIM-5.0	EC001855
customs tariff number	85444290
GTIN	4048879555937
Packaging unit	1
Electrical data   Supply	



stay connected

Operating voltage DC	24 V
Operating voltage DC min.	18 V
Operating voltage DC max.	30 V
Operating voltage DC max. (UL-listed)	30 V
Current operating per contact max.	4 A
Diagnostics	
Status indication LED	green, yellow
Installation   Connection	
Mounting set	M12 x 1
Device protection   Electrical	
	incerted coround
Additional condition protection degree  Pollution Degree	inserted, screwed 3
Rated surge voltage	0.8 kV
Material group (IEC 60664-1)	I I
	•
Mechanical data   Material data	
Coating locking	Nickeled State of the state of
Coating of fitting	nickel plated
Locking material  Material screw connection	Zinc die-casting  Zinc die-casting
	Zinc die-casting
Mechanical data   Mounting data	
Mounting method	inserted, screwed, Shaking protection
Environmental characteristics   Climatic	
Operating temperature min.	-25 °C
Operating temperature max.	85 °C
Additional condition temperature range	depending on cable quality
Conformity	
Product standard	DIN EN 61076-2-101 (M12)
Cable	
0.11 :11 :15 :15	
Cable identification	023
	023 2 (PUR/PVC)
Cable identification  Cable Type  Approval (cable)	
Cable Type	2 (PUR/PVC)
Cable Type Approval (cable)	2 (PUR/PVC) UL (AWM-Style 20549/1731), CSA; CE conform
Cable Type Approval (cable) Cable weight [g/m]	2 (PUR/PVC)  UL (AWM-Style 20549/1731), CSA; CE conform  35,97 g
Cable Type Approval (cable) Cable weight [g/m] Material wire	2 (PUR/PVC)  UL (AWM-Style 20549/1731), CSA; CE conform  35,97 g  Cu wire, bare
Cable Type Approval (cable) Cable weight [g/m] Material wire Resistor (core)	2 (PUR/PVC)  UL (AWM-Style 20549/1731), CSA; CE conform  35,97 g  Cu wire, bare  max. 57 Ω/km (20 °C)
Cable Type Approval (cable) Cable weight [g/m] Material wire Resistor (core) Single wire Ø (core) Construction (core) Diameter (core)	2 (PUR/PVC)  UL (AWM-Style 20549/1731), CSA; CE conform  35,97 g  Cu wire, bare  max. 57 Ω/km (20 °C)  0.1 mm
Cable Type Approval (cable) Cable weight [g/m] Material wire Resistor (core) Single wire Ø (core) Construction (core) Diameter (core) AWG	2 (PUR/PVC)  UL (AWM-Style 20549/1731), CSA; CE conform  35,97 g  Cu wire, bare  max. 57 Ω/km (20 °C)  0.1 mm  42× 0.1 mm (multi-strand wire class 6)  3× 0.34 mm²  similar to AWG 22
Cable Type Approval (cable) Cable weight [g/m] Material wire Resistor (core) Single wire Ø (core) Construction (core) Diameter (core) AWG Material wire isolation	2 (PUR/PVC)  UL (AWM-Style 20549/1731), CSA; CE conform  35,97 g  Cu wire, bare  max. 57 Ω/km (20 °C)  0.1 mm  42× 0.1 mm (multi-strand wire class 6)  3× 0.34 mm²  similar to AWG 22  PVC
Cable Type Approval (cable) Cable weight [g/m] Material wire Resistor (core) Single wire Ø (core) Construction (core) Diameter (core) AWG Material wire isolation Material property wire insulation	2 (PUR/PVC)  UL (AWM-Style 20549/1731), CSA; CE conform  35,97 g  Cu wire, bare  max. 57 Ω/km (20 °C)  0.1 mm  42× 0.1 mm (multi-strand wire class 6)  3× 0.34 mm²  similar to AWG 22  PVC  CFC-, cadmium-, silicone- and lead-free
Cable Type Approval (cable) Cable weight [g/m] Material wire Resistor (core) Single wire Ø (core) Construction (core) Diameter (core) AWG Material wire isolation Material property wire insulation Shore hardness wire isolation	2 (PUR/PVC)  UL (AWM-Style 20549/1731), CSA; CE conform  35,97 g  Cu wire, bare  max. 57 Ω/km (20 °C)  0.1 mm  42× 0.1 mm (multi-strand wire class 6)  3× 0.34 mm²  similar to AWG 22  PVC  CFC-, cadmium-, silicone- and lead-free  43 ±5 D
Cable Type Approval (cable) Cable weight [g/m] Material wire Resistor (core) Single wire Ø (core) Construction (core) Diameter (core) AWG Material wire isolation Material property wire insulation Shore hardness wire isolation Wire-Ø incl. isolation	2 (PUR/PVC)  UL (AWM-Style 20549/1731), CSA; CE conform  35,97 g  Cu wire, bare  max. 57 Ω/km (20 °C)  0.1 mm  42× 0.1 mm (multi-strand wire class 6)  3× 0.34 mm²  similar to AWG 22  PVC  CFC-, cadmium-, silicone- and lead-free  43 ±5 D  1.25 mm ±5%
Cable Type Approval (cable) Cable weight [g/m] Material wire Resistor (core) Single wire Ø (core) Construction (core) Diameter (core) AWG Material wire isolation Material property wire insulation Shore hardness wire isolation Wire-Ø incl. isolation Color/numbering of wires	2 (PUR/PVC)  UL (AWM-Style 20549/1731), CSA; CE conform  35,97 g  Cu wire, bare  max. 57 Ω/km (20 °C)  0.1 mm  42× 0.1 mm (multi-strand wire class 6)  3× 0.34 mm²  similar to AWG 22  PVC  CFC-, cadmium-, silicone- and lead-free  43 ±5 D  1.25 mm ±5%  br, bk, bl
Cable Type Approval (cable) Cable weight [g/m] Material wire Resistor (core) Single wire Ø (core) Construction (core) Diameter (core) AWG Material wire isolation Material property wire insulation Shore hardness wire isolation Wire-Ø incl. isolation Color/numbering of wires Stranding combination	2 (PUR/PVC)  UL (AWM-Style 20549/1731), CSA; CE conform  35,97 g  Cu wire, bare  max. 57 Ω/km (20 °C)  0.1 mm  42× 0.1 mm (multi-strand wire class 6)  3× 0.34 mm²  similar to AWG 22  PVC  CFC-, cadmium-, silicone- and lead-free  43 ±5 D  1.25 mm ±5%  br, bk, bl  3 wires twisted
Cable Type Approval (cable) Cable weight [g/m] Material wire Resistor (core) Single wire Ø (core) Construction (core) Diameter (core) AWG Material wire isolation Material property wire insulation Shore hardness wire isolation Wire-Ø incl. isolation Color/numbering of wires Stranding combination Shield	2 (PUR/PVC)  UL (AWM-Style 20549/1731), CSA; CE conform  35,97 g  Cu wire, bare  max. 57 Ω/km (20 °C)  0.1 mm  42× 0.1 mm (multi-strand wire class 6)  3× 0.34 mm²  similar to AWG 22  PVC  CFC-, cadmium-, silicone- and lead-free  43 ±5 D  1.25 mm ±5%  br, bk, bl  3 wires twisted  no
Cable Type Approval (cable) Cable weight [g/m] Material wire Resistor (core) Single wire Ø (core) Construction (core) Diameter (core) AWG Material wire isolation Material property wire insulation Shore hardness wire isolation Wire-Ø incl. isolation Color/numbering of wires Stranding combination	2 (PUR/PVC)  UL (AWM-Style 20549/1731), CSA; CE conform  35,97 g  Cu wire, bare  max. 57 Ω/km (20 °C)  0.1 mm  42× 0.1 mm (multi-strand wire class 6)  3× 0.34 mm²  similar to AWG 22  PVC  CFC-, cadmium-, silicone- and lead-free  43 ±5 D  1.25 mm ±5%  br, bk, bl  3 wires twisted  no  PUR/PVC
Cable Type Approval (cable) Cable weight [g/m] Material wire Resistor (core) Single wire Ø (core) Construction (core) Diameter (core) AWG Material wire isolation Material property wire insulation Shore hardness wire isolation Wire-Ø incl. isolation Color/numbering of wires Stranding combination Shield Material property (jacket)	2 (PUR/PVC)  UL (AWM-Style 20549/1731), CSA; CE conform  35,97 g  Cu wire, bare  max. 57 Ω/km (20 °C)  0.1 mm  42× 0.1 mm (multi-strand wire class 6)  3× 0.34 mm²  similar to AWG 22  PVC  CFC-, cadmium-, silicone- and lead-free  43 ±5 D  1.25 mm ±5%  br, bk, bl  3 wires twisted  no  PUR/PVC  CFC-, halogen-, cadmium-, silicone- and lead-free, matt, low-adhesion, machine easy to process, abrasion-resistant, hydrolysis and microbial resistant
Cable Type Approval (cable) Cable weight [g/m] Material wire Resistor (core) Single wire Ø (core) Construction (core) Diameter (core) AWG Material wire isolation Material property wire insulation Shore hardness wire isolation Wire-Ø incl. isolation Color/numbering of wires Stranding combination Shield Material property (jacket) Material property (jacket)	2 (PUR/PVC)  UL (AWM-Style 20549/1731), CSA; CE conform  35,97 g  Cu wire, bare  max. 57 Ω/km (20 °C)  0.1 mm  42× 0.1 mm (multi-strand wire class 6)  3× 0.34 mm²  similar to AWG 22  PVC  CFC-, cadmium-, silicone- and lead-free  43 ±5 D  1.25 mm ±5%  br, bk, bl  3 wires twisted  no  PUR/PVC  CFC-, halogen-, cadmium-, silicone- and lead-free, matt, low-adhesion, machine easy to process, abrasion-resistant, hydrolysis and microbial resistant  80 ±5 A (PVC-under jacket); 85 ±5 A (PUR-jacket)
Cable Type Approval (cable) Cable weight [g/m] Material wire Resistor (core) Single wire Ø (core) Construction (core) Diameter (core) AWG Material wire isolation Material property wire insulation Shore hardness wire isolation Wire-Ø incl. isolation Color/numbering of wires Stranding combination Shield Material property (jacket)	2 (PUR/PVC)  UL (AWM-Style 20549/1731), CSA; CE conform  35,97 g  Cu wire, bare  max. 57 Ω/km (20 °C)  0.1 mm  42× 0.1 mm (multi-strand wire class 6)  3× 0.34 mm²  similar to AWG 22  PVC  CFC-, cadmium-, silicone- and lead-free  43 ±5 D  1.25 mm ±5%  br, bk, bl  3 wires twisted  no  PUR/PVC  CFC-, halogen-, cadmium-, silicone- and lead-free, matt, low-adhesion, machine easy to process, abrasion-resistant, hydrolysis and microbial resistant



chemical resistance	good resistance to oil, gasoline and chemicals
Nominal voltage	UL 300 V AC
Test voltage	2000 V AC
Current load capacity	to DIN VDE 0298-4
Temperature range (fixed)	-30+80 °C
Temperature range (mobile)	-5+80 °C
Bending radius (fixed)	10× outer Ø
Bending radius (dynamic)	15× outer Ø
No. of bending cycles (C-track)	max. 2 Mio. (25 °C)
Travel speed (C-track)	max. 3.3 m/s
Acceleration (C-track)	max. 5 m/s²