

## M12 male 90° / M12 female 90° A-cod.

PUR 3x0.34 ye UL/CSA+drag ch. 6.3m

Male 90° – female 90° M12 – M12, 3-pole bridged

Art-No. 7005 - M12 Lite - (plastic hexagonal screw) on request

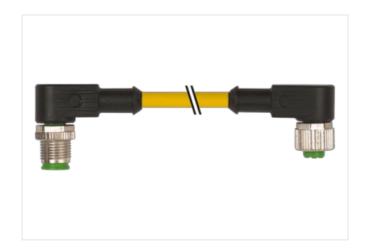
Plastic housings with good resistance against chemicals and oils.

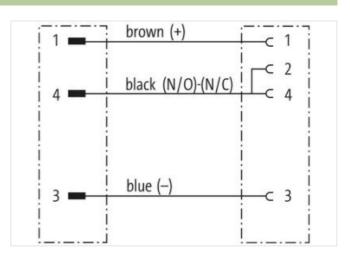
The resistance to aggressive media should be individually tested for your application. Further details on request.

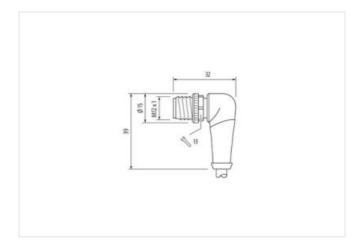
Further cable lengths on request.

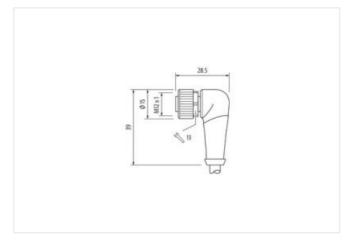
## **Link to Product**

## Illustration

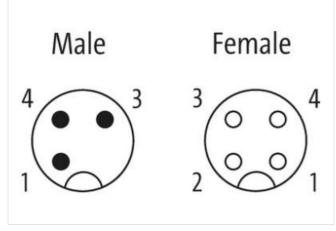












Product may differ from Image



Cable length





6,3 m







<u> </u>	
Side 1	
Tightening torque	0,6 Nm
Mounting method	inserted, screwed
Family construction form	M12
Thread	M12 x 1
suitable for corrugated tube (internal Ø)	10 mm
Coding	A
Material	PUR
Width across flats	SW13
Degree of protection (EN IEC 60529)	IP66K, IP67
Side 2	
Tightening torque	0,6 Nm
Mounting method	inserted, screwed
Family construction form	M12
Thread	M12 x 1
suitable for corrugated tube (internal $\emptyset$ )	10 mm
Coding	A
Material	PUR
Width across flats	SW13
Degree of protection (EN IEC 60529)	IP66K, IP67
Commercial data	
ECLASS-6.0	27061801
ECLASS-7.0	27061801
ECLASS-8.0	27061801
ECLASS-9.0	27061801
ECLASS-10.1	27060311
ECLASS-11.1	27060311
ECLASS-12.0	27060311
ETIM-5.0	EC001855
customs tariff number	85444290
GTIN	4048879741309
Packaging unit	1

The information in this Product-PDF has been compiled with the utmost care. Liability for the correctness completeness and topicality of the information is restricted to gross negligence. Version: 2024-04-25



stay connected

250 V
250 V
30 V
30 V
4 A
M12 x 1
inserted, screwed
3
I
Nickeled
nickel plated
Zinc die-casting
Zinc die-casting
inserted, screwed, Shaking protection
moorted, coroned, criating protection
05.00
-25 °C
85 °C depending on cable quality
depending on cable quality
DIN EN 04070 0 404 (M40)
DIN EN 61076-2-101 (M12)
033
3
yellow
cURus
1
3 wires twisted
brown, black, blue
10 Mio. @ 25 °C
29,7 g/m
PUR
90 ± 5 Shore A
lead-free, cadmium-free, CFC-free, halogen-free, silicone-free
4,1 mm
4,1 mm ± 5 %
4,1 mm ± 5 % PP
4,1 mm ± 5 % PP
4,1 mm ± 5 % PP 3 1,25 mm
4,1 mm ± 5 % PP 3 1,25 mm ± 5 %
4,1 mm  ± 5 %  PP  3  1,25 mm  ± 5 %  70 ± 5 Shore D
4,1 mm  ± 5 %  PP  3  1,25 mm  ± 5 %  70 ± 5 Shore D  lead-free, cadmium-free, CFC-free, halogen-free, silicone-free
4,1 mm  ± 5 %  PP  3  1,25 mm  ± 5 %  70 ± 5 Shore D  lead-free, cadmium-free, CFC-free, halogen-free, silicone-free  42
4,1 mm  ± 5 %  PP  3  1,25 mm  ± 5 %  70 ± 5 Shore D  lead-free, cadmium-free, CFC-free, halogen-free  42  0,1 mm
4,1 mm  ± 5 %  PP  3  1,25 mm  ± 5 %  70 ± 5 Shore D  lead-free, cadmium-free, CFC-free, halogen-free  42  0,1 mm  0,34 mm²
4,1 mm  ± 5 %  PP  3  1,25 mm  ± 5 %  70 ± 5 Shore D  lead-free, cadmium-free, CFC-free, halogen-free  42  0,1 mm



stay	connected

Traversing distance (C-track)	10 m @ 25 °C   horizontal
Current load capacity (standard)	to DIN VDE 0298-4
Current load capacity min. wire	6 A
Electrical resistance line constant wire	57 Ω/km @ 20 °C
Nominal voltage power AC max.	300 V
Power frequency withstand voltage power (wire - jacket)	2,5 kV @ 60 s
AC withstand voltage power (wire - wire)	2,5 kV @ 60 s
Min. operating temperature (static)	-40 °C
Max. operating temperature (fixed)	80 °C / 90 °C @ 10000 h Operation
Operating temperature min. (dynamic)	-25 °C
Operating temperature max. (dynamic)	80 °C / 90 °C @ 10000 h Operation
Flame resistance	UL 1581 § 1090   IEC 60332-2-2   UL 1581 § 1100 FT2
chemical resistance	Good, application-related testing
Gasoline resistance	Good, application-related testing
Oil resistance	Good, application-related testing   DIN EN 60811-404
Bending radius (fixed)	5 x Outer diameter
Bending radius (dynamic)	10 x Outer diameter
No. of torsion cycles	2 Mio.
Torsion speed	35 cycles/min
Torsion stress	± 180 °/m