

## M12 male 90° / M12 female 0° A-cod.

PVC 4x0.34 gy UL/CSA 6m

Male 90° – female straight

M12 - M12, 4-pole

Art-No. 7005 - M12 Lite - (plastic hexagonal screw) on request


Plastic housings with good resistance against chemicals and oils.

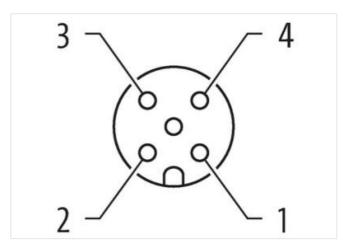
The resistance to aggressive media should be individually tested for your application. Further details on request.

Further cable lengths on request.

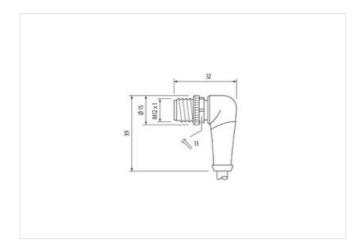
## **Link to Product**

## Illustration





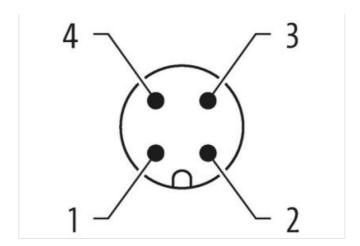






stay connected





Product may differ from Image



Cable length





6 m







Cable length	• ···
Side 1	
Tightening torque	0,6 Nm
Mounting method	inserted, screwed
Family construction form	M12
Thread	M12 x 1
suitable for corrugated tube (internal Ø)	10 mm
Coding	A
Material	PUR
Width across flats	SW13
Degree of protection (EN IEC 60529)	IP66K, IP67
Side 2	
Tightening torque	0,6 Nm
Mounting method	inserted, screwed
Family construction form	M12
Thread	M12 x 1
suitable for corrugated tube (internal Ø)	10 mm
Coding	A
Material	PUR
Width across flats	SW13
Degree of protection (EN IEC 60529)	IP66K, IP67
Commercial data	
ECLASS-6.0	27279218
ECLASS-7.0	27279218
ECLASS-8.0	27279218
ECLASS-9.0	27060311
ECLASS-10.1	27060311
ECLASS-11.1	27060311
ECLASS-12.0	27060311
ETIM-5.0	EC001855
customs tariff number	85444290
GTIN	4048879174671
Packaging unit	1

The information in this Product-PDF has been compiled with the utmost care. Liability for the correctness completeness and topicality of the information is restricted to gross negligence. Version: 2024-05-18



stay connected

Operating voltage AC max.	250 V
Operating voltage DC max.	250 V
Operating voltage AC (UL-listed)	30 V
Operating voltage DC (UL-listed)	30 V
Current operating per contact max.	4 A
Installation   Connection	
·	****
Mounting set	M12 x 1
Device protection   Electrical	
Additional condition protection degree	inserted, screwed
Pollution Degree	3
Material group (IEC 60664-1)	I
Mechanical data   Material data	
Coating locking	Nickeled
Coating of fitting	nickel plated
ocking material	Zinc die-casting
Material screw connection	Zinc die-casting
Mechanical data   Mounting data	
Mounting method	inserted, screwed, Shaking protection
-	
Environmental characteristics   Climatic	
Operating temperature min.	-25 °C
Operating temperature max.	85 °C
Additional condition temperature range	depending on cable quality
Important installation notes	
Note on strain relief	Protect the connectors by suitable measures from mechanical loads, e.g. by the usage of cable ties.
Note on bending radius	<b>Attention:</b> Observe the permissible bending radii when laying cables, as the IP protection class can be endangered by excessive bending forces.
Conformity	
Product standard	DIN EN 61076-2-101 (M12)
Installation   Cable	
Cable identification	214
Cable Type	1
lacket Color	·
Type of Certificate	gray
Amount stranding	1
Stranding	4 wires twisted
vire arrangement	brown, black, blue, white
Cable weigth	40,7 g/m
Material jacket	PVC
Shore hardness jacket	85 ± 5 Shore A
	lead-free cadmium-free CEC-free silicone-free
reedom from ingredients (jacket)	lead-free, cadmium-free, CFC-free, silicone-free 5 mm
Freedom from ingredients (jacket)  Outer-diameter (jacket)	5 mm
Freedom from ingredients (jacket)  Duter-diameter (jacket)  Folerance outer diameter (sheath)	5 mm ± 5 %
Freedom from ingredients (jacket)  Duter-diameter (jacket)  Folerance outer diameter (sheath)  Material wire insulation	5 mm ± 5 % PVC
Preedom from ingredients (jacket)  Outer-diameter (jacket)  Folerance outer diameter (sheath)  Material wire insulation  Amount wires	5 mm ± 5 % PVC 4
Preedom from ingredients (jacket)  Duter-diameter (jacket)  Folerance outer diameter (sheath)  Material wire insulation  Amount wires  Duter diameter insulation	5 mm ± 5 % PVC 4 1,25 mm
Preedom from ingredients (jacket)  Duter-diameter (jacket)  Folerance outer diameter (sheath)  Material wire insulation  Amount wires  Duter diameter insulation  Duter diameter tolerance core insulation	5 mm ± 5 % PVC 4 1,25 mm ± 5 %
Preedom from ingredients (jacket)  Outer-diameter (jacket)  Folerance outer diameter (sheath)  Material wire insulation  Amount wires  Outer diameter insulation  Outer diameter tolerance core insulation  Shore hardness wire insulation	5 mm ± 5 % PVC 4 1,25 mm ± 5 % 45 ± 5 Shore D
Preedom from ingredients (jacket)  Duter-diameter (jacket)  Folerance outer diameter (sheath)  Material wire insulation  Amount wires  Duter diameter insulation  Duter diameter tolerance core insulation	5 mm ± 5 % PVC 4 1,25 mm ± 5 %



Diameter of single wires	0,15 mm
Conductor crosssection (wire)	0,34 mm²
Material conductor wire	Stranded copper wire, bare
Conductor type (wire)	Strand class 5
Nominal voltage AC max.	300 V
Current load capacity (standard)	to DIN VDE 0298-4
Current load capacity min. wire	4,8 A
Electrical resistance line constant wire	57 Ω/km @ 20 °C
AC withstand voltage (wire - wire)	2 kV @ 60 s
Power frequency withstand voltage (wire - jacket)	2 kV @ 60 s
Min. operating temperature (static)	-30 °C
Max. operating temperature (fixed)	80 °C
Operating temperature min. (dynamic)	-5 °C
Operating temperature max. (dynamic)	80 °C
Flame resistance	UL 1581 § 1100 FT2   IEC 60332-2-2   UL 1581 § 1090
chemical resistance	Good, application-related testing
Gasoline resistance	Good, application-related testing
Oil resistance	Good, application-related testing   DIN EN 60811-404
Bending radius (fixed)	5 x Outer diameter
Bending radius (dynamic)	10 x Outer diameter