

M12 male 0° / M12 female 0° A-cod.

PUR 5x0.34 bk UL/CSA 2m

⚠ NOTICE ⚠ PRODUCT IS DISCONTINUED. PLEASE HAVE A LOOK AT THE ALTERNATIVE PRODUCTS.

Male straight – female straight M12 – M12, 5-pole

A-coded

Art-No. 7005 - M12 Lite - (plastic hexagonal screw) on request

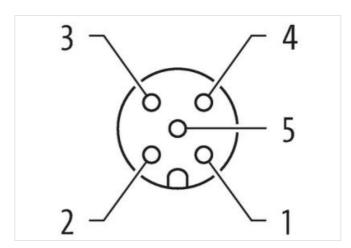
Plastic housings with good resistance against chemicals and oils.

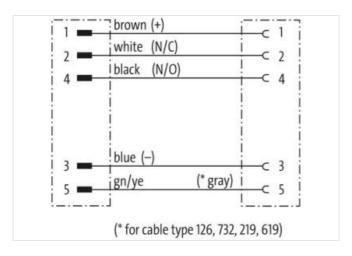
The resistance to aggressive media should be individually tested for your application. Further details on request. Further cable lengths on request.

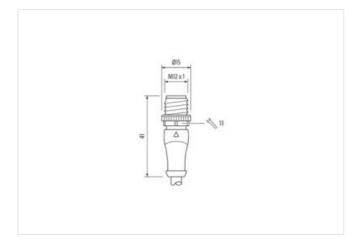
Link to Product

Illustration





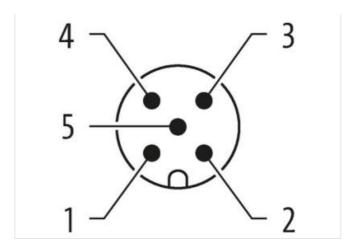






stay connected





Product may differ from Image













Cable length	2 m
Side 1	
Tightening torque	0,6 Nm
Mounting method	inserted, screwed
Family construction form	M12
Thread	M12 x 1
suitable for corrugated tube (internal Ø)	10 mm
Cable outlet	straight
Coding	A
Material	PUR
No. of poles	5
Width across flats	SW13
Degree of protection (EN IEC 60529)	IP65, IP66K, IP67
Side 2	
Tightening torque	0,6 Nm
Mounting method	inserted, screwed
Family construction form	M12
Thread	M12 x 1
suitable for corrugated tube (internal \emptyset)	10 mm
Cable outlet	straight
Coding	A
Material	PUR
No. of poles	5
Width across flats	SW13
Degree of protection (EN IEC 60529)	IP65, IP66K, IP67
Commercial data	
ECLASS-6.0	27279218
ECLASS-6.1	27279218
ECLASS-7.0	27279218
ECLASS-8.0	27279218
ECLASS-9.0	27060311
ECLASS-10.1	27060311



stay connected

ECLASS-11.1	27060311
ECLASS-12.0	27060311
ETIM-5.0	EC001855
customs tariff number	85444290
GTIN	4048879181693
Packaging unit	1
Electrical data Supply	
	125 V
Operating voltage AC max. Operating voltage DC max.	
	125 V
Operating voltage AC (UL-listed)	30 V 30 V
Operating voltage DC (UL-listed)	4 A
Current operating per contact max.	4 A
Installation Connection	
Mounting set	M12 x 1
Device protection Electrical	
Degree of protection (EN IEC 60529)	IP65, IP67, IP66K
Additional condition protection degree	inserted, screwed
Pollution Degree	3
Rated surge voltage	1,5 kV
Material group (IEC 60664-1)	
Mechanical data Material data	
Coating locking	Nickeled
Coating of fitting	nickel plated
Locking material	Zinc die-casting
Material screw connection	Zinc die-casting
Mechanical data Mounting data	
Mounting method	inserted, screwed, Shaking protection
Environmental characteristics Climatic	
Operating temperature min.	-25 °C
Operating temperature max.	85 °C
Additional condition temperature range	depending on cable quality
Important installation notes	
• • • • • • • • • • • • • • • • • • • •	
Note on strain relief	Protect the connectors by suitable measures from mechanical loads, a.g. by the usage of cable ties
Note on strain relief	Protect the connectors by suitable measures from mechanical loads, e.g. by the usage of cable ties. Attention: Observe the permissible bending radii when laving cables, as the IP protection class can be
Note on strain relief Note on bending radius	Protect the connectors by suitable measures from mechanical loads, e.g. by the usage of cable ties. Attention: Observe the permissible bending radii when laying cables, as the IP protection class can be endangered by excessive bending forces.
	Attention: Observe the permissible bending radii when laying cables, as the IP protection class can be
Note on bending radius	Attention: Observe the permissible bending radii when laying cables, as the IP protection class can be
Note on bending radius Conformity	Attention: Observe the permissible bending radii when laying cables, as the IP protection class can be endangered by excessive bending forces.
Note on bending radius Conformity Product standard	Attention: Observe the permissible bending radii when laying cables, as the IP protection class can be endangered by excessive bending forces.
Note on bending radius Conformity Product standard Cable	Attention: Observe the permissible bending radii when laying cables, as the IP protection class can be endangered by excessive bending forces. DIN EN 61076-2-101 (M12)
Note on bending radius Conformity Product standard Cable Cable identification	Attention: Observe the permissible bending radii when laying cables, as the IP protection class can be endangered by excessive bending forces. DIN EN 61076-2-101 (M12)
Note on bending radius Conformity Product standard Cable Cable identification Cable Type	Attention: Observe the permissible bending radii when laying cables, as the IP protection class can be endangered by excessive bending forces. DIN EN 61076-2-101 (M12) 625 2 (PUR/PVC)
Note on bending radius Conformity Product standard Cable Cable identification Cable Type Approval (cable)	Attention: Observe the permissible bending radii when laying cables, as the IP protection class can be endangered by excessive bending forces. DIN EN 61076-2-101 (M12) 625 2 (PUR/PVC) UL (AWM-Style 20549/1731), CSA; CE conform
Note on bending radius Conformity Product standard Cable Cable identification Cable Type Approval (cable) Cable weight [g/m]	Attention: Observe the permissible bending radii when laying cables, as the IP protection class can be endangered by excessive bending forces. DIN EN 61076-2-101 (M12) 625 2 (PUR/PVC) UL (AWM-Style 20549/1731), CSA; CE conform 54,78 g
Note on bending radius Conformity Product standard Cable Cable identification Cable Type Approval (cable) Cable weight [g/m] Material wire	Attention: Observe the permissible bending radii when laying cables, as the IP protection class can be endangered by excessive bending forces. DIN EN 61076-2-101 (M12) 625 2 (PUR/PVC) UL (AWM-Style 20549/1731), CSA; CE conform 54,78 g Cu wire, bare
Note on bending radius Conformity Product standard Cable Cable identification Cable Type Approval (cable) Cable weight [g/m] Material wire Resistor (core)	Attention: Observe the permissible bending radii when laying cables, as the IP protection class can be endangered by excessive bending forces. DIN EN 61076-2-101 (M12) 625 2 (PUR/PVC) UL (AWM-Style 20549/1731), CSA; CE conform 54,78 g Cu wire, bare max. 57 Ω/km (20 °C)
Conformity Product standard Cable Cable identification Cable Type Approval (cable) Cable weight [g/m] Material wire Resistor (core) Single wire Ø (core)	Attention: Observe the permissible bending radii when laying cables, as the IP protection class can be endangered by excessive bending forces. DIN EN 61076-2-101 (M12) 625 2 (PUR/PVC) UL (AWM-Style 20549/1731), CSA; CE conform 54,78 g Cu wire, bare max. 57 Ω/km (20 °C) 0.1 mm
Conformity Product standard Cable Cable identification Cable Type Approval (cable) Cable weight [g/m] Material wire Resistor (core) Single wire Ø (core) Construction (core)	Attention: Observe the permissible bending radii when laying cables, as the IP protection class can be endangered by excessive bending forces. DIN EN 61076-2-101 (M12) 625 2 (PUR/PVC) UL (AWM-Style 20549/1731), CSA; CE conform 54,78 g Cu wire, bare max. 57 Ω/km (20 °C) 0.1 mm 42× 0.1 mm (multi-strand wire class 6)
Conformity Product standard Cable Cable identification Cable Type Approval (cable) Cable weight [g/m] Material wire Resistor (core) Single wire Ø (core) Construction (core) Diameter (core)	Attention: Observe the permissible bending radii when laying cables, as the IP protection class can be endangered by excessive bending forces. DIN EN 61076-2-101 (M12) 625 2 (PUR/PVC) UL (AWM-Style 20549/1731), CSA; CE conform 54,78 g Cu wire, bare max. 57 Ω/km (20 °C) 0.1 mm 42× 0.1 mm (multi-strand wire class 6) 5× 0.34 mm²
Conformity Product standard Cable Cable identification Cable Type Approval (cable) Cable weight [g/m] Material wire Resistor (core) Single wire Ø (core) Construction (core) Diameter (core) AWG	Attention: Observe the permissible bending radii when laying cables, as the IP protection class can be endangered by excessive bending forces. DIN EN 61076-2-101 (M12) 625 2 (PUR/PVC) UL (AWM-Style 20549/1731), CSA; CE conform 54,78 g Cu wire, bare max. 57 Ω/km (20 °C) 0.1 mm 42× 0.1 mm (multi-strand wire class 6) 5× 0.34 mm² similar to AWG 22



Wire-Ø incl. isolation	1.25 mm ±5%
Color/numbering of wires	br, bk, bl, wh, gnye longitudinally striped
Stranding combination	5 wires twisted around central filler
Shield	no
Material jacket	PUR/PVC
Material property (jacket)	CFC-, halogen-, cadmium-, silicone- and lead-free, matt, low-adhesion, machine easy to process, abrasion-resistant, hydrolysis and microbial resistant
Shore hardness jacket	80 ±5 A (PVC-under jacket); 85 ±5 A (PUR-jacket)
Outer-Ø (jacket)	5.0 mm ±5%
Color jacket	black
chemical resistance	good resistance to oil, gasoline and chemicals
Nominal voltage	UL 300 V AC
Test voltage	2000 V AC
Current load capacity	to DIN VDE 0298-4
Temperature range (fixed)	-30+80 °C
Temperature range (mobile)	-5+80 °C
Bending radius (fixed)	10× outer Ø
Bending radius (dynamic)	15× outer Ø
No. of bending cycles (C-track)	max. 2 Mio. (25 °C)
Travel speed (C-track)	max. 3.3 m/s
Acceleration (C-track)	max. 5 m/s ²