

M12 female 90° A-cod. with cable shielded

PUR 8x0.25 shielded gy UL/CSA+drag ch. 20m

Female 90° M12, 8-pole shielded

with cable sleeves

Plastic housings with good resistance against chemicals and oils.

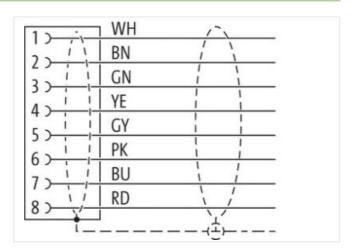
The resistance to aggressive media should be individually tested for your application. Further details on request.

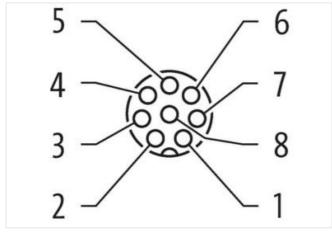
Further cable lengths on request.

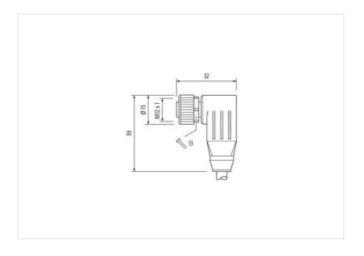
Link to Product

Illustration









Product may differ from Image











Cable length

20 m

Side 1

Tightening torque

0,6 Nm



Mounting method	inserted, screwed
Family construction form	M12
Thread	M12 x 1
Material	PUR
Width across flats	SW13
Degree of protection (EN IEC 60529)	IP65, IP66K, IP67
Commercial data	
ECLASS-6.0	27279218
ECLASS-7.0	27279218
ECLASS-8.0	27279218
ECLASS-9.0	27060311
ECLASS-10.1	27060311
ECLASS-11.1	27060311
ECLASS-12.0	27060311
ETIM-5.0	EC001855
customs tariff number	85444290
GTIN	4048879195478
Packaging unit	1
Electrical data Supply	
Operating voltage AC max.	30 V
Operating voltage DC max.	30 V
Operating voltage AC (UL-listed)	30 V
Operating voltage DC (UL-listed)	30 V
Current operating per contact max.	2 A
Installation Connection	
Mounting set	M12 x 1
Device protection Electrical	
Additional condition protection degree	inserted, screwed
Pollution Degree	3
Rated surge voltage	0,8 kV
Material group (IEC 60664-1)	
Mechanical data Material data	
Coating locking	Nickeled
Coating of fitting	nickel plated
Locking material	Zinc die-casting
Material screw connection	Zinc die-casting
Mechanical data Mounting data	·
Mounting method	inserted, screwed, Shaking protection
Environmental characteristics Climatic	mortod, outwing protodion
Operating temperature min.	-25 °C
Operating temperature max.	85 °C
Additional condition temperature range	depending on cable quality
Important installation notes	
Note on strain relief	Protect the connectors by suitable measures from mechanical loads, e.g. by the usage of cable ties.
Note on bending radius	Attention: Observe the permissible bending radii when laying cables, as the IP protection class can be endangered by excessive bending forces.
Conformity	
Product standard	DIN EN 61076-2-101 (M12)

Cable identification

291



stay connected

Amount stransing 1	Cable Type	3
Amount stransing 1	Jacket Color	gray
Stranding 8 wires around Core filler twisted Cable shelding (type) copper braid, timed Cable shelding (coverage) 80 % Banding Fisceo, Foll Filter yes wire arrangement brown, white, red, blue, pink, gray, yellow, green Cable weight 78.1 gm Material jacket PUR Shore hardness jacket PUR Shore hardness jacket 90.5 Shore A Freedom from ingredients (jacket) 190.5 Shore B Material wire industrion 201.5 Shore B Diameter following wire insulation 201.5 Shore B Diameter of single wires 0.1 mm Canductor consection (wire) 2.2 Smm? Material conductor wire Stranded copper wire, bare Conductor type (wire) 3rand class 6 Francisco (Chack) 5 Shore B Electrical resistance (Chack) 5 Shore B Electrical resistance line constant wire 78 Di.Km @ 20 °C Act withstand voltage (wire - sheld) 2 kV @ 60 S Min. operating temperature (taske) 28 °C Operating temperature (taske) 38 °C / 90 °C @ 10000 h Operation Figure resistance	Type of Certificate	cURus
Cable shielding (type) copper braid, tinned Cable shielding (coverage) 80 % Banding Fleese, Fol Filter wire arrangement brown, white, red, blue, pink, gray, yellow, green Cable weight 78 fl gm Material packet PUR Shore hardness jacket PUR Shore hardness jacket 90 £ 5 Shore A Freedom from ingredients (jacket) 196 £ 5 Shore A Freedom from ingredients (jacket) 197 mm Tollerance outse (flacket) 7 mm Tollerance outse (flacket) 25 % Material wire insulation PP Amount views 8 B B Cuter diameter insulation 1,2 mm Outer diameter insulation 1,3 mm Outer diameter insulation 1,3 mm Outer diameter insulation 1,4 mm Outer diameter	Amount stranding	1
Cable shielding (coverage) 80 % Banding Flocos, Foll Filtier yos wire arrangement brown, white, red, blue, pink, gray, yellow, green Cable weight 78.1 g/m Material jacket PLP Shore hardnoss jacket 90.1 Shore A Freedom from ingeriedints (jacket) 7 mm Chate-diameter (jacket) 7 mm Chate diameter (jacket) 7 mm Other diameter (jacket) 7 mm Material wire insulation PP Amount wires 8 Amount vires 8 Outer diameter insulation 1.2 mm Outer diameter tolerance core insulation 70 ± 5 Shore D Injury gredient freeness wire insulation 70 ± 5 Shore D Anount strands (vire) 32 Diameter of single wires 0,1 mm Conductor type (vire) 32 Diameter of single wires 0,1 mm Conductor type (wire) 32 x and class 6 Conductor type (wire) 32 x and class 6 Conductor type (wire) 32 x and class 6	Stranding	8 wires around Core filler twisted
Sanding Fleece, Foll	Cable shielding (type)	copper braid, tinned
Filter	Cable shielding (coverage)	80 %
wire arrangement brown, white, red, blue, pink, gray, yellow, green Cable weight 78,1 g/m Material jacket PUR Shore hardness jacket 190 ± Shore A Fraedom from ingredients (jacket) 90 ± 5 Shore A Fraedom from ingredients (jacket) 7 mm Tolerance outer diameter (sheath) ± 5 % Material wire insulation PP Material wire insulation 1,2 mm Outer diameter fraenance or insulation 1,2 mm Outer diameter fraenance wire insulation 1,2 mm Outer diameter fraenance vire insulation 1,2 mm Outer diameter of single wires 1,2 mm Outer diameter (fraedo) 5 mm 2,2 mm Outer diameter (fraedo) 5 mm 2,2 mm Outer diameter (fraedo) 1,2 mm Outer diameter (fraed	Banding	Fleece, Foil
Cable weight 78,1 g/m Matorial jacket PUR Shore hardness jackel 90 ± 5 Shore A Freedom from ingredients (jacket) lead-free, cadmium-free, CFC-free, halogen-free, silicone-free Outer-diameter (jacket) ± 5 % Matorial wire insulation PP Amount wires 8 Outer diameter folerance core insulation ± 5 % Shore hardness wire insulation 1,2 mm Outer diameter folerance core insulation ± 5 % Shore hardness wire insulation 70 ± 5 Shore D Ingredient freeness wire insulation 1.2 mm Amount strands (wire) 32 Diameter of single wires 0,1 mm Conductor of single wires 0,1 mm Conductor type (wire) Stranded copper wire, bare Travariang distance (C-track) 5 m @ 25 °C hortzontal Nominal voltage AC max. 300 V Current load capacity (standardr) to DIN VIDE 2098-4 Current load capacity min. wire 3 A Electrical resistance line constant wire 79 Ω/km @ 20 °C AC withstand voltage (wire - wire) 2 kV @ 60 s	Filler	yes
Material jacket PUR Shore hardness jacket 90 ± 5 Shore A Freedom from Ingredients (jacket) 7 mm Tollerance outer diameter (jacket) 7 mm Tollerance outer diameter (sheath) ± 5 % Material wrie insulation PP Amount wires 8 Outer diameter insulation 1,2 mm Outer diameter insulation 1,2 mm Outer diameter insulation 70 ± 5 Shore D Ingredient freeness wire insulation 10 ± 5 Shore D Ingredient freeness wire insulation 10 ± 5 Shore D Ingredient freeness wire insulation 10 ± 5 Shore D Ingredient freeness wire insulation 32 Diameter of single wires 0,1 mm Conductor type of single wires 0,1 mm Conductor type (wire) 5 xanded copper wire, bare Conductor type (wire) 5 m@ 25 °C horizontal Nominal voltage AC max. 300 V Current load capacity (standard) to DIN VDE 0298-4 Current load capacity (standard) to DIN VDE 0298-4 Current load capacity (standard) to DIN VDE 0298-4	wire arrangement	brown, white, red, blue, pink, gray, yellow, green
Shore hardness jacket 90 ± 5 Shore A Freedom from ingredients (jacket) lead-free, cadmium-free, CFC-free, halogen-free, silicone-free Outer-diameter (jacket) 7 mm Tolerance outer diameter (sheath) ± 5 % Material wire insulation PP Amount wires 8 Outer diameter insulation 1,2 mm Outer diameter tolerance core insulation 2 5 % Shore hardness wire insulation 70 ± 5 Shore D Ingredient freeness wire insulation 1,2 mm Outer diameter tolerance core insulation 25 % Amount strands (wire) 32 Diameter of single wires 0,1 mm Conductor strands (wire) 0,25 mm² Material conductor wire Stranded copper wire, bare Conductor type (wire) 5 m @ 25 * C) horizontal Naminal vollage AC max 300 V Current load capacity (standard) to DIN VEE 0298.4 Current load capacity (standard) to DIN VEE 0298.4 Current load capacity (standard) 2 kV @ 60 s Power frequency withstand voltage (wire - wire) 2 kV @ 60 s Min. operating temperatu	Cable weigth	78,1 g/m
Freedom from ingredients (jacket)	Material jacket	PUR
Outer-diameter (jacket) 7 mm Tolerance outer diameter (sheath) ± 5 % Material wire insulation PP Amount wires 8 Outer diameter insulation 1.2 mm Outer diameter insulation 2.5 % Shore hardness wire insulation 70 ± 5 Shore D Ingredient freeness wire insulation lead-free, cadmium-free, CFC-free, halogen-free, silicone-free Amount strands (wire) 32 Diameter of single wires 0,1 mm Conductor rorsessection (wire) 0,25 mm² Material conductor vire Stranded copper wire, bare Conductor (ype (wire) strand class 6 Traversing distance (C-track) 5 m @ 25 °C horizontal Nominal voltage AC max. 300 V Current load capacity (standard) 10 DIN VDE 0298-4 Current load capacity win, wire 3 A Electrical resistance line constant wire 79 D/km @ 20 °C AC withstand voltage (wire - wire) 2 kV @ 60 s Power frequency withstand voltage (wire - wire) 2 kV @ 60 s AC withstand voltage (wire - shield) 2 kV @ 60 s Min. operating tem	Shore hardness jacket	90 ± 5 Shore A
Tolerance outer diameter (sheath) ± 5 % Material wire insulation PP Amount wires 8 Outer diameter losulation ± 5 % Outer diameter tolerance core insulation ± 5 % Shore hardness wire insulation 70 ± 5 Shore D Ingredient freeness wire insulation 10 ± 5 Shore D Ingredient freeness wire insulation lead-free, cadmium-free, CFC-free, halogen-free, silicone-free Amount strands (wire) 32 Diameter of single wires 0,1 mm Conductor or crosssection (wire) 0,25 mm² Material conductor wire Stranded copper wire, bare Conductor type (wire) strand class 6 Traversing distance (C-track) 5 m @ 25 °C horizontal Nominal voltage AC max. 300 V Current load capacity (standard) to DIN VDE 0298-4 Current load capacity min. wire 3 A Electrical resistance line constant wire 3 P Okm @ 20 °C AC withstand voltage (wire - wire) 2 kV @ 60 s Power frequency withstand voltage (wire - shield) 2 kV @ 60 s Min. operating temperature (static) 40 °C <t< td=""><td>Freedom from ingredients (jacket)</td><td>lead-free, cadmium-free, CFC-free, halogen-free, silicone-free</td></t<>	Freedom from ingredients (jacket)	lead-free, cadmium-free, CFC-free, halogen-free, silicone-free
Material wire insulation PP Amount wires 8 Outer diameter insulation 1,2 mm Outer diameter tolerance core insulation ± 5 % Shore hardness wire insulation 70 ± 5 Shore D Ingredient freeness wire insulation lead-free, cadmium-free, CFC-free, halogen-free, silicone-free Amount strands (wire) 32 Diameter of single wires 0,1 mm Conductor crosssection (wire) 0,25 mm² Material conductor wire Stranded copper wire, bare Conductor type (wire) strand class 6 Traversing distance (C-track) 5 m @ 25 °C horizontal Nominal voltage AC max. 300 V Current load capacity (standard) to DIN VDE 0298-4 Current load capacity (wire - wire) 2 kV @ 60 s Electrical resistance line constant wire 79 Ω/km @ 20 °C AC withstand voltage (wire - wire) 2 kV @ 60 s Power frequency withstand voltage (wire - shield) 2 kV @ 60 s Min. operating temperature (fixed) 80 °C / 90 °C @ 10000 h Operation Operating temperature (mix. (dynamic) 25 °C Power frequency withstand voltage (wire - shiel	Outer-diameter (jacket)	7 mm
Amount wires 8 Outer diameter insulation 1,2 mm Outer diameter insulation ± 5 % Shore hardness wire insulation 70 ± 5 Shore D Ingredient freeness wire insulation lead-free, cadmium-free, OFC-free, halogen-free, silicone-free Amount strands (wire) 32 Diameter of single wires 0,1 mm Conductor crosssection (wire) 0,25 mm² Material conductor wire Stranded copper wire, bare Conductor type (wire) strand class 6 Traversing distance (C-track) 5 m @ 25 °C horizontal Nominal voltage AC max. 300 V Current load capacity (standard) to DIN VDE 0298-4 Current load capacity (standard) to DIN VDE 0298-4 Current load capacity min. wire 3 A Electrical resistance line constant wire 79 Ωkm @ 20 °C AC withstand voltage (wire - wire) 2 kV @ 60 s Power frequency withstand voltage (wire - shield) 2 kV @ 60 s Min. operating temperature (static) -40 °C Max. operating temperature (static) -40 °C Max. operating temperature (static) 80 °C / 90 °C @ 10000 h Op	Tolerance outer diameter (sheath)	± 5 %
Outer diameter insulation 1,2 mm Outer diameter tolerance core insulation ± 5 % Shore hardness wire insulation 70 ± 5 Shore D Ingredient freeness wire insulation lead-free, cadmium-free, CFC-free, halogen-free, silicone-free Amount strands (wire) 32 Diameter of single wires 0,1 mm Conductor crosssection (wire) 0,25 mm² Material conductor wire Stranded copper wire, bare Conductor type (wire) strand class 6 Traversing distance (C-track) 5 m @ 25 °C horizontal Nominal voltage A Cmax. 30 V Current load capacity (standard) to DIN VDE 0298-4 Current load capacity min. wire 3 A Electrical resistance line constant wire 79 Ω/km @ 20 °C AC withstand voltage (wire - wire) 2 kV @ 60 s Power frequency withstand voltage (wire - shield) 2 kV @ 60 s Min. operating temperature (fixed) 80 °C / 90 °C @ 10000 h Operation Operating temperature (fixed) 80 °C / 90 °C @ 10000 h Operation Plame resistance UL 1581 § 1100 FT2 IEC 60332-2-2 UL 1581 § 1090 chemical resistance Good, application-related tes	Material wire insulation	PP
Outer diameter tolerance core insulation ± 5 % Shore hardness wire insulation 70 ± 5 Shore D Ingredient freeness wire insulation lead-free, cadmium-free, CFC-free, halogen-free, silicone-free Amount stands (wire) 32 Diameter of single wires 0,1 mm Conductor crosssection (wire) 0,25 mm² Material conductor wire Stranded copper wire, bare Conductor type (wire) strand class 6 Traversing distance (C-track) 5 m @ 25 °C horizontal Nominal voltage AC max. 300 V Current load capacity (standard) to DIN VDE 0298-4 Current load capacity (standard) to DIN VDE 0298-4 Current load capacity (wire - wire) 3 A Electrical resistance line constant wire 79 Ω/km @ 20 °C AC withstand voltage (wire - wire) 2 kV @ 60 s Power frequency withstand voltage (wire - shield) 2 kV @ 60 s Min. operating temperature (static) 40 °C Max. operating temperature (fixed) 80 °C / 90 °C @ 10000 h Operation Operating temperature (mix. (dynamic) 25 °C Operating temperature max. (dynamic) 80 °C / 90 °C @ 10000 h Operation	Amount wires	8
Outer diameter tolerance core insulation ± 5 % Shore hardness wire insulation 70 ± 5 Shore D Ingredient freeness wire insulation lead-free, cadmium-free, CFC-free, halogen-free, silicone-free Amount stands (wire) 32 Diameter of single wires 0,1 mm Conductor crosssection (wire) 0,25 mm² Material conductor wire Stranded copper wire, bare Conductor type (wire) strand class 6 Traversing distance (C-track) 5 m @ 25 °C horizontal Nominal voltage AC max. 300 V Current load capacity (standard) to DIN VDE 0298-4 Current load capacity (standard) to DIN VDE 0298-4 Current load capacity (wire - wire) 3 A Electrical resistance line constant wire 79 Ω/km @ 20 °C AC withstand voltage (wire - wire) 2 kV @ 60 s Power frequency withstand voltage (wire - shield) 2 kV @ 60 s Min. operating temperature (static) 40 °C Max. operating temperature (fixed) 80 °C / 90 °C @ 10000 h Operation Operating temperature (mix. (dynamic) 25 °C Operating temperature max. (dynamic) 80 °C / 90 °C @ 10000 h Operation	Outer diameter insulation	1,2 mm
Ingredient freeness wire insulation Amount strands (wire) 32 Diameter of single wires 0,1 mm Conductor crosssection (wire) 0,25 mm² Material conductor wire Stranded copper wire, bare Conductor type (wire) strand class 6 Traversing distance (C-track) 5 m @ 25 °C horizontal Nominal voltage AC max. 300 V Current load capacity fishandard) to DIN VDE 0298-4 Current load capacity fishandard) to DIN VDE 0298-4 Current load capacity wire 3 A Electrical resistance line constant wire 79 Ω/km @ 20 °C AC withstand voltage (wire - wire) 2 kV @ 60 s Power frequency withstand voltage (wire - wire) 2 kV @ 60 s AC withstand voltage (wire - shield) 40 °C Max. operating temperature (static) Max. operating temperature (fixed) 80 °C / 90 °C @ 10000 h Operation Operating temperature max. (dynamic) -25 °C Operating temperature max. (dynamic) Good, application-related testing Good, application-related testing Good, application-related testing Bending radius (fixed) S × Outer diameter Bending radius (fixed) S × Outer diameter Finavel speed (C-track) S × Outer diameter Travel speed (C-track) Torsion stress ± 30 °/m	Outer diameter tolerance core insulation	±5%
Amount strands (wire) 32 Diameter of single wires 0,1 mm Conductor crosssection (wire) 0,25 mm² Material conductor wire Stranded copper wire, bare Conductor type (wire) strand class 6 Conductor type (wire) strand class 6 Traversing distance (C-track) 5 m @ 25 °C horizontal Nominal voltage AC max. 300 V Current load capacity (standard) to DIN VDE 0298-4 Current load capacity (standard) to DIN VDE 0298-4 Current load capacity (wire) 3 A Electrical resistance line constant wire 79 Ω/km @ 20 °C AC withstand voltage (wire - wire) 2 kV @ 60 s Power frequency withstand voltage (wire - shield) 2 kV @ 60 s AC withstand voltage (wire - shield) 2 kV @ 60 s Min. operating temperature (static) -40 °C Max. operating temperature (static) -40 °C Max. operating temperature (ixed) 80 °C / 90 °C @ 10000 h Operation Operating temperature max. (dynamic) -25 °C Good, application-related testing Gasoline resistance Good, application-related testing Oll resistance DIN EN 60811-404 Good, application-related testing Bending radius (fixed) 5 × Outer diameter Bending radius (fixed) 5 × Outer diameter Travel speed (C-track) 5 Mio. @ 25 °C No. of torsion cycles 2 Mio. Torsion stress ± 30 °/m	Shore hardness wire insulation	70 ± 5 Shore D
Amount strands (wire) 32 Diameter of single wires 0,1 mm Conductor crosssection (wire) 0,25 mm² Material conductor wire Stranded copper wire, bare Conductor type (wire) strand class 6 Conductor type (wire) strand class 6 Traversing distance (C-track) 5 m @ 25 °C horizontal Nominal voltage AC max. 300 V Current load capacity (standard) to DIN VDE 0298-4 Current load capacity (standard) to DIN VDE 0298-4 Current load capacity (wire) 3 A Electrical resistance line constant wire 79 Ω/km @ 20 °C AC withstand voltage (wire - wire) 2 kV @ 60 s Power frequency withstand voltage (wire - shield) 2 kV @ 60 s AC withstand voltage (wire - shield) 2 kV @ 60 s Min. operating temperature (static) -40 °C Max. operating temperature (static) -40 °C Max. operating temperature (ixed) 80 °C / 90 °C @ 10000 h Operation Operating temperature max. (dynamic) -25 °C Good, application-related testing Gasoline resistance Good, application-related testing Oll resistance DIN EN 60811-404 Good, application-related testing Bending radius (fixed) 5 × Outer diameter Bending radius (fixed) 5 × Outer diameter Travel speed (C-track) 5 Mio. @ 25 °C No. of torsion cycles 2 Mio. Torsion stress ± 30 °/m	Ingredient freeness wire insulation	lead-free, cadmium-free, CFC-free, halogen-free, silicone-free
Conductor crosssection (wire) 0,25 mm² Material conductor wire Stranded copper wire, bare Conductor type (wire) strand class 6 Traversing distance (C-track) 5 m @ 25 °C horizontal Nominal voltage AC max. 300 V Current load capacity (standard) to DIN VDE 0298-4 Current load capacity (standard) to DIN VDE 0298-4 Current load capacity min. wire 3 A Electrical resistance line constant wire 79 Ω/km @ 20 °C AC withstand voltage (wire - wire) 2 kV @ 60 s Power frequency withstand voltage (wire - shield) 2 kV @ 60 s Min. operating temperature (static) 40 °C Max. operating temperature (fixed) 80 °C / 90 °C @ 10000 h Operation Operating temperature min. (dynamic) -25 °C Opin temperature min. (dyna	Amount strands (wire)	
Material conductor wire Stranded copper wire, bare Conductor type (wire) strand class 6 Traversing distance (C-track) 5 m @ 25 °C horizontal Nominal voltage AC max. 300 V Current load capacity (standard) to DIN VDE 0298-4 Current load capacity min. wire 3 A Electrical resistance line constant wire 79 Ω/km @ 20 °C AC withstand voltage (wire - wire) 2 kV @ 60 s Power frequency withstand voltage (wire - shield) 2 kV @ 60 s AC withstand voltage (wire - shield) 2 kV @ 60 s Min. operating temperature (static) -40 °C Max. operating temperature (fixed) 80 °C / 90 °C @ 10000 h Operation Operating temperature min. (dynamic) -25 °C Operating temperature max. (dynamic) 80 °C / 90 °C @ 10000 h Operation Flame resistance UL 1581 § 1100 FT2 IEC 60332-2-2 UL 1581 § 1090 chemical resistance Good, application-related testing Gasoline resistance Good, application-related testing Gasoline resistance DIN EN 60811-404 Good, application-related testing Bending radius (fixed) 5 x Outer diameter Bending radius (dynam	Diameter of single wires	0,1 mm
Conductor type (wire) strand class 6 Traversing distance (C-track) 5 m @ 25 °C horizontal Nominal voltage AC max. 300 V Current load capacity (standard) to DIN VDE 0298-4 Current load capacity min. wire 3 A Electrical resistance line constant wire 79 Ω/km @ 20 °C AC withstand voltage (wire - wire) 2 kV @ 60 s Power frequency withstand voltage (wire - shield) 2 kV @ 60 s AC withstand voltage (wire - shield) 2 kV @ 60 s Min. operating temperature (fixed) 80 °C / 90 °C @ 10000 h Operation Operating temperature (fixed) 80 °C / 90 °C @ 10000 h Operation Operating temperature max. (dynamic) -25 °C Operating temperature max. (dynamic) 80 °C / 90 °C @ 10000 h Operation Flame resistance UL 1581 § 1100 FT2 IEC 60332-2-2 UL 1581 § 1900 chemical resistance Good, application-related testing Gasoline resistance Good, application-related testing Oil resistance DIN EN 60811-404 Good, application-related testing Bending radius (dynamic) 10 x Outer diameter Travel speed (C-track) 5 Mio. @ 25 °C No. of torsion	Conductor crosssection (wire)	0,25 mm²
Traversing distance (C-track) 5 m @ 25 °C horizontal Nominal voltage AC max. 300 V Current load capacity (standard) to DIN VDE 0298-4 Current load capacity min. wire 3 A Electrical resistance line constant wire 79 Ω/km @ 20 °C AC withstand voltage (wire - wire) 2 kV @ 60 s Power frequency withstand voltage (wire - shield) 2 kV @ 60 s AC withstand voltage (wire - shield) 2 kV @ 60 s AC withstand voltage (wire - shield) 2 kV @ 60 s Min. operating temperature (static) -40 °C Max. operating temperature (fixed) 80 °C / 90 °C @ 10000 h Operation Operating temperature min. (dynamic) -25 °C Operating temperature max. (dynamic) 80 °C / 90 °C @ 10000 h Operation Flame resistance UL 1581 § 1100 FT2 IEC 60332-2-2 UL 1581 § 1090 chemical resistance Good, application-related testing Gasoline resistance Good, application-related testing Oil resistance DIN EN 60811-404 Good, application-related testing Bending radius (fixed) 5 x Outer diameter Travel speed (C-track) 5 Mio. @ 25 °C No. of torsion cycles 2 Mio. Torsion stress ± 30 °/m	Material conductor wire	Stranded copper wire, bare
Nominal voltage AC max. 300 V Current load capacity (standard) to DIN VDE 0298-4 Current load capacity min. wire 3 A Electrical resistance line constant wire 79 Ω/km @ 20 °C AC withstand voltage (wire - wire) 2 kV @ 60 s Power frequency withstand voltage (wire - shield) 2 kV @ 60 s AC withstand voltage (wire - shield) 2 kV @ 60 s Min. operating temperature (static) -40 °C Max. operating temperature (fixed) 80 °C / 90 °C @ 10000 h Operation Operating temperature min. (dynamic) -25 °C Operating temperature max. (dynamic) 80 °C / 90 °C @ 10000 h Operation Flame resistance UL 1581 § 1100 FT2 IEC 60332-2-2 UL 1581 § 1090 chemical resistance Good, application-related testing Oil resistance Good, application-related testing Oil resistance DIN EN 60811-404 Good, application-related testing Bending radius (fixed) 5 x Outer diameter Bending radius (fixed) 5 x Outer diameter Travel speed (C-track) 5 Mio. @ 25 °C No. of torsion cycles 2 Mio. Torsion stress ± 30 °/m	Conductor type (wire)	strand class 6
Current load capacity (standard) to DIN VDE 0298-4 Current load capacity min. wire 3 A Electrical resistance line constant wire 79 Ω/km @ 20 °C AC withstand voltage (wire - wire) 2 kV @ 60 s Power frequency withstand voltage (wire - shield) 2 kV @ 60 s AC withstand voltage (wire - shield) 2 kV @ 60 s Max. operating temperature (static) -40 °C Max. operating temperature (fixed) 80 °C / 90 °C @ 10000 h Operation Operating temperature min. (dynamic) -25 °C Operating temperature max. (dynamic) 80 °C / 90 °C @ 10000 h Operation Flame resistance UL 1581 § 1100 FT2 IEC 60332-2-2 UL 1581 § 1090 chemical resistance Good, application-related testing Gasoline resistance Good, application-related testing Gil resistance DIN EN 60811-404 Good, application-related lesting Bending radius (fixed) 5 x Outer diameter Bending radius (dynamic) 10 x Outer diameter Travel speed (C-track) 5 Mio. @ 25 °C No. of torsion cycles 2 Mio. Torsion stress ± 30 °/m	Traversing distance (C-track)	5 m @ 25 °C horizontal
Current load capacity min. wire 3 A Electrical resistance line constant wire 79 Ω/km @ 20 °C AC withstand voltage (wire - wire) 2 kV @ 60 s Power frequency withstand voltage (wire - shield) 2 kV @ 60 s AC withstand voltage (wire - shield) 2 kV @ 60 s Min. operating temperature (static) -40 °C Max. operating temperature (fixed) 80 °C / 90 °C @ 10000 h Operation Operating temperature min. (dynamic) -25 °C Operating temperature max. (dynamic) 80 °C / 90 °C @ 10000 h Operation Flame resistance UL 1581 § 1100 FT2 IEC 60332-2-2 UL 1581 § 1090 chemical resistance Good, application-related testing Gasoline resistance Good, application-related testing Oil resistance DIN EN 60811-404 Good, application-related testing Bending radius (fixed) 5 x Outer diameter Bending radius (dynamic) 10 x Outer diameter Travel speed (C-track) 5 Mio. @ 25 °C No. of torsion cycles 2 Mio. Torsion stress ± 30 °/m	Nominal voltage AC max.	300 V
Electrical resistance line constant wire 79 Ω/km @ 20 °C AC withstand voltage (wire - wire) 2 kV @ 60 s Power frequency withstand voltage (wire - jacket) 2 kV @ 60 s AC withstand voltage (wire - shield) 2 kV @ 60 s Min. operating temperature (static) -40 °C Max. operating temperature (fixed) 80 °C / 90 °C @ 10000 h Operation Operating temperature min. (dynamic) -25 °C Operating temperature max. (dynamic) 80 °C / 90 °C @ 10000 h Operation Flame resistance UL 1581 § 1100 FT2 IEC 60332-2-2 UL 1581 § 1090 chemical resistance Good, application-related testing Gasoline resistance Good, application-related testing Oil resistance DIN EN 60811-404 Good, application-related testing Bending radius (fixed) 5 x Outer diameter Travel speed (C-track) 5 Mio. @ 25 °C No. of torsion cycles 2 Mio. Torsion stress ± 30 °/m	Current load capacity (standard)	to DIN VDE 0298-4
Electrical resistance line constant wire 79 Ω/km @ 20 °C AC withstand voltage (wire - wire) 2 kV @ 60 s Power frequency withstand voltage (wire - jacket) 2 kV @ 60 s AC withstand voltage (wire - shield) 2 kV @ 60 s Min. operating temperature (static) -40 °C Max. operating temperature (fixed) 80 °C / 90 °C @ 10000 h Operation Operating temperature min. (dynamic) -25 °C Operating temperature max. (dynamic) 80 °C / 90 °C @ 10000 h Operation Flame resistance UL 1581 § 1100 FT2 IEC 60332-2-2 UL 1581 § 1090 chemical resistance Good, application-related testing Gasoline resistance Good, application-related testing Oil resistance DIN EN 60811-404 Good, application-related testing Bending radius (fixed) 5 x Outer diameter Travel speed (C-track) 5 Mio. @ 25 °C No. of torsion cycles 2 Mio. Torsion stress ± 30 °/m	Current load capacity min. wire	3 A
Power frequency withstand voltage (wire - jacket) AC withstand voltage (wire - shield) AC withstand voltage (withstand voltag		79 Ω/km @ 20 °C
jacket) AC withstand voltage (wire - shield) AC withstand voltage (wire - shield) AC withstand voltage (wire - shield) All o C Max. operating temperature (fixed) AD o C / 90 ° C @ 10000 h Operation Operating temperature min. (dynamic) Operating temperature max. (dynamic) AD o C / 90 ° C @ 10000 h Operation Operating temperature max. (dynamic) Bo ° C / 90 ° C @ 10000 h Operation Flame resistance UL 1581 § 1100 FT2 IEC 60332-2-2 UL 1581 § 1090 Chemical resistance Good, application-related testing Gasoline resistance Good, application-related testing Oil resistance DIN EN 60811-404 Good, application-related testing Bending radius (fixed) 5 × Outer diameter Bending radius (dynamic) 10 × Outer diameter Travel speed (C-track) 5 Mio. @ 25 ° C No. of torsion cycles 2 Mio. Torsion stress ± 30 °/m	AC withstand voltage (wire - wire)	2 kV @ 60 s
AC withstand voltage (wire - shield) 2 kV @ 60 s Min. operating temperature (static) 40 °C Max. operating temperature (fixed) 80 °C / 90 °C @ 10000 h Operation Operating temperature min. (dynamic) -25 °C Operating temperature max. (dynamic) 80 °C / 90 °C @ 10000 h Operation Flame resistance UL 1581 § 1100 FT2 IEC 60332-2-2 UL 1581 § 1090 chemical resistance Good, application-related testing Gasoline resistance Good, application-related testing Oil resistance DIN EN 60811-404 Good, application-related testing Bending radius (fixed) 5 x Outer diameter Bending radius (dynamic) 10 x Outer diameter Travel speed (C-track) 5 Mio. @ 25 °C No. of torsion cycles ± 30 °/m	Power frequency withstand voltage (wire - iacket)	2 kV @ 60 s
Min. operating temperature (static) Max. operating temperature (fixed) 80 °C / 90 °C @ 10000 h Operation Operating temperature min. (dynamic) -25 °C Operating temperature max. (dynamic) 80 °C / 90 °C @ 10000 h Operation Flame resistance UL 1581 § 1100 FT2 IEC 60332-2-2 UL 1581 § 1090 chemical resistance Good, application-related testing Gasoline resistance Good, application-related testing Oil resistance DIN EN 60811-404 Good, application-related testing Bending radius (fixed) 5 x Outer diameter Bending radius (dynamic) 10 x Outer diameter Travel speed (C-track) 5 Mio. @ 25 °C No. of torsion cycles ± 30 °/m		2 kV @ 60 s
Max. operating temperature (fixed) Operating temperature min. (dynamic) -25 °C Operating temperature max. (dynamic) Flame resistance UL 1581 § 1100 FT2 IEC 60332-2-2 UL 1581 § 1090 chemical resistance Good, application-related testing Gasoline resistance Oil resistance DIN EN 60811-404 Good, application-related testing Bending radius (fixed) 5 x Outer diameter Bending radius (dynamic) 10 x Outer diameter Travel speed (C-track) No. of torsion cycles ± 30 °/m		
Operating temperature min. (dynamic) Operating temperature max. (dynamic) So °C / 90 °C @ 10000 h Operation Flame resistance UL 1581 § 1100 FT2 IEC 60332-2-2 UL 1581 § 1090 chemical resistance Good, application-related testing Gasoline resistance Oil resistance DIN EN 60811-404 Good, application-related testing Bending radius (fixed) 5 x Outer diameter Bending radius (dynamic) 10 x Outer diameter Travel speed (C-track) 5 Mio. @ 25 °C No. of torsion cycles 2 Mio. Torsion stress ± 30 °/m		
Operating temperature max. (dynamic) 80 °C / 90 °C @ 10000 h Operation Flame resistance UL 1581 § 1100 FT2 IEC 60332-2-2 UL 1581 § 1090 chemical resistance Good, application-related testing Gasoline resistance Good, application-related testing Oil resistance DIN EN 60811-404 Good, application-related testing Bending radius (fixed) 5 x Outer diameter Bending radius (dynamic) 10 x Outer diameter Travel speed (C-track) 5 Mio. @ 25 °C No. of torsion cycles 2 Mio. Torsion stress ± 30 °/m		<u> </u>
Flame resistance UL 1581 § 1100 FT2 IEC 60332-2-2 UL 1581 § 1090 chemical resistance Good, application-related testing Gasoline resistance DIN EN 60811-404 Good, application-related testing Bending radius (fixed) 5 x Outer diameter Bending radius (dynamic) 10 x Outer diameter Travel speed (C-track) 5 Mio. @ 25 °C No. of torsion cycles 2 Mio. Torsion stress ± 30 °/m		
chemical resistance Good, application-related testing Gasoline resistance Good, application-related testing Oil resistance DIN EN 60811-404 Good, application-related testing Bending radius (fixed) 5 x Outer diameter Bending radius (dynamic) 10 x Outer diameter Travel speed (C-track) 5 Mio. @ 25 °C No. of torsion cycles 2 Mio. Torsion stress ± 30 °/m		<u> </u>
Gasoline resistance Good, application-related testing Oil resistance DIN EN 60811-404 Good, application-related testing Bending radius (fixed) 5 x Outer diameter Bending radius (dynamic) 10 x Outer diameter Travel speed (C-track) 5 Mio. @ 25 °C No. of torsion cycles 2 Mio. Torsion stress ± 30 °/m		
Oil resistance DIN EN 60811-404 Good, application-related testing Bending radius (fixed) 5 x Outer diameter Bending radius (dynamic) 10 x Outer diameter Travel speed (C-track) 5 Mio. @ 25 °C No. of torsion cycles 2 Mio. Torsion stress ± 30 °/m		
Bending radius (dynamic) 10 x Outer diameter Travel speed (C-track) 5 Mio. @ 25 °C No. of torsion cycles 2 Mio. Torsion stress ± 30 °/m		
Bending radius (dynamic) 10 x Outer diameter Travel speed (C-track) 5 Mio. @ 25 °C No. of torsion cycles 2 Mio. Torsion stress ± 30 °/m	Bending radius (fixed)	5 x Outer diameter
Travel speed (C-track) 5 Mio. @ 25 °C No. of torsion cycles 2 Mio. Torsion stress ± 30 °/m		
No. of torsion cycles 2 Mio. Torsion stress ± 30 °/m		
Torsion stress ± 30 °/m		
	•	
	Torsion speed	35 cycles/min