

M12 female recept. D-cod. shielded rear

PUR 1x4xAWG22 shielded gn UL/CSA 1m

Ethernet CAT5 Flange female M12, 4-pole D-coded shielded


Rear mounting

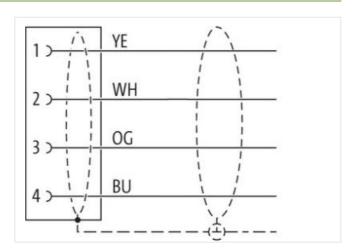
Further cable lengths on request.

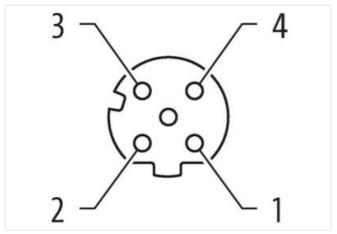
The resistance to aggressive media should be individually tested for your application. Further details on request.

Link to Product

Illustration







Product may differ from Image









Cable length

1 m

Side 1



stay connected

Tightening torque	0,6 Nm
Mounting method	inserted, screwed
Family construction form	M12
Thread	M12 x 1
Coding	D
Material	Brass
Degree of protection (EN IEC 60529)	IP67
Commercial data	
ECLASS-6.0	27279220
ECLASS-6.1	27279220
ECLASS-7.0	27440103
ECLASS-8.0	27440103
ECLASS-9.0	27440103
ECLASS-10.1	27440103
ECLASS-11.1	27440103
ECLASS-12.0	27440103
ETIM-5.0	EC001855
customs tariff number	85444290
GTIN	4048879553346
Packaging unit	1
Electrical data Supply	
Operating voltage DC max.	60 V
Current operating per contact max.	1,5 A
Industrial communication	
	CATE Olses D (ICO/IEO 44004-0000) (FN F0470 4)
Transfer parameters	CAT5, Class D (ISO/IEC 11801:2002), (EN 50173-1) 100 MBit/s
	100 1001/5
Data transmission rate max.	
Data transmission rate max. Industrial communication Ethernet fun	
Industrial communication Ethernet fun	ctionality
Industrial communication Ethernet funduplex	ctionality
Industrial communication Ethernet fun duplex Installation Connection	Full duplex
Industrial communication Ethernet funduplex Installation Connection Mounting set Width across flats	Full duplex M16 x 1.5
Industrial communication Ethernet funduplex Installation Connection Mounting set Width across flats Device protection Electrical	Full duplex M16 x 1.5 SW19
Industrial communication Ethernet funduplex Installation Connection Mounting set Width across flats Device protection Electrical Protection NEMA	Full duplex M16 x 1.5 SW19 3, 4, 6P
Industrial communication Ethernet funduplex Installation Connection Mounting set Width across flats Device protection Electrical Protection NEMA Additional condition protection degree	Full duplex M16 x 1.5 SW19 3, 4, 6P inserted, screwed
Industrial communication Ethernet funduplex Installation Connection Mounting set Width across flats Device protection Electrical Protection NEMA Additional condition protection degree Pollution Degree	Full duplex M16 x 1.5 SW19 3, 4, 6P inserted, screwed 3
Industrial communication Ethernet funduplex Installation Connection Mounting set Width across flats Device protection Electrical Protection NEMA Additional condition protection degree Pollution Degree Rated surge voltage	Full duplex M16 x 1.5 SW19 3, 4, 6P inserted, screwed
Industrial communication Ethernet funduplex Installation Connection Mounting set Width across flats Device protection Electrical Protection NEMA Additional condition protection degree Pollution Degree Rated surge voltage Material group (IEC 60664-1)	Full duplex M16 x 1.5 SW19 3, 4, 6P inserted, screwed 3 1,5 kV
Industrial communication Ethernet funduplex Installation Connection Mounting set Width across flats Device protection Electrical Protection NEMA Additional condition protection degree Pollution Degree Rated surge voltage Material group (IEC 60664-1) Mechanical data Material data	Full duplex M16 x 1.5 SW19 3, 4, 6P inserted, screwed 3 1,5 kV I
Industrial communication Ethernet funduplex Installation Connection Mounting set Width across flats Device protection Electrical Protection NEMA Additional condition protection degree Pollution Degree Rated surge voltage Material group (IEC 60664-1) Mechanical data Material data Coating locking	Full duplex M16 x 1.5 SW19 3, 4, 6P inserted, screwed 3 1,5 kV I
Industrial communication Ethernet funduplex Installation Connection Mounting set Width across flats Device protection Electrical Protection NEMA Additional condition protection degree Pollution Degree Rated surge voltage Material group (IEC 60664-1) Mechanical data Material data Coating locking Coating of fitting	Full duplex M16 x 1.5 SW19 3, 4, 6P inserted, screwed 3 1,5 kV I nickel plated nickel plated
Industrial communication Ethernet funduplex Installation Connection Mounting set Width across flats Device protection Electrical Protection NEMA Additional condition protection degree Pollution Degree Rated surge voltage Material group (IEC 60664-1) Mechanical data Material data Coating locking Coating of fitting Locking material	Full duplex M16 x 1.5 SW19 3, 4, 6P inserted, screwed 3 1,5 kV I nickel plated nickel plated Brass
Industrial communication Ethernet funduplex Installation Connection Mounting set Width across flats Device protection Electrical Protection NEMA Additional condition protection degree Pollution Degree Rated surge voltage Material group (IEC 60664-1) Mechanical data Material data Coating locking Coating of fitting Locking material Material screw connection	Full duplex M16 x 1.5 SW19 3, 4, 6P inserted, screwed 3 1,5 kV I nickel plated nickel plated
Industrial communication Ethernet funduplex Installation Connection Mounting set Width across flats Device protection Electrical Protection NEMA Additional condition protection degree Pollution Degree Rated surge voltage Material group (IEC 60664-1) Mechanical data Material data Coating locking Coating of fitting Locking material Material screw connection Mechanical data Mounting data	Full duplex M16 x 1.5 SW19 3, 4, 6P inserted, screwed 3 1,5 kV I nickel plated nickel plated Brass Brass
Industrial communication Ethernet funduplex Installation Connection Mounting set Width across flats Device protection Electrical Protection NEMA Additional condition protection degree Pollution Degree Rated surge voltage Material group (IEC 60664-1) Mechanical data Material data Coating locking Coating of fitting Locking material Material screw connection Mechanical data Mounting data Mounting method	Extionality Full duplex M16 x 1.5 SW19 3, 4, 6P inserted, screwed 3 1,5 kV I nickel plated nickel plated Brass Brass Brass Schraubgewinde
Industrial communication Ethernet funduplex Installation Connection Mounting set Width across flats Device protection Electrical Protection NEMA Additional condition protection degree Pollution Degree Rated surge voltage Material group (IEC 60664-1) Mechanical data Material data Coating locking Coating of fitting Locking material Material screw connection	Full duplex M16 x 1.5 SW19 3, 4, 6P inserted, screwed 3 1,5 kV I nickel plated nickel plated Brass Brass
Industrial communication Ethernet funduplex Installation Connection Mounting set Width across flats Device protection Electrical Protection NEMA Additional condition protection degree Pollution Degree Rated surge voltage Material group (IEC 60664-1) Mechanical data Material data Coating locking Coating of fitting Locking material Material screw connection Mechanical data Mounting data Mounting method	Ectionality Full duplex M16 x 1.5 SW19 3, 4, 6P inserted, screwed 3 1,5 kV I nickel plated nickel plated Prass Brass Brass Brass Schraubgewinde
Industrial communication Ethernet funduplex Installation Connection Mounting set Width across flats Device protection Electrical Protection NEMA Additional condition protection degree Pollution Degree Rated surge voltage Material group (IEC 60664-1) Mechanical data Material data Coating locking Coating of fitting Locking material Material screw connection Mechanical data Mounting data Mounting method Looking techniques Environmental characteristics Climatic	Ectionality Full duplex M16 x 1.5 SW19 3, 4, 6P inserted, screwed 3 1,5 kV I nickel plated nickel plated Prass Brass Brass Brass Schraubgewinde
Industrial communication Ethernet funduplex Installation Connection Mounting set Width across flats Device protection Electrical Protection NEMA Additional condition protection degree Pollution Degree Rated surge voltage Material group (IEC 60664-1) Mechanical data Material data Coating locking Coating of fitting Locking material Material screw connection Mechanical data Mounting data Mounting method Looking techniques	Ectionality Full duplex M16 x 1.5 SW19 3, 4, 6P inserted, screwed 3 1,5 kV I nickel plated nickel plated Brass Brass Brass Schraubgewinde Schraubgewinde



stay connected

Note on strain relief	Protect the connectors by suitable measures from mechanical loads, e.g. by the usage of cable ties.
Note on bending radius	Attention: Observe the permissible bending radii when laying cables, as the IP protection class can be endangered by excessive bending forces.
Approvals	
UL 50E	yes
Installation Cable	
Cable identification	794
Jacket Color	green
Type of Certificate	cURus
Amount stranding	1
Stranding	4 wires around Filler twisted
Cable shielding (type)	copper braid, tinned
Cable shielding (coverage)	85 %
Banding	Fleece, Foil
Filler	yes
wire arrangement	white, yellow, blue, orange
Cable weigth	75,87 g/m
Material jacket	PUR
Shore hardness jacket	89 Shore A
Freedom from ingredients (jacket)	lead-free, cadmium-free, CFC-free, halogen-free, silicone-free
Outer-diameter (jacket)	6,7 mm
Tolerance outer diameter (sheath)	±5%
Material inner jacket	FRNC
Color (inner jacket)	white
Material wire insulation	PE
Amount wires	4
Outer diameter insulation	1,55 mm
Outer diameter insulation Outer diameter tolerance core insulation	±5%
Shore hardness wire insulation	65 Shore D
Ingredient freeness wire insulation	lead-free, CFC-free, halogen-free
Amount strands (wire)	7
Diameter of single wires	22 AWG
Conductor crosssection (wire)	22 AWG
Material conductor wire	Stranded copper wire, bare
Nominal voltage AC max.	300 V
Current load capacity (standard)	to DIN VDE 0298-4
Current load capacity (standard) Current load capacity min. wire	4,8 A
Characteristic impedance	100 Ω ± 15 %
Electrical resistance line constant wire	55 Ω/km @ 20 °C
AC withstand voltage (wire - wire)	2 kV @ 60 s
Electrical capacity line constant (wire - wire)	52000 pF/km
Power frequency withstand voltage (wire - jacket)	2 kV @ 60 s
AC withstand voltage (wire - shield)	2 kV @ 60 s
Min. operating temperature (static)	-40 °C
Max. operating temperature (static)	80 °C
Operating temperature (inced)	-30 °C
Operating temperature min. (dynamic) Operating temperature max. (dynamic)	70 °C
Flame resistance	UL 1581 § 1090 IEC 60332-2-2 UL 1581 § 1100 FT2
chemical resistance	
Gasoline resistance	Good, application-related testing Good, application-related testing
Oil resistance	
OII 16919[d] ICE	Good, application-related testing DIN EN 60811-404



Bending radius (dynamic)

12 x Outer diameter