

M12 male 0° A-cod. with cable shielded

PUR 5x0.34 shielded gy UL/CSA+drag ch. 1.5m

Male straight M12, 5-pole shielded


with cable sleeves

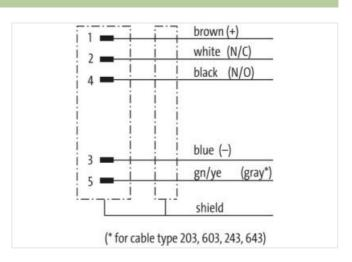
Plastic housings with good resistance against chemicals and oils.

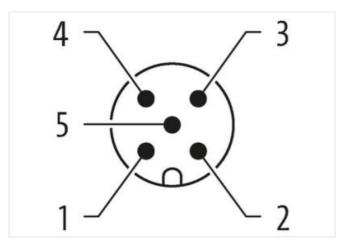
The resistance to aggressive media should be individually tested for your application. Further details on request. Further cable lengths on request.

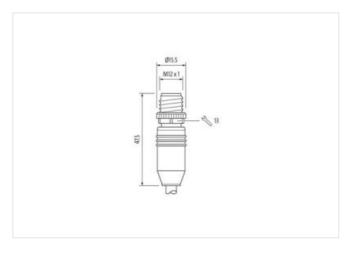
Link to Product

Illustration









Product may differ from Image













Cable length

1,5 m

Side 1

Tightening torque

0,6 Nm

The information in this Product-PDF has been compiled with the utmost care.

Liability for the correctness completeness and topicality of the information is restricted to gross negligence. Version: 2024-05-04



stay connected

Coaling contact opt planted Timead MT2 x 1 Coding A Material Coper alloy Material PUR Not of polices 5 Width across flate SW13 Degree of protection (EN ICC 60529) PGS, PGGK, IP67 Stide 2 STRIPPIN general (packet) Stide 2 STRIPPIN general (packet) Coating contact Quid patied ECLASS 20 2779218 ECLASS 30 2779218 ECLASS 40 2779218 ECLASS 10.1 27060311 ECLASS 10.2 27060311 ECLASS 10.2 27060311 E	Mounting mathed	incorted covering
Family construction from M12 more and m	Mounting method	inserted, screwed
Treed		-
Coding A Material contact Copper alloy Macrial PUR No. of poles 5 Width across fats SWI3 Degree of protection (IN ICC 60529) IP65, IP66K, IP67 Side 2 SWIST Stripping length (acket) 20 mm Coating contact gold plated Commercial date Commercial date ECLASS 0. 27279218 ECLASS 7.0 27279218 ECLASS 9.0 2779218 ECLASS 9.0 27600311 ECLASS 1.1.1 27060311 ECLASS 1.2.0 27060311		
Material contact Copper alloy Material PUR Worth across flats SW13 Degree of protection (ENEC 60529) IPSS, IPSS, IPSS Side 2 Stropping length (jacket) 20 mm Contang contant gold plated Contang contant gold plated Contang contant gold plated Contang contant gold plated Contang contant ECLASS-0.0 2779218 ECLASS-0.0 2779218 ECLASS-0.0 2779218 ECLASS-0.0 2779218 ECLASS-0.0 2779218 ECLASS-10.1 27069311 ECLASS-11.1 27069311 ECLASS-11.1 27069311 ECLASS-10.0 27069311 ECLASS-10.0 27069311 ECLASS-10.0 27069311 ECLASS-10.0 27069311 ECLASS-10.0 27069311 <		
Motorial PUR No. of poles 5 Begree of protection (EN EC 6059) IPSE, (PSR), (PS7) Side 2 Stripping length ((acket) 20 mm Coating contact gold plated Commercial data ECLASS-8.0 27279218 ECLASS-7.0 27279218 ECLASS-8.0 27090311 ECLASS-8.1.1 27000311 ECLASS-9.1.1 27000311 ECLASS-1.1.1 27000311 ECLASS-1.1.1 27000311 ECLASS-1.1.1 27000311 ECLASS-1.1.1 27000311 ECLASS-1.1.1 27000311 ECLASS-1.1.1 27000311 ECLASS-1.2.0 27000311 ECLASS-1.1.1 27000311 ECLASS-1.2.0 27000		
No. of poles 5 Width across [18th SWI3 Begres of protection (EN EC 60529) IP85, IP66K IP67 Side 2 Surpigning longh (jackel) Commercial date gold pated ECLASS-6.0 27279218 ECLASS-7.0 27279218 ECLASS-8.0 27279218 ECLASS-9.0 27799218 ECLASS-9.1 27060311 ECLASS-10.1 27060311 ECLASS-10.2 27060311 ECLASS-10.3 27060311 ECLASS-10.1 27060311 ECLASS-10.2 27060311 ECLASS-10.3 27060311 ECLASS-10.4 27060311 ECLASS-10.8 ECOLESS-10.0 ECLASS-10.1 27060311 ECLASS-10.1 27060311 ECLASS-10.1 27070311 ECLASS-10.2 27060311 ECLASS-10.3 270704011 ECLASS-10.1 27060311 ECLASS-10.2 27060311 ECLASS-10.2 27060311 ECLASS-10.2 27060311		
Width access files SW13 Degree of protection (EN IEC 60529) IP65, IP66K, IP67 Side 2 Stripping longth (jacket) 20 mm Coammonated access and ac		
Degree of protection (EN IEC 60529) IP65. IP66K, IP67 Side 2 Side 2 Side page (jacket) 20 mm Coating contact gold plated ECLASS 6.0 27279218 ECLASS 7.0 27279218 ECLASS 7.0 27279218 ECLASS 9.0 27060311 ECLASS 9.0 27060311 ECLASS 9.1.1 4879957923 27060311 ECLASS 9.0 27060311 ECLASS 9.0 27060311 ECLASS 9.0 2707031		
Side 2 Simpping length (jacket) 20 mm Coating contact gold pleted Commercial data EGLASS-6.0 27279218 EGLASS-7.0 27279218 EGLASS-9.0 27279218 EGLASS-9.0 27060311 EGLASS-10.1 27060311 EGLASS-11.1 27060311 EGLASS-12.0 27060311 EJECATOR COLLISION 30 V Operating voltage AC (IU-listed) 30 V		
Skipping length (jacket) 20 mm Coating contact gold plated Commercial data Commercial description ECLASS-6.0 27278218 ECLASS-7.0 27279218 ECLASS-9.0 27060311 ECLASS-9.1 27060311 ECLASS-10.1 27060311 ECLASS-11.0 27060311 ECLASS-12.0 27060311 ECLASS-12.0 27060311 ECLASS-12.0 27060311 ETIM-5.0 ECO1955 usuations failf number 85444290 GTIN 4048879657023 Packaging unit 1 Electrical data Suppty V Operating voltage AC max. 60 V Operating voltage AC max. 60 V Operating voltage AC (UL-listed) 30 V Current operating per contact max. 4 A Disponation 4 D Unrent operating per contact max. 4 A Visipping length (jacket) 20 mm Mounting set MIX x 1 Device protection Electrical	Degree of protection (EN IEC 60529)	IP65, IP66K, IP67
Coeming contact gold plated Commercial data ECLASS-0 27279218 ECLASS-0 27279218 ECLASS-0.0 27279218 ECLASS-10.1 27060311 ECLASS-11.1 27060311 ECLASS-11.1 27060311 ECLASS-12.0 27060311 ETIM-5.0 EC001855 coustorns staff number 85444290 GTIN 4048879857023 Packaging unit 1 Electrical data Supply Ceprating voltage AC max. 60 V Operating voltage AC (ML-listed) 30 V Operating voltage AC (ML-listed) 30 V Operating voltage AC (ML-listed) 30 V Outer operating per contact max. 4 A Biagnostics Status indication LED no Status indication Connection Maximum	Side 2	
Commercial data ECLASS-6.0 27279218 ECLASS-7.0 27279218 ECLASS-9.0 27090311 ECLASS-9.0 27090311 ECLASS-11.1 27060311 ECLASS-12.0 27060311 ECLASS-12.0 27060311 ECLASS-12.0 1001855 customs tarlff number 85444290 GTIN 4048879587023 Packaging unt 1 Electrical data Supply Operating voltage AC max. 60 V Operating voltage DC max. 60 V Operating voltage DC max. 60 V Operating voltage DC max. 30 V Operating voltage DC max. 4 A Diagnostics Status indication LED Status indication LED no Installation Commetion M12 x 1 Stripping length (facket) 20 mm Mounting set M12 x 1 Device protection Electrical Additional condition protection degree 3 Rated suge voltage 1,5 kV Material serve (some) (Electr	Stripping length (jacket)	20 mm
ECLASS-6.0 27279218 ECLASS-7.0 27279218 ECLASS-9.0 2700311 ECLASS-9.0.1 2700311 ECLASS-10.1 2700311 ECLASS-11.1 2700311 ECLASS-12.0 2700311 ECLASS-12.0 2700311 ECLASS-12.0 2700311 ETIM-5.0 EC001855 customs staff number 8544290 GTIN 404887957023 Packaging unit 1 Electrical data Supply V Operating voltage AC max. 60 V Operating voltage AC max. 60 V Operating voltage AC (UL-listed) 30 V Current operating per contact max. 4 A Diagnostics Status indication LED no Installation Connection Stripping length (jacket) Stripping length (jacket) 20 mm Mounting set M12 x t Device protection Electrical Additional condition protection degree inserted, screwed Pollution Degree 3 <td>Coating contact</td> <td>gold plated</td>	Coating contact	gold plated
ECLASS-7.0 27279218 ECLASS-8.0 27279218 ECLASS-9.0 27090311 ECLASS-10.1 27060311 ECLASS-11.1 27060311 ECLASS-12.0 27060311 ETIM-5.0 EC001855 customs tariff number 85444290 GTIN 4048879557023 Packaging unit 1 Electrical data Supply Voperating voltage AC max. Operating voltage AC max. 60 V Operating voltage AC (UL-listed) 30 V Status indication LED no Installation Connection Stripping length (gacket) Status indication LED no Installation Connection M12 x 1 Device protection Electrical Additional condition protection degree inserte	Commercial data	
ECLASS-7.0 27279218 ECLASS-8.0 27279218 ECLASS-9.0 27090311 ECLASS-10.1 27060311 ECLASS-11.1 27060311 ECLASS-12.0 27060311 ETIM-5.0 EC001855 customs tariff number 85444290 GTIN 4048879557023 Packaging unit 1 Electrical data Supply Voperating voltage AC max. Operating voltage AC max. 60 V Operating voltage AC (UL-listed) 30 V Status indication LED no Installation Connection Stripping length (gacket) Status indication LED no Installation Connection M12 x 1 Device protection Electrical Additional condition protection degree inserte	ECLASS_6.0	27270218
ECLASS-8.0 27279218 ECLASS-9.0 27660311 ECLASS-10.1 27660311 ECLASS-11.1 27660311 ECLASS-12.0 27660311 ECLASS-17.0 EC01855 coustoms tariff number 85444290 GTIN 4048879557023 packaging unt 1 Electrical data Supply Operating voltage AC max. 60 V Operating voltage AC max. 60 V Operating voltage AC (ULL-listed) 30 V Current operating per contact max. 4 A Diagnostics Status indication LED Status indication LED no Installation Connection Will x 1 Device protection Electrical Additional condition protection degree inserted, screwed Pollution Degree 3 Bated surge voltage 1,5 kV Material group (IEC 60664-1) 1 Mechanical data Mickeled Contour for corrugated hose without Mechanical data Material dista Tick die-assling		
ECLASS-9.0 27060311 ECLASS-10.1 27060311 ECLASS-11.1 27060311 ECLASS-12.0 27060311 ETIM-5.0 ECO01855 customs tariff number 85444290 GTIN 4048679557023 Packaging unit 1 Electrical data Supply V Operating voltage AC max. 60 V Operating voltage DC max. 4 A Operating voltage DC max. 4 A Diagnostics Status indication LED Status indication LED no Installation Connection V Stripping length (jacket) 20 mm Mounting set M12 x 1 Device protection Electrical Additional condition protection degree Pollution Degree 3 Rated surge voltage 1,5 kV Material group (IEC 60664-1) I Mechanical data Material data Vickeled		
ECLASS-10.1 27060311 ECLASS-12.0 27060311 ECLASS-12.0 27060311 ETIM-5.0 EC001855 customs tariff number 85444290 GTIN 404887957023 Packaging unit 1 Electrical data Supply Operating voltage AC max. 60 V Operating voltage DC max. 60 V Operating voltage DC (IU-listed) 30 V Operating voltage DC (IU-listed) 30 V Operating per contact max. 4 A Diagnostics Status indication LED no Installation Connection Status indication protection Impure the colspan="2">Impure		
ECLASS-1.1.1 27060311 ECLASS-12.0 27060311 ECLASS-12.0 EC001855 customs tariff number 85444290 GTIN 4048879557023 Packaging unit 1 Electrical data Supply Fleetrical data Supply Operating voltage AC max. 60 V Operating voltage AC (UL-listed) 30 V Operating voltage DC (UL-listed) 30 V Operating per contact max. 4 A Diagnostics Status indication LED Status indication Connection Installation Connection Stripping length (jacket) 20 mm Mounting set M12 x 1 Device protection Electrical Additional condition protection degree Pollution Degree 3 Rated surge voltage 1,5 kV Material group (IEC 60664-1) I Mechanical data Without Mechanical data Material data Vickeled Coating forking Nickeled Coating of fitting nickel plated Locking material Zinc die-casting <		
ECLASS-12.0 27060311 ETIM-5.0 EC001855 customs tariff number 85444290 GTIN 4048879557023 Packaging unit 1 Electrical data Supply UPCATA (CANADA) Operating voltage AC max. 60 V Operating voltage DC max. 60 V Operating voltage AC (UL-listed) 30 V Operating voltage DC (UL-listed) 30 V Current operating per contact max. 4 A Diagnostics V Status indication LED no Installation Connection V Stripping length (jacket) 20 mm Mounting set M12 x 1 Device protection Electrical Additional condition protection degree inserted, screwed Pollution Degree 3 Rated surge voltage 1,5 kV Material group (IEC 60664-1) 1 Mechanical data V Control or orrugated hose without Mechanical data Material data Vickeled Coating locking Nickeled Coating of fitting		
######################################		
customs tariff number 85444290 GTIN 4048879557023 Packaging unit 1 Electrical data Supply Felectrical data Supply Operating voltage AC max. 60 V Operating voltage PC (LL-listed) 30 V Operating voltage PC (LL-listed) 30 V Current operating per contact max. 4 A Diagnostics Status indication LED Installation Connection Stripping length (jacket) 20 mm Mounting set M12 x 1 Device protection Electrical Additional condition protection degree inserted, screwed Pollution Degree 3 Rated surge voltage 1,5 kV Material group (IEC 60664-1) 1 Mechanical data Material data Coating locking Nickeled Coating locking Nickeled Coating of litting nickel plated Locking material Zinc die-casting Mechanical data Mounting data <tr< td=""><td></td><td></td></tr<>		
GTIN 404887957023 Packaging unit 1 Electrical data Supply Operating voltage AC max. 60 V Operating voltage DC max. 60 V Operating voltage AC (UL-listed) 30 V Operating voltage DC (UL-listed) 30 V Current operating per contact max. 4 A Diagnostics Status indication LED no Installation Connection V Stripping length (jacket) 20 mm Mounting set M12 x 1 Device protection Electrical Additional condition protection degree inserted, screwed Pollution Degree 3 Rated surge voltage 1,5 kV Material group (IEC 60664-1) I Mechanical data V Contour for corrugated hose without Mechanical data Material data Vickeled Coating of lifting nickel plated Locking material Zinc die-casting Material screw connection Zinc die-casting Mechanical data Mounting data Mounting method		
Packaging unit 1 1 1 1 1 1 1 1 1		
Polition protection degree 3 15 kV Material group (JEC 60664-1) 1 1 1 1 1 1 1 1 1	-	
Operating voltage AC max. 60 V Operating voltage DC max. 60 V Operating voltage AC (UL-listed) 30 V Operating voltage DC (UL-listed) 30 V Current operating per contact max. 4 A Diagnostics Status indication LED no Installation Connection Stripping length (jacket) 20 mm Mounting set M12 x 1 Device protection Electrical Additional condition protection degree inserted, screwed Pollution Degree 3 Rated surge voltage 1,5 kV Material group (IEC 60664-1) I Mechanical data Wechanical data Material data Conting locking Nickeled Coating locking nickel plated Locking material Zinc die-casting Methanical data Mounting data Xinc die-casting Methanical data Mounting data Xinc die-casting Mounting method inserted, screwed, Shaking protection		'
Operating voltage DC max. 60 V Operating voltage AC (UL-listed) 30 V Operating voltage AC (UL-listed) 30 V Operating voltage CC (UL-listed) 30 V Current operating per contact max. 4 A Diagnostics Status indication LED no Installation Connection Stripping length (jacket) 20 mm Mounting set M12 x 1 Device protection Electrical Additional condition protection degree inserted, screwed Pollution Degree 3 Rated surge voltage 1,5 kV Material group (IEC 6664-1) I Mechanical data Contour for corrugated hose without Mechanical data Material data Coating of fitting nickel plated Locking material Zinc die-casting Material screw connection Zinc die-casting Mechanical data Mounting data Mounting method inserted, screwed, Shaking protection	Electrical data Supply	
Operating voltage AC (UL-listed) 30 V Operating voltage DC (UL-listed) 30 V Current operating per contact max. 4 A Diagnostics Status indication LED Installation Connection Stripping length (jacket) 20 mm Mounting set M12 x 1 Device protection Electrical Additional condition protection degree inserted, screwed Pollution Degree 3 Rated surge voltage 1,5 kV Material group (IEC 60664-1) I Mechanical data Contour for corrugated hose without Mechanical data Material data Coating locking Nickeled Coating of fitting nickel plated Locking material Zinc die-casting Material screw connection Zinc die-casting Mechanical data Mounting data Mounting method inserted, screwed, Shaking protection	Operating voltage AC max.	60 V
Operating voltage DC (UL-listed) 30 V Current operating per contact max. 4 A Diagnostics Status indication LED Installation Connection Stripping length (jacket) 20 mm Mounting set M12 x 1 Device protection Electrical Additional condition protection degree inserted, screwed Pollution Degree 3 Rated surge voltage 1,5 kV Mechanical data Contour for corrugated hose without Mechanical data Material data Coating locking Nickeled Coating of fitting nickel plated Locking material Zinc die-casting Material screw connection Zinc die-casting Mechanical data Mounting data Munting method inserted, screwed, Shaking protection		60 V
Current operating per contact max. Diagnostics Status indication LED no Installation Connection Stripping length (jacket) 20 mm Mounting set M12 x 1 Device protection Electrical Additional condition protection degree inserted, screwed Pollution Degree 3 Rated surge voltage 1,5 kV Material group (IEC 60664-1) I Mechanical data Contour for corrugated hose without Mechanical data Material data Coating locking Nickeled Coating of fitting nickel plated Locking material Material screw connection Zinc die-casting Methanical data Mounting data Mechanical data Mounting data Mounting method inserted, screwed, Shaking protection		
Status indication LED no Installation Connection Stripping length (jacket) 20 mm Mounting set M12 x 1 Device protection Electrical Additional condition protection degree inserted, screwed Pollution Degree 3 Rated surge voltage 1,5 kV Material group (IEC 60664-1) 1 Mechanical data Contour for corrugated hose without Mechanical data Material data Coating locking Nickeled Coating of fitting nickel plated Locking material screw connection Zinc die-casting Mechanical data Mounting data Mounting method inserted, screwed, Shaking protection		30 V
Status indication LED no Installation Connection Stripping length (jacket) 20 mm Mounting set M12 x 1 Device protection Electrical Additional condition protection degree inserted, screwed Pollution Degree 3 Rated surge voltage 1,5 kV Material group (IEC 60664-1) I Mechanical data Contor for corrugated hose without Mechanical data Material data Coating locking Nickeled Coating of fitting nickel plated Locking material Size we connection inserted, screwed, Shaking protection	Current operating per contact max.	4 A
Installation Connection Stripping length (jacket) 20 mm Mounting set M12 x 1 Device protection Electrical Additional condition protection degree inserted, screwed Pollution Degree 3 Rated surge voltage 1,5 kV Material group (IEC 60664-1) I Mechanical data Contour for corrugated hose without Mechanical data Material data Coating locking Nickeled Coating of fitting nickel plated Locking material connection Zinc die-casting Material screw connection Zinc die-casting Mechanical data Mounting data Mounting method inserted, screwed, Shaking protection	Diagnostics	
Stripping length (jacket) 20 mm Mounting set M12 x 1 Device protection Electrical Additional condition protection degree inserted, screwed Pollution Degree 3 Rated surge voltage 1,5 kV Material group (IEC 60664-1) I Mechanical data Contour for corrugated hose without Mechanical data Material data Coating locking Nickeled Coating of fitting nickel plated Locking material Locking material screw connection inserted, screwed, Shaking protection	Status indication LED	no
Stripping length (jacket) 20 mm Mounting set M12 x 1 Device protection Electrical Additional condition protection degree inserted, screwed Pollution Degree 3 Rated surge voltage 1,5 kV Material group (IEC 60664-1) I Mechanical data Contour for corrugated hose without Mechanical data Material data Coating locking Nickeled Coating of fitting nickel plated Locking material Locking material screw connection inserted, screwed, Shaking protection	Installation Connection	
Mounting set M12 x 1 Povice protection Electrical Additional condition protection degree inserted, screwed Pollution Degree 3 Rated surge voltage 1,5 kV Material group (IEC 60664-1) I Mechanical data Contour for corrugated hose without Mechanical data Material data Coating locking Nickeled Coating of fitting nickel plated Locking material Locking material screw connection Zinc die-casting Mechanical data Mounting data Mechanical data Mounting data Mounting method inserted, screwed, Shaking protection		20 mm
Device protection Electrical Additional condition protection degree inserted, screwed Pollution Degree 3 Rated surge voltage 1,5 kV Material group (IEC 60664-1) I Mechanical data Contour for corrugated hose without Mechanical data Material data Coating locking Nickeled Coating of fitting nickel plated Locking material Device protection Electrical Additional condition protection binserted, screwed, Shaking protection		
Additional condition protection degree inserted, screwed Pollution Degree 3 Rated surge voltage 1,5 kV Material group (IEC 60664-1) I Mechanical data Contour for corrugated hose without Mechanical data Material data Coating locking Nickeled Coating of fitting nickel plated Locking material Zinc die-casting Material screw connection Zinc die-casting Mechanical data Mounting data Mounting method inserted, screwed, Shaking protection		IVITZ X T
Pollution Degree 3 Rated surge voltage 1,5 kV Material group (IEC 60664-1) I Mechanical data Contour for corrugated hose without Mechanical data Material data Coating locking Nickeled Coating of fitting nickel plated Locking material Zinc die-casting Material screw connection Zinc die-casting Mechanical data Mounting data Mounting method inserted, screwed, Shaking protection	Device protection Electrical	
Rated surge voltage 1,5 kV Material group (IEC 60664-1) I Mechanical data Contour for corrugated hose without Mechanical data Material data Coating locking Nickeled Coating of fitting nickel plated Locking material Zinc die-casting Material screw connection Zinc die-casting Mechanical data Mounting data Mounting method inserted, screwed, Shaking protection	Additional condition protection degree	inserted, screwed
Material group (IEC 60664-1) Mechanical data Contour for corrugated hose without Mechanical data Material data Coating locking Nickeled Coating of fitting nickel plated Locking material Zinc die-casting Material screw connection Zinc die-casting Mechanical data Mounting data Mounting method inserted, screwed, Shaking protection	Pollution Degree	
Mechanical data Contour for corrugated hose without Mechanical data Material data Coating locking Nickeled Coating of fitting nickel plated Locking material Zinc die-casting Material screw connection Zinc die-casting Mechanical data Mounting data Mounting method inserted, screwed, Shaking protection	Rated surge voltage	1,5 kV
Contour for corrugated hose without Mechanical data Material data Coating locking Nickeled Coating of fitting nickel plated Locking material Zinc die-casting Material screw connection Zinc die-casting Mechanical data Mounting data Mounting method inserted, screwed, Shaking protection	Material group (IEC 60664-1)	ı
Mechanical data Material data Coating locking Nickeled Coating of fitting nickel plated Locking material Zinc die-casting Material screw connection Zinc die-casting Mechanical data Mounting data Mounting method inserted, screwed, Shaking protection	Mechanical data	
Coating locking Nickeled Coating of fitting nickel plated Locking material Zinc die-casting Material screw connection Zinc die-casting Mechanical data Mounting data Mounting method inserted, screwed, Shaking protection	Contour for corrugated hose	without
Coating of fitting nickel plated Locking material Zinc die-casting Material screw connection Zinc die-casting Mechanical data Mounting data Mounting method inserted, screwed, Shaking protection	Mechanical data Material data	
Coating of fitting nickel plated Locking material Zinc die-casting Material screw connection Zinc die-casting Mechanical data Mounting data Mounting method inserted, screwed, Shaking protection	Coating locking	Nickeled
Locking material Zinc die-casting Material screw connection Zinc die-casting Mechanical data Mounting data Mounting method inserted, screwed, Shaking protection	Coating of fitting	nickel plated
Material screw connection Zinc die-casting Mechanical data Mounting data Mounting method inserted, screwed, Shaking protection	Locking material	· · · · · · · · · · · · · · · · · · ·
Mechanical data Mounting data Mounting method inserted, screwed, Shaking protection	Material screw connection	
Mounting method inserted, screwed, Shaking protection	Mechanical data Mounting data	
Environmental characteristics Climatic	Mounting method	inserted, screwed, Shaking protection
	Environmental characteristics Climatic	



stay connected

Operating temperature min.	-25 °C
Operating temperature max.	85 °C
Additional condition temperature range	depending on cable quality
Important installation notes	
Note on strain relief	Protect the connectors by suitable measures from mechanical loads, e.g. by the usage of cable ties.
Note on bending radius	Attention: Observe the permissible bending radii when laying cables, as the IP protection class can be endangered by excessive bending forces.
Conformity	
Product standard	DIN EN 61076-2-101 (M12)
Installation Cable	
	040
Cable identification	243
Cable Type	3
Jacket Color	gray
Type of Certificate	cURus
Amount stranding	1
Stranding	5 wires around Core filler twisted
Cable shielding (type)	copper braid, tinned
Cable shielding (coverage)	80 %
Banding	Fleece, Foil
Filler	yes
vire arrangement	brown, black, blue, white, gray
Traversing distance (C-track)	5 m @ 25 °C horizontal
Cable weigth	57,2 g/m
Material jacket	PUR
Shore hardness jacket	90 ± 5 Shore A
reedom from ingredients (jacket)	lead-free, cadmium-free, CFC-free, halogen-free, silicone-free
Outer-diameter (jacket)	5,6 mm
Tolerance outer diameter (sheath)	±5%
Material wire insulation	PP
Amount wires	5
Outer diameter insulation	1,25 mm
Outer diameter tolerance core insulation	± 5 %
Shore hardness wire insulation	70 ± 5 Shore D
ngredient freeness wire insulation	lead-free, cadmium-free, CFC-free, halogen-free, silicone-free
Amount strands (wire)	42
Diameter of single wires	0,1 mm
Conductor crosssection (wire)	0,34 mm ²
Material conductor wire	Stranded copper wire, bare
Conductor type (wire)	strand class 6
Nominal voltage AC max.	300 V
Current load capacity (standard)	to DIN VDE 0298-4
Current load capacity min. wire	4,5 A
Electrical resistance line constant wire	57 Ω/km @ 20 °C
AC withstand voltage (wire - wire)	2 kV @ 60 s
Power frequency withstand voltage (wire - acket)	2 kV @ 60 s
AC withstand voltage (wire - shield)	2 kV @ 60 s
Ain. operating temperature (static)	-40 °C
Max. operating temperature (fixed)	80 °C / 90 °C @ 10000 h Operation
Operating temperature min. (dynamic)	-25 °C
Operating temperature max. (dynamic)	80 °C / 90 °C @ 10000 h Operation
Flame resistance	IEC 60332-2-2 UL 1581 § 1100 FT2 UL 1581 § 1090
chemical resistance	Good, application-related testing



Oil resistance	Good, application-related testing DIN EN 60811-404
Bending radius (fixed)	5 x Outer diameter
Bending radius (dynamic)	10 x Outer diameter
Travel speed (C-track)	5 Mio. @ 25 °C
No. of torsion cycles	2 Mio.
Torsion stress	± 30 °/m
Torsion speed	35 cycles/min