

M12 male 0° D-cod. / RJ45 male 0° shielded

PUR 1x4xAWG22 shielded gn UL/CSA+drag ch. 40m

Male straight – male straight M12 – RJ45, 4-pole D-coded shielded Ethernet CAT5

Further cable lengths on request.

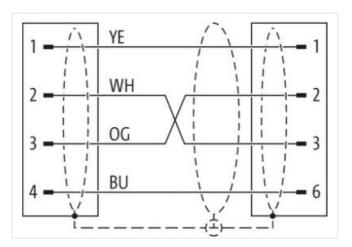
Plastic housings with good resistance against chemicals and oils.

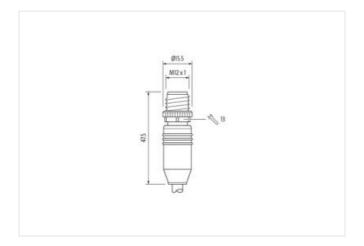
The resistance to aggressive media should be individually tested for your application. Further details on request.

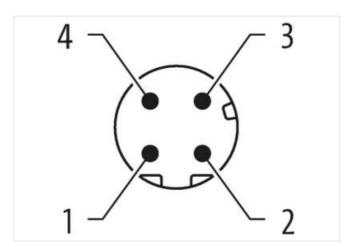
Link to Product

Illustration





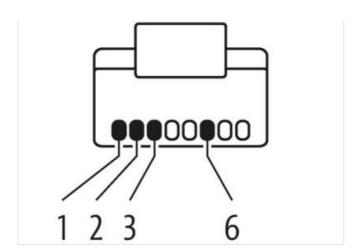






stay connected





Product may differ from Image















Cable length	40 m
Side 1	
Tightening torque	0,6 Nm
Mounting method	inserted, screwed
Family construction form	M12
Thread	M12 x 1
Cable outlet	straight
Coding	D
Material	PUR
No. of poles	4
Width across flats	SW13
Degree of protection (EN IEC 60529)	IP67
Side 2	
Mounting method	pluggable
Family construction form	RJ45
Cable outlet	straight
Material	PUR
No. of poles	4
Degree of protection (EN IEC 60529)	IP20
Commercial data	
ECLASS-6.0	27061801
ECLASS-6.1	27060307
ECLASS-7.0	27060307
ECLASS-8.0	27060307
ECLASS-9.0	27060307
ECLASS-10.1	27060307
ECLASS-11.1	27060307
ECLASS-12.0	27060307
ETIM-5.0	EC002599
customs tariff number	85444290
GTIN	4048879680936
Packaging unit	1
EL	



stay connected

Operating voltage DC max.	60 V
Current operating per contact max.	1,5 A
	1,0 10
Industrial communication	
Transfer parameters	CAT5, Class D (ISO/IEC 11801:2002), (EN 50173-1)
Data transmission rate max.	100 MBit/s
Industrial communication Ethernet func	tionality
duplex	Full duplex
Device protection Electrical	
Additional condition protection degree	inserted, screwed
Pollution Degree	3
Rated surge voltage	1 kV
Material group (IEC 60664-1)	I
Mechanical data	
Contour for corrugated hose	without
-	WILLOUI
Mechanical data Material data	
Coating locking	Nickeled
Locking material	Zinc die-casting
Mechanical data Mounting data	
Mounting method	inserted, screwed, Shaking protection
Environmental characteristics Climatic	
Operating temperature min.	-25 °C
Operating temperature max.	85 °C
Additional condition temperature range	depending on cable quality
Important installation notes	
Note on strain relief	Protect the connectors by suitable measures from mechanical loads, e.g. by the usage of cable ties.
	Attention: Observe the permissible bending radii when laying cables, as the IP protection class can be
Note on bending radius	endangered by excessive bending forces.
Conformity	
Product standard	DIN EN 61076-2-101 (M12)
Installation Cable	
wire arrangement	white valley blue erange
Cable identification	white, yellow, blue, orange 659
Jacket Color	green
Type of Certificate	cURus
Amount stranding	1
Stranding	4 wires around Core filler twisted
Cable shielding (type)	copper braid, tinned
Cable shielding (coverage)	85 %
Banding	Fleece, Foil
Filler	yes
wire arrangement	white, yellow, blue, orange
Cable weigth	89,1 g/m
Material jacket	PUR
Shore hardness jacket	90 ± Shore A
Freedom from ingredients (jacket)	lead-free, CFC-free, halogen-free
Outer-diameter (jacket)	7,4 mm
Tolerance outer diameter (sheath)	± 5 %
Material inner jacket	TPE-V
Color (inner jacket)	white
Material wire insulation	PE



Outer diameter insulation 1,4 mm Outer diameter tolerance core insulation ± 5 % Shore hardness wire insulation 65 Shore D Ingredient freeness wire insulation lead-free, CFC-free, halogen-free Amount strands (wire) 7 Diameter of single wires 22 AWG Conductor crosssection (wire) 22 AWG Material conductor wire Stranded copper wire, bare Nominal voltage AC max. 60 V Current load capacity (standard) to DIN VDE 0298-4 Current load capacity min. wire 4,8 A Characteristic impedance 100 Ω ± 15 % Electrical resistance line constant wire 4,8 A AC withstand voltage (wire - wire) 2 kV @ 60 s Electrical capacity line constant (wire - wire) 2 kV @ 60 s Electrical capacity line constant (wire - wire) 2 kV @ 60 s AC withstand voltage (wire - shield) 2 kV @ 60 s Isolation resistance 5000 MΩ x km Min. operating temperature (fixed) 30 °C Operating temperature min. (dynamic) 30 °C Operating temperature min. (dynamic) 30 °C	Amount wires	4
Shore hardness wire insulation 65 Shore D Ingradient freeness wire insulation lead-free, CFC-free, halogen-free Amount strands (wire) 7 Diameter of single wires 22 AWG Conductor crosssection (wire) 22 AWG Material conductor wire Stranded copper wire, bare Nominal voltage AC max. 60 V Current load capacity (standard) to DIN VDE 0298-4 Current load capacity min. wire 4,8 A Characteristic impedance 100 Ω ± 15 % Electrical resistance line constant wire 55 Ω/km @ 20 °C AC withstand voltage (wire - wire) 2 kV @ 60 s Electrical capacity line constant (wire - wire) 2 kV @ 60 s Electrical capacity line constant (wire - wire) 2 kV @ 60 s Electrical capacity line constant (wire - wire) 2 kV @ 60 s Electrical capacity line constant (wire - wire) 2 kV @ 60 s Isolation resistand voltage (wire - shield) 2 kV @ 60 s Isolation resistance 5000 MΩ × km Min. operating temperature (static) 40 °C Max. operating temperature (static) 70 °C Flame resistance <	Outer diameter insulation	1,4 mm
Ingredient freeness wire insulation lead-free, CFC-free, halogen-free Amount strands (wire) 7 Diameter of single wires 22 AWG Conductor crosssection (wire) 22 AWG Material conductor wire Stranded copper wire, bare Nominal voltage AC max. 60 V Current load capacity (standard) to DIN VDE 0298-4 Current load capacity (standard) to DIN VDE 0298-4 Current load capacity min. wire 4,8 A Characteristic impedance 100 Ω± 15 % Electrical resistance line constant wire 55 Ω/km @ 20 °C AC withstand voltage (wire - wire) 2 kV @ 60 s Electrical capacity line constant (wire - wire) 50000 pF/km Power frequency withstand voltage (wire - iacket) 2 kV @ 60 s Isolation resistance 5000 MΩ × km Min. operating temperature (static) 40 °C Max. operating temperature (static) 40 °C Operating temperature min. (dynamic) 70 °C Flame resistance UL 1581 § 1100 FT2 IEC 60332-2-2 UL 1581 § 1090 chemical resistance Good, application-related testing Gasoline resistance DIN E 60811-404 Good, application-related testing Gasoline resistance DIN E 60811-404 Good, application-related testing Bending radius (fixed) 5 × Outer diameter Bending radius (fixed) 2 Min. of the control of the	Outer diameter tolerance core insulation	±5%
Amount strands (wire) 7 Diameter of single wires 22 AWG Conductor crosssection (wire) 22 AWG Material conductor wire Stranded copper wire, bare Nominal voltage AC max. 60 V Current load capacity (standard) to DIN VDE 0298-4 Current load capacity (standard) 55 0/km @ 20 °C Current load capacity min. wire 4,8 A Characteristic impedance 100 Ω ± 15 % Electrical resistance line constant wire 55 0/km @ 20 °C AC withstand voltage (wire - wire) 2 kV @ 60 s Electrical capacity line constant (wire - wire) 50000 pF/km Power frequency withstand voltage (wire - iacket) 2 kV @ 60 s Isolation resistance 5000 MΩ × km Min. operating temperature (static) 40 °C Max. operating temperature (static) 40 °C Max. operating temperature min. (dynamic) 70 °C Flame resistance UL 1581 § 1100 FT2 IEC 60332-2-2 UL 1581 § 1090 Chemical resistance Good, application-related testing Gasoline resistance DIN E 60811-404 Good, application-related testing Bending radius (fixed) 5 × Outer diameter Bending radius (fixed) 5 m	Shore hardness wire insulation	65 Shore D
Diameter of single wires 22 AWG Conductor crosssection (wire) 22 AWG Material conductor wire Stranded copper wire, bare Nominal voltage AC max. 60 V Current load capacity (standard) to DIN VDE 0298-4 Current load capacity min. wire 4,8 A Characteristic impedance $100 \Omega \pm 15 \%$ Electrical resistance line constant wire $55 \Omega / \text{km} \otimes 20 \text{ °C}$ AC withstand voltage (wire - wire) $2 \text{ kV} \otimes 60 \text{ s}$ Electrical capacity line constant (wire - wire) $2 \text{ kV} \otimes 60 \text{ s}$ Electrical capacity line constant voltage (wire - wire) $2 \text{ kV} \otimes 60 \text{ s}$ Electrical capacity line constant voltage (wire - wire) $2 \text{ kV} \otimes 60 \text{ s}$ AC withstand voltage (wire - shield) $2 \text{ kV} \otimes 60 \text{ s}$ Electrical resistance $5000 \text{ M}\Omega \times \text{km}$ Min. operating temperature (static) 40 °C Max. operating temperature (static) 40 °C Max. operating temperature (fixed) 80 °C Operating temperature max. (dynamic) 70 °C Flame resistance 0 Codd , application-related testing 0 codd . So 0 codd and 0 codd and 0 codd and 0 codd and 0 codd application-related testing 0 codd and 0 codd and 0 codd and 0 codd and $0 codd$	Ingredient freeness wire insulation	lead-free, CFC-free, halogen-free
Conductor crosssection (wire) 22 AWG Material conductor wire Stranded copper wire, bare Nominal voltage AC max. 60 V Current load capacity (standard) to DIN VDE 0298-4 Current load capacity min. wire 4,8 A Characteristic impedance 100 Ω± 15 % Electrical resistance line constant wire 55 Ω/km @ 20 °C AC withstand voltage (wire - wire) 2 kV @ 60 s Electrical capacity line constant (wire - wire) 50000 pF/km Power frequency withstand voltage (wire - shield) 2 kV @ 60 s AC withstand voltage (wire - shield) 2 kV @ 60 s Isolation resistance 5000 MΩ × km Min. operating temperature (static) -40 °C Max. operating temperature (fixed) 80 °C Operating temperature min. (dynamic) -30 °C Operating temperature max. (dynamic) 70 °C Flame resistance UL 1581 § 1100 FT2 IEC 60332-2-2 UL 1581 § 1090 chemical resistance Good, application-related testing Gasoline resistance Good, application-related testing Oil resistance DIN EN 60811-404 Good, application-related testing	Amount strands (wire)	7
Material conductor wire Stranded copper wire, bare Nominal voltage AC max. 60 V Current load capacity (standard) to DIN VDE 0298-4 Current load capacity min. wire 4,8 A Characteristic impedance 100 Ω ± 15 % Electrical resistance line constant wire 55 Ω/km @ 20 °C AC withstand voltage (wire - wire) 2 kV @ 60 s Electrical capacity line constant (wire - wire) 50000 pF/km Power frequency withstand voltage (wire - sield) 2 kV @ 60 s Isolation resistance 5000 MΩ × km Min. operating temperature (static) -40 °C Max. operating temperature (fixed) 80 °C Operating temperature min. (dynamic) -30 °C Operating temperature max. (dynamic) 70 °C Flame resistance UL 1581 § 1100 FT2 IEC 60332-2-2 UL 1581 § 1090 chemical resistance Good, application-related testing Gasoline resistance Good, application-related testing Oil resistance DIN EN 60811-404 Good, application-related testing Bending radius (fixed) 5 × Outer diameter Bending radius (dynamic) 12 × Outer diameter	Diameter of single wires	22 AWG
Nominal voltage AC max. 60 V Current load capacity (standard) to DIN VDE 0298-4 Current load capacity min. wire 4,8 A Characteristic impedance 100 Ω ± 15 % Electrical resistance line constant wire 55 Ω /km @ 20 °C AC withstand voltage (wire - wire) 2 kV @ 60 s Electrical capacity line constant (wire - wire) 50000 pF/km Power frequency withstand voltage (wire - shield) 2 kV @ 60 s Esolation resistance 5000 M Ω × km Min. operating temperature (static) 40 °C Max. operating temperature (fixed) 80 °C Operating temperature min. (dynamic) -30 °C Operating temperature max. (dynamic) 70 °C Flame resistance Good, application-related testing Gasoline resistance Good, application-related testing Gasoline resistance DIN EN 60811-404 Good, application-related testing Bending radius (fixed) 5 × Outer diameter No. of bending cycles (C-track) 5 m	Conductor crosssection (wire)	22 AWG
Current load capacity (standard) to DIN VDE 0298-4 Current load capacity min. wire 4,8 A Characteristic impedance $100 \Omega \pm 15 \%$ Electrical resistance line constant wire $55 \Omega / \text{km} \oplus 20 ^{\circ} \text{C}$ AC withstand voltage (wire - wire) $2 \text{ kV} \oplus 60 \text{ s}$ Electrical capacity line constant (wire - wire) 550000pF/km Power frequency withstand voltage (wire - jacket) $2 \text{ kV} \oplus 60 \text{ s}$ Isolation resistance $5000 \text{M}\Omega \times \text{km}$ Min. operating temperature (static) $40 ^{\circ} \text{C}$ Max. operating temperature (fixed) $80 ^{\circ} \text{C}$ Operating temperature min. (dynamic) $70 ^{\circ} \text{C}$ Flame resistance $000 \text{m} \times \text$	Material conductor wire	Stranded copper wire, bare
Current load capacity min. wire 4.8 A Characteristic impedance $100 \Omega \pm 15 \%$ Electrical resistance line constant wire $55 \Omega / \text{km} \otimes 20 ^{\circ}\text{C}$ AC withstand voltage (wire - wire) $2 \text{ kV} \otimes 60 \text{s}$ Electrical capacity line constant (wire - wire) 50000pF/km Power frequency withstand voltage (wire - $2 \text{ kV} \otimes 60 \text{s}$ AC withstand voltage (wire - shield) $2 \text{ kV} \otimes 60 \text{s}$ Isolation resistance $5000 \text{M}\Omega \times \text{km}$ Min. operating temperature (static) $-40 ^{\circ}\text{C}$ Max. operating temperature (fixed) $80 ^{\circ}\text{C}$ Operating temperature min. (dynamic) $-30 ^{\circ}\text{C}$ Operating temperature max. (dynamic) $-70 ^{\circ}\text{C}$ Flame resistance $-100 \text{km} \times 100 $	Nominal voltage AC max.	60 V
Characteristic impedance 100 Ω ± 15 % Electrical resistance line constant wire 55 Ω/km @ 20 °C AC withstand voltage (wire - wire) 2 kV @ 60 s Electrical capacity line constant (wire - wire) 50000 pF/km Power frequency withstand voltage (wire - jacket) 2 kV @ 60 s AC withstand voltage (wire - shield) 2 kV @ 60 s Isolation resistance 5000 MΩ × km Min. operating temperature (static) -40 °C Max. operating temperature (fixed) 80 °C Operating temperature min. (dynamic) -30 °C Operating temperature max. (dynamic) 70 °C Flame resistance UL 1581 § 1100 FT2 IEC 60332-2-2 UL 1581 § 1090 chemical resistance Good, application-related testing Gasoline resistance Good, application-related testing Oil resistance DIN EN 60811-404 Good, application-related testing Bending radius (fixed) 5 x Outer diameter Bending radius (dynamic) 12 x Outer diameter Bending radius (dynamic) 12 x Outer diameter No. of bending cycles (C-track) 2 Mio. Traversing distance (C-track) 5 m	Current load capacity (standard)	to DIN VDE 0298-4
Electrical resistance line constant wire 55 Ω/km @ 20 °C AC withstand voltage (wire - wire) 2 kV @ 60 s Electrical capacity line constant (wire - wire) 50000 pF/km Power frequency withstand voltage (wire - jacket) 2 kV @ 60 s AC withstand voltage (wire - shield) 2 kV @ 60 s Isolation resistance 5000 MΩ × km Min. operating temperature (static) -40 °C Max. operating temperature (fixed) 80 °C Operating temperature min. (dynamic) -30 °C Operating temperature max. (dynamic) 70 °C Flame resistance UL 1581 § 1100 FT2 IEC 60332-2-2 UL 1581 § 1090 chemical resistance Good, application-related testing Gasoline resistance DIN EN 60811-404 Good, application-related testing Oil resistance DIN EN 60811-404 Good, application-related testing Bending radius (fixed) 5 x Outer diameter Bending radius (dynamic) 12 x Outer diameter No. of bending cycles (C-track) 2 Mio. Traversing distance (C-track) 5 m	Current load capacity min. wire	4,8 A
AC withstand voltage (wire - wire) 2 kV @ 60 s Electrical capacity line constant (wire - wire) 50000 pF/km Power frequency withstand voltage (wire - jacket) 2 kV @ 60 s RC withstand voltage (wire - shield) 2 kV @ 60 s Isolation resistance 5000 MΩ × km Min. operating temperature (static) -40 °C Max. operating temperature (fixed) 80 °C Operating temperature min. (dynamic) -30 °C Operating temperature max. (dynamic) 70 °C Flame resistance UL 1581 § 1100 FT2 IEC 60332-2-2 UL 1581 § 1090 chemical resistance Good, application-related testing Gasoline resistance DIN EN 60811-404 Good, application-related testing Bending radius (fixed) 5 × Outer diameter Bending radius (dynamic) 12 × Outer diameter No. of bending cycles (C-track) 2 Mio. Traversing distance (C-track) 5 m	Characteristic impedance	100 Ω ± 15 %
Electrical capacity line constant (wire - wire) 50000 pF/km Power frequency withstand voltage (wire - jacket) 2 kV @ 60 s AC withstand voltage (wire - shield) 2 kV @ 60 s Isolation resistance 5000 MΩ × km Min. operating temperature (static) -40 °C Max. operating temperature (fixed) 80 °C Operating temperature min. (dynamic) -30 °C Operating temperature max. (dynamic) 70 °C Flame resistance UL 1581 § 1100 FT2 IEC 60332-2-2 UL 1581 § 1090 chemical resistance Good, application-related testing Gasoline resistance DIN EN 60811-404 Good, application-related testing Bending radius (fixed) 5 × Outer diameter Bending radius (dynamic) 12 × Outer diameter No. of bending cycles (C-track) 5 m	Electrical resistance line constant wire	55 Ω/km @ 20 °C
Power frequency withstand voltage (wire - jacket) AC withstand voltage (wire - shield) 2 kV @ 60 s Isolation resistance 5000 M Ω × km Min. operating temperature (static) 40 °C Max. operating temperature (fixed) 80 °C Operating temperature min. (dynamic) 70 °C Operating temperature max. (dynamic) 70 °C Flame resistance UL 1581 § 1100 FT2 IEC 60332-2-2 UL 1581 § 1090 chemical resistance Good, application-related testing Gasoline resistance Good, application-related testing Oil resistance DIN EN 60811-404 Good, application-related testing Bending radius (fixed) 5 x Outer diameter Bending radius (dynamic) 12 x Outer diameter No. of bending cycles (C-track) 5 m	AC withstand voltage (wire - wire)	2 kV @ 60 s
jacket)2 kV @ 60 sAC withstand voltage (wire - shield)2 kV @ 60 sIsolation resistance5000 MΩ × kmMin. operating temperature (static)-40 °CMax. operating temperature (fixed)80 °COperating temperature min. (dynamic)-30 °COperating temperature max. (dynamic)70 °CFlame resistanceUL 1581 § 1100 FT2 IEC 60332-2-2 UL 1581 § 1090chemical resistanceGood, application-related testingGasoline resistanceGood, application-related testingOil resistanceDIN EN 60811-404 Good, application-related testingBending radius (fixed)5 × Outer diameterBending radius (dynamic)12 × Outer diameterNo. of bending cycles (C-track)2 Mio.Traversing distance (C-track)5 m	Electrical capacity line constant (wire - wire)	50000 pF/km
Isolation resistance $5000 \text{ M}\Omega \times \text{km}$ Min. operating temperature (static) $-40 ^{\circ}\text{C}$ Max. operating temperature (fixed) $80 ^{\circ}\text{C}$ Operating temperature min. (dynamic) $-30 ^{\circ}\text{C}$ Operating temperature max. (dynamic) $70 ^{\circ}\text{C}$ Flame resistanceUL 1581 § 1100 FT2 IEC 60332-2-2 UL 1581 § 1090chemical resistanceGood, application-related testingGasoline resistanceGood, application-related testingOil resistanceDIN EN 60811-404 Good, application-related testingBending radius (fixed) $5 \times \text{Outer diameter}$ Bending radius (dynamic) $12 \times \text{Outer diameter}$ No. of bending cycles (C-track) 2 Mio. Traversing distance (C-track) 5 m		2 kV @ 60 s
Min. operating temperature (static) Max. operating temperature (fixed) 80 °C Operating temperature min. (dynamic) Operating temperature max. (dynamic) 70 °C Flame resistance UL 1581 § 1100 FT2 IEC 60332-2-2 UL 1581 § 1090 chemical resistance Good, application-related testing Gasoline resistance Good, application-related testing Oil resistance DIN EN 60811-404 Good, application-related testing Bending radius (fixed) 5 x Outer diameter Bending radius (dynamic) 12 x Outer diameter No. of bending cycles (C-track) 5 m	AC withstand voltage (wire - shield)	2 kV @ 60 s
Max. operating temperature (fixed) 80 °C Operating temperature min. (dynamic) -30 °C Operating temperature max. (dynamic) 70 °C Flame resistance UL 1581 § 1100 FT2 IEC 60332-2-2 UL 1581 § 1090 chemical resistance Good, application-related testing Gasoline resistance Good, application-related testing Oil resistance DIN EN 60811-404 Good, application-related testing Bending radius (fixed) 5 x Outer diameter Bending radius (dynamic) 12 x Outer diameter No. of bending cycles (C-track) 2 Mio. Traversing distance (C-track) 5 m	Isolation resistance	5000 MΩ × km
Operating temperature min. (dynamic) Operating temperature max. (dynamic) 70 °C Flame resistance UL 1581 § 1100 FT2 IEC 60332-2-2 UL 1581 § 1090 chemical resistance Good, application-related testing Gasoline resistance Oil resistance DIN EN 60811-404 Good, application-related testing Bending radius (fixed) 5 x Outer diameter Bending radius (dynamic) 12 x Outer diameter No. of bending cycles (C-track) 5 m	Min. operating temperature (static)	-40 °C
Operating temperature max. (dynamic) 70 °C Flame resistance UL 1581 § 1100 FT2 IEC 60332-2-2 UL 1581 § 1090 chemical resistance Good, application-related testing Gasoline resistance Good, application-related testing Oil resistance DIN EN 60811-404 Good, application-related testing Bending radius (fixed) 5 x Outer diameter Bending radius (dynamic) 12 x Outer diameter No. of bending cycles (C-track) 2 Mio. Traversing distance (C-track) 5 m	Max. operating temperature (fixed)	80 °C
Flame resistance UL 1581 § 1100 FT2 IEC 60332-2-2 UL 1581 § 1090 chemical resistance Good, application-related testing Gasoline resistance Glood, application-related testing DIN EN 60811-404 Good, application-related testing Bending radius (fixed) 5 x Outer diameter Bending radius (dynamic) 12 x Outer diameter No. of bending cycles (C-track) 2 Mio. Traversing distance (C-track) 5 m	Operating temperature min. (dynamic)	-30 °C
chemical resistance Good, application-related testing Gasoline resistance Good, application-related testing Oil resistance DIN EN 60811-404 Good, application-related testing Bending radius (fixed) 5 x Outer diameter Bending radius (dynamic) 12 x Outer diameter No. of bending cycles (C-track) 2 Mio. Traversing distance (C-track) 5 m	Operating temperature max. (dynamic)	70 °C
Gasoline resistance Good, application-related testing Oil resistance DIN EN 60811-404 Good, application-related testing Bending radius (fixed) 5 x Outer diameter Bending radius (dynamic) 12 x Outer diameter No. of bending cycles (C-track) 2 Mio. Traversing distance (C-track) 5 m	Flame resistance	UL 1581 § 1100 FT2 IEC 60332-2-2 UL 1581 § 1090
Oil resistance DIN EN 60811-404 Good, application-related testing Bending radius (fixed) 5 x Outer diameter Bending radius (dynamic) 12 x Outer diameter No. of bending cycles (C-track) 2 Mio. Traversing distance (C-track) 5 m	chemical resistance	Good, application-related testing
Bending radius (fixed) 5 x Outer diameter Bending radius (dynamic) 12 x Outer diameter No. of bending cycles (C-track) 2 Mio. Traversing distance (C-track) 5 m	Gasoline resistance	Good, application-related testing
Bending radius (dynamic) 12 x Outer diameter No. of bending cycles (C-track) 2 Mio. Traversing distance (C-track) 5 m	Oil resistance	DIN EN 60811-404 Good, application-related testing
No. of bending cycles (C-track) 2 Mio. Traversing distance (C-track) 5 m	Bending radius (fixed)	5 x Outer diameter
Traversing distance (C-track) 5 m	Bending radius (dynamic)	12 x Outer diameter
	No. of bending cycles (C-track)	2 Mio.
Travel speed (C-track) 3,3 m/s	Traversing distance (C-track)	5 m
	Travel speed (C-track)	3,3 m/s