

M12 male 0° / M12 female 0° B-cod. shielded

PUR AWG24+22 shielded bu UL/CSA+drag ch. 7m

Male straight – female straight M12 – M12, 4-pole B-coded shielded

with cable sleeves

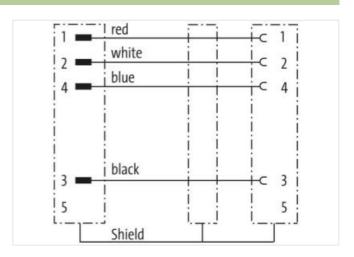
Plastic housings with good resistance against chemicals and oils.

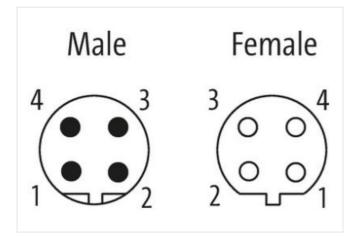
The resistance to aggressive media should be individually tested for your application. Further details on request. Further cable lengths on request.

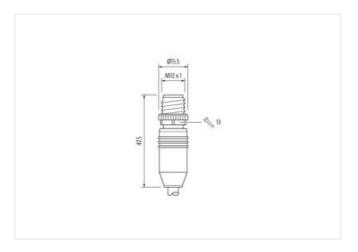
Link to Product

Illustration



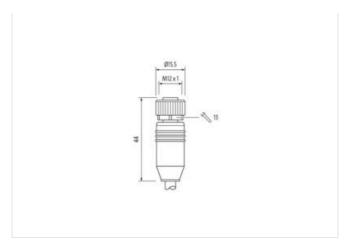








stay connected



Product may differ from Image





Cable length	7 m
Side 1	
Tightening torque	0,6 Nm
Mounting method	inserted, screwed
Family construction form	M12
Thread	M12 x 1
Coding	В
Material	PUR
No. of poles	4
Width across flats	SW13
Side 2	
Tightening torque	0,6 Nm
Mounting method	inserted, screwed
Family construction form	M12
Thread	M12 x 1
Coding	В
Material	PUR
No. of poles	4
Commercial data	
ECLASS-6.0	27061801
ECLASS-6.1	27060307
ECLASS-7.0	27060307
ECLASS-8.0	27060307
ECLASS-9.0	27060307
ECLASS-10.1	27060307
ECLASS-11.1	27060307
ECLASS-12.0	27060307
ETIM-5.0	EC001855
customs tariff number	85444290
GTIN	4048879756013
Packaging unit	1
Electrical data Supply	



stay connected

Operating voltage AC max.	60 V
Operating voltage DC max.	60 V
Operating voltage AC (UL-listed)	30 V
Operating voltage DC (UL-listed)	30 V
Current operating per contact max.	4 A
Diagnostics	
Status indication LED	no
Device protection Electrical	
Degree of protection (EN IEC 60529)	IP67
Additional condition protection degree	inserted, screwed
Pollution Degree	3
Rated surge voltage	1,5 kV
Material group (IEC 60664-1)	
Mechanical data	
	th.ca
Contour for corrugated hose	without
Mechanical data Material data	
Coating locking	Nickeled
Locking material	Zinc die-casting
Mechanical data Mounting data	
Mounting method	inserted, screwed, Shaking protection
Environmental characteristics Climatic	
Operating temperature min.	-25 °C
Operating temperature max.	85 °C
Additional condition temperature range	depending on cable quality
Important installation notes	
Note on strain relief	Protect the connectors by suitable measures from mechanical loads, e.g. by the usage of cable ties.
Note on bending radius	Attention: Observe the permissible bending radii when laying cables, as the IP protection class can be
140to on bending faulus	endangered by excessive bending forces.
Conformity	endangered by excessive bending forces.
	endangered by excessive bending forces. DIN EN 61076-2-101 (M12)
Conformity Product standard	
Conformity Product standard Installation Cable	DIN EN 61076-2-101 (M12)
Conformity Product standard Installation Cable wire arrangement	DIN EN 61076-2-101 (M12) (white, blue), (black, red)
Conformity Product standard Installation Cable	DIN EN 61076-2-101 (M12) (white, blue), (black, red) 834
Conformity Product standard Installation Cable wire arrangement Cable identification Jacket Color	DIN EN 61076-2-101 (M12) (white, blue), (black, red)
Conformity Product standard Installation Cable wire arrangement Cable identification	DIN EN 61076-2-101 (M12) (white, blue), (black, red) 834 blue
Conformity Product standard Installation Cable wire arrangement Cable identification Jacket Color Type of Certificate	DIN EN 61076-2-101 (M12) (white, blue), (black, red) 834 blue cURus
Conformity Product standard Installation Cable wire arrangement Cable identification Jacket Color Type of Certificate Amount stranding	DIN EN 61076-2-101 (M12) (white, blue), (black, red) 834 blue cURus 1
Conformity Product standard Installation Cable wire arrangement Cable identification Jacket Color Type of Certificate Amount stranding Stranding	DIN EN 61076-2-101 (M12) (white, blue), (black, red) 834 blue cURus 1 2 wires twisted
Conformity Product standard Installation Cable wire arrangement Cable identification Jacket Color Type of Certificate Amount stranding Stranding Amount stranding (type 2)	DIN EN 61076-2-101 (M12) (white, blue), (black, red) 834 blue cURus 1 2 wires twisted 1
Conformity Product standard Installation Cable wire arrangement Cable identification Jacket Color Type of Certificate Amount stranding Stranding Amount stranding (type 2) Stranding (type 2)	DIN EN 61076-2-101 (M12) (white, blue), (black, red) 834 blue cURus 1 2 wires twisted 1 2 Stranded joints twisted
Conformity Product standard Installation Cable wire arrangement Cable identification Jacket Color Type of Certificate Amount stranding Stranding Amount stranding (type 2) Stranding (type 2) Cable shielding (type)	DIN EN 61076-2-101 (M12) (white, blue), (black, red) 834 blue cURus 1 2 wires twisted 1 2 Stranded joints twisted copper braid, tinned
Conformity Product standard Installation Cable wire arrangement Cable identification Jacket Color Type of Certificate Amount stranding Stranding Amount stranding (type 2) Stranding (type 2) Cable shielding (type) Cable shielding (coverage) Banding Drain wire (cross-section)	DIN EN 61076-2-101 (M12) (white, blue), (black, red) 834 blue cURus 1 2 wires twisted 1 2 Stranded joints twisted copper braid, tinned 65 % Foil 22 AWG
Conformity Product standard Installation Cable wire arrangement Cable identification Jacket Color Type of Certificate Amount stranding Stranding Amount stranding (type 2) Stranding (type 2) Cable shielding (type) Cable shielding (coverage) Banding Drain wire (cross-section) wire arrangement	DIN EN 61076-2-101 (M12) (white, blue), (black, red) 834 blue cURus 1 2 wires twisted 1 2 Stranded joints twisted copper braid, tinned 65 % Foil 22 AWG (white, blue), (black, red)
Conformity Product standard Installation Cable wire arrangement Cable identification Jacket Color Type of Certificate Amount stranding Stranding Amount stranding (type 2) Stranding (type 2) Cable shielding (type) Cable shielding (coverage) Banding Drain wire (cross-section) wire arrangement Cable weigth	DIN EN 61076-2-101 (M12) (white, blue), (black, red) 834 blue cURus 1 2 wires twisted 1 2 Stranded joints twisted copper braid, tinned 65 % Foil 22 AWG (white, blue), (black, red) 63,12 g/m
Conformity Product standard Installation Cable wire arrangement Cable identification Jacket Color Type of Certificate Amount stranding Stranding Amount stranding (type 2) Stranding (type 2) Cable shielding (type) Cable shielding (coverage) Banding Drain wire (cross-section) wire arrangement Cable weigth Material jacket	DIN EN 61076-2-101 (M12) (white, blue), (black, red) 834 blue cURus 1 2 wires twisted 1 2 Stranded joints twisted copper braid, tinned 65 % Foil 22 AWG (white, blue), (black, red) 63,12 g/m PUR
Conformity Product standard Installation Cable wire arrangement Cable identification Jacket Color Type of Certificate Amount stranding Stranding Amount stranding (type 2) Cable shielding (type) Cable shielding (coverage) Banding Drain wire (cross-section) wire arrangement Cable weigth Material jacket Shore hardness jacket	DIN EN 61076-2-101 (M12) (white, blue), (black, red) 834 blue cURus 1 2 wires twisted 1 2 Stranded joints twisted copper braid, tinned 65 % Foil 22 AWG (white, blue), (black, red) 63,12 g/m PUR 90 ± 5 Shore A
Conformity Product standard Installation Cable wire arrangement Cable identification Jacket Color Type of Certificate Amount stranding Stranding Amount stranding (type 2) Stranding (type 2) Cable shielding (type) Cable shielding (coverage) Banding Drain wire (cross-section) wire arrangement Cable weigth Material jacket Shore hardness jacket Freedom from ingredients (jacket)	DIN EN 61076-2-101 (M12) (white, blue), (black, red) 834 blue cURus 1 2 wires twisted 1 2 Stranded joints twisted copper braid, tinned 65 % Foil 22 AWG (white, blue), (black, red) 63,12 g/m PUR 90 ± 5 Shore A lead-free, cadmium-free, CFC-free, halogen-free, silicone-free
Conformity Product standard Installation Cable wire arrangement Cable identification Jacket Color Type of Certificate Amount stranding Stranding Amount stranding (type 2) Stranding (type 2) Cable shielding (type) Cable shielding (coverage) Banding Drain wire (cross-section) wire arrangement Cable weigth Material jacket Shore hardness jacket Freedom from ingredients (jacket) Outer-diameter (jacket)	DIN EN 61076-2-101 (M12) (white, blue), (black, red) 834 blue cURus 1 2 wires twisted 1 2 Stranded joints twisted copper braid, tinned 65 % Foil 22 AWG (white, blue), (black, red) 63,12 g/m PUR 90 ± 5 Shore A lead-free, cadmium-free, CFC-free, halogen-free, silicone-free 6,9 mm
Conformity Product standard Installation Cable wire arrangement Cable identification Jacket Color Type of Certificate Amount stranding Stranding Amount stranding (type 2) Stranding (type 2) Cable shielding (type) Cable shielding (coverage) Banding Drain wire (cross-section) wire arrangement Cable weigth Material jacket Shore hardness jacket Freedom from ingredients (jacket)	DIN EN 61076-2-101 (M12) (white, blue), (black, red) 834 blue cURus 1 2 wires twisted 1 2 Stranded joints twisted copper braid, tinned 65 % Foil 22 AWG (white, blue), (black, red) 63,12 g/m PUR 90 ± 5 Shore A lead-free, cadmium-free, CFC-free, halogen-free, silicone-free



stay connected

Assessed	
Amount wires	2
Outer diameter insulation	2,1 mm
Outer diameter tolerance core insulation	±5%
Shore hardness wire insulation	64 ± 5 Shore D
Ingredient freeness wire insulation	lead-free, CFC-free, halogen-free
Amount strands (wire)	19
Diameter of single wires	24 AWG
Conductor crosssection (wire)	24 AWG
Drain wire (cross-section)	22 AWG
Material conductor wire	copper stranded wire, tinned
Electrical function wire	Data
Material wire insulation (Data)	PE
Outer diameter wire insulation (Data)	1,5 mm
Tolerance outer diameter wire insulation (data)	± 53 %
Ingredient freeness wire insulation (Data)	lead-free, CFC-free, halogen-free
Amount wires (Data)	2
Amount strands wire (Data)	19
Diameter of single wires (Data)	22 AWG
Conductor crosssection wire (Data)	22 AWG
Material conductor wire (Data)	copper stranded wire, tinned
Electrical function wire (data)	Power
Nominal voltage AC max.	300 V
Current load capacity (standard)	to DIN VDE 0298-4
Current load capacity min. wire	4,5 A
Current load capacity min. Wire (Data)	6 A
Electrical function wire	Data
Electrical function wire (data)	Power
Characteristic impedance	120 Ω ± 10 % @ 1 MHz
Electrical resistance line constant wire	78 Ω/km
Electrical resistance coating wire (Data)	54 Ω/km
AC withstand voltage (wire - wire)	2 kV @ 60 s
Electric capacitance	40000 pF/km
AC withstand voltage (wire - shield)	2 kV @ 60 s
Min. operating temperature (static)	-40 °C
Max. operating temperature (fixed)	0° 08
Operating temperature min. (dynamic)	-30 °C
Operating temperature max. (dynamic)	70 °C
Flame resistance	UL 1581 § 1100 FT2 UL 1581 § 1090 IEC 60332-2-2
chemical resistance	Good, application-related testing
Gasoline resistance	Good, application-related testing
Oil resistance	Good, application-related testing DIN EN 60811-404
Bending radius (installation)	x Outer diameter
Bending radius (fixed)	6 x Outer diameter
Bending radius (dynamic)	10 x Outer diameter
No. of bending cycles (C-track)	1 Mio.
Traversing distance (C-track)	5 m
Travel speed (C-track)	3 m/s
No. of torsion cycles	2 Mio.
Torsion stress	± 30 °/m
Torsion speed	35 cycles/min