

## M12 male 0° / M12 female 0° A-cod.

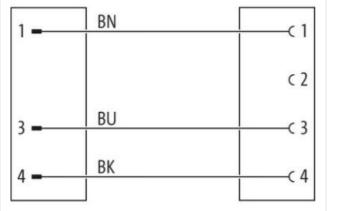
PVC 3x0.34 bk UL/CSA 0.8m

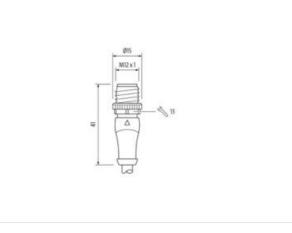
Male straight – female straight M12 – M12, 3-pole Art-No. 7005 - M12 Lite - (plastic hexagonal screw) on request Plastic housings with good resistance against chemicals and oils. The resistance to aggressive media should be individually tested for your application. Further details on request. Further cable lengths on request.

## Link to Product

Illustration

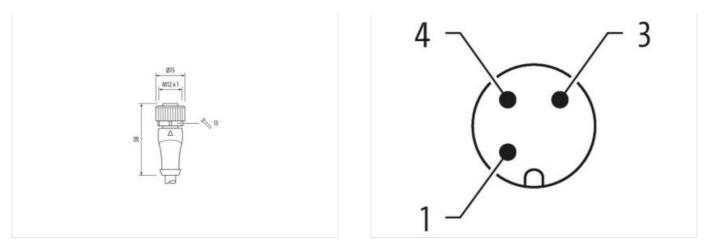






The information in this Product-PDF has been compiled with the utmost care. Liability for the correctness completeness and topicality of the information is restricted to gross negligence. Version: 2024-06-02 Murrelektronik B.V. | Takkebijsters 3 | 4817 BL Breda | Fon 085-22 20 282 | Fax 085-22 20 283 | shop@murrelektronik.nl | shop.murrelektronik.nl





Product may differ from Image



Cable length	0,8 m
Side 1	
Tightening torque	0,6 Nm
Mounting method	inserted, screwed
Family construction form	M12
Thread	M12 x 1
suitable for corrugated tube (internal Ø)	10 mm
Coding	A
Material	PUR
No. of poles	3
Width across flats	SW13
Degree of protection (EN IEC 60529)	IP65, IP66K, IP67
Side 2	
Tightening torque	0,6 Nm
Mounting method	inserted, screwed
Family construction form	M12
Thread	M12 x 1
suitable for corrugated tube (internal $\emptyset$ )	10 mm
Coding	A
Material	PUR
No. of poles	3
Width across flats	SW13
Commercial data	
ECLASS-6.0	27279218
ECLASS-7.0	27279218
ECLASS-8.0	27279218
ECLASS-9.0	27060311
ECLASS-10.1	27060311
ECLASS-11.1	27060311
ECLASS-12.0	27060311
ETIM-5.0	EC001855
customs tariff number	85444290

The information in this Product-PDF has been compiled with the utmost care. Liability for the correctness completeness and topicality of the information is restricted to gross negligence. Version: 2024-06-02

Murrelektronik B.V. | Takkebijsters 3 | 4817 BL Breda | Fon 085-22 20 282 | Fax 085-22 20 283 | shop@murrelektronik.nl | shop.murrelektronik.nl



GTIN	4048879796118
Packaging unit	1
Electrical data   Supply	
Operating voltage AC max.	250 V
Operating voltage DC max.	250 V
Operating voltage AC (UL-listed)	30 V
Operating voltage DC (UL-listed)	30 V
	4 A
Current operating per contact max.	4 A
Installation   Connection	
Mounting set	M12 x 1
Device protection   Electrical	
Additional condition protection degree	inserted, screwed
Pollution Degree	3
Rated surge voltage	2,5 kV
Material group (IEC 60664-1)	1
Mechanical data   Material data	
Coating locking	Nickeled
Coating of fitting	nickel plated
Locking material	Zinc die-casting
Material screw connection	Zinc die-casting
Mechanical data   Mounting data	
Mounting method	inserted, screwed, Shaking protection
Environmental characteristics   Climatic	
Operating temperature min.	-25 °C
Operating temperature max.	85 °C
Additional condition temperature range	depending on cable quality
Important installation notes	
Note on strain relief	Protect the connectors by suitable measures from mechanical loads, e.g. by the usage of cable ties.
Note on bending radius	Attention: Observe the permissible bending radii when laying cables, as the IP protection class can be endangered by excessive bending forces.
Conformity	
Product standard	DIN EN 61076-2-101 (M12)
Installation   Cable	
wire arrangement	brown, black, blue
Cable identification	613
Cable Type	1
Jacket Color	black
Type of Certificate	cURus
Amount stranding	
Stranding	3 wires twisted
wire arrangement	brown, black, blue
Cable weigth	34,1 g/m PVC
Material jacket	85 ± 5 Shore A
Shore hardness jacket	
Freedom from ingredients (jacket)	lead-free, cadmium-free, CFC-free, silicone-free
Outer-diameter (jacket)	4,6 mm
Tolerance outer diameter (sheath) Material wire insulation	± 5 % PVC
Amount wires	3
Outer diameter insulation	3 1,25 mm
Outer diameter insulation Outer diameter tolerance core insulation	±5%
mation in this Product.PDE has been compiled with the	

The information in this Product-PDF has been compiled with the utmost care. Liability for the correctness completeness and topicality of the information is restricted to gross negligence. Version: 2024-06-02

Murrelektronik B.V. | Takkebijsters 3 | 4817 BL Breda | Fon 085-22 20 282 | Fax 085-22 20 283 | shop@murrelektronik.nl | shop.murrelektronik.nl



Shore hardness wire insulation	45 ± 5 Shore D
Material properties wire insulation	good machinability
Ingredient freeness wire insulation	lead-free, cadmium-free, CFC-free, silicone-free
Amount strands (wire)	19
Diameter of single wires	0,15 mm
Conductor crosssection (wire)	0,34 mm <sup>2</sup>
Material conductor wire	Stranded copper wire, bare
Conductor type (wire)	Strand class 5
Nominal voltage AC max.	300 V
Current load capacity (standard)	to DIN VDE 0298-4
Current load capacity min. wire	6 A
Electrical resistance line constant wire	57 Ω/km @ 20 °C
AC withstand voltage (wire - wire)	2 kV @ 60 s
Power frequency withstand voltage (wire - jacket)	2 kV @ 60 s
	2 kV @ 60 s -30 °C
jacket)	-
jacket) Min. operating temperature (static)	-30 °C
jacket) Min. operating temperature (static) Max. operating temperature (fixed)	-30 °C 80 °C
jacket) Min. operating temperature (static) Max. operating temperature (fixed) Operating temperature min. (dynamic)	-30 °C 80 °C -5 °C
jacket) Min. operating temperature (static) Max. operating temperature (fixed) Operating temperature min. (dynamic) Operating temperature max. (dynamic)	-30 °C 80 °C -5 °C 80 °C
jacket) Min. operating temperature (static) Max. operating temperature (fixed) Operating temperature min. (dynamic) Operating temperature max. (dynamic) UV resistance	-30 °C 80 °C -5 °C 80 °C DIN EN ISO 4892-2 A
jacket) Min. operating temperature (static) Max. operating temperature (fixed) Operating temperature min. (dynamic) Operating temperature max. (dynamic) UV resistance Flame resistance	-30 °C -30 °C -5 °C -5 °C 80 °C DIN EN ISO 4892-2 A IEC 60332-2-2   UL 1581 § 1100 FT2   UL 1581 § 1090
jacket) Min. operating temperature (static) Max. operating temperature (fixed) Operating temperature min. (dynamic) Operating temperature max. (dynamic) UV resistance Flame resistance chemical resistance	-30 °C -30 °C -5 °C 80 °C DIN EN ISO 4892-2 A IEC 60332-2-2   UL 1581 § 1100 FT2   UL 1581 § 1090 Good, application-related testing
jacket) Min. operating temperature (static) Max. operating temperature (fixed) Operating temperature min. (dynamic) Operating temperature max. (dynamic) UV resistance Flame resistance Chemical resistance Gasoline resistance	-30 °C -30 °C -5 °C 80 °C DIN EN ISO 4892-2 A IEC 60332-2-2   UL 1581 § 1100 FT2   UL 1581 § 1090 Good, application-related testing Good, application-related testing

The information in this Product-PDF has been compiled with the utmost care. Liability for the correctness completeness and topicality of the information is restricted to gross negligence. Version: 2024-06-02

Murrelektronik B.V. | Takkebijsters 3 | 4817 BL Breda | Fon 085-22 20 282 | Fax 085-22 20 283 | shop@murrelektronik.nl | shop.murrelektronik.nl